
Greetings and thanks for helping us with our own vintage American motorcycle restoration projects. We hope this manual will assist you with yours.

Our personal recommendation is to take this CD to your local office supply store and have a paper copy printed out for use on your work bench. Then save a format copy on your computer & store the original CD in a safe place. I have found that this is also a nice way to carry your manuals on road trips. just so they wont be needed (kind of like taking an umbrella so it wont rain). You can even put them on a USB jump-drive.

Keep the shiny side up and the rubber side down !

RW&B Sunnymead Cycles So. Calif., USA





ISSUED: FEBRUARY, 1980

No. 99455-80

GENERAL INFORMATION

This Parts Catalog has been prepared for your convenience when ordering parts for SUPER GLIDE Models FX, FXS, FXEF, FXS-80 and FXEF-80. Wherever possible, parts are shown in assembly breakdown sequence. Index numbers shown in the illustrations correspond to index numbers in parts lists. Consult the illustrations when ordering parts so you are sure to get what you want. In most cases, only the latest parts are shown in the illustrations, however, parts lists cover some parts used as early as 1971.

Number in parenthesis following description of part is the quantity needed for complete assembly shown in illustration. If there is no number in parenthesis, only one is used.

Prices of parts and accessories listed in this catalog are published separately in the latest RETAIL PRICE LIST.

The following instructions should be followed carefully when ordering parts:

 Specify the correct part number for each item. Check the "Used On" column of the parts list which shows the model on which the part fits. Whenever in doubt, refer to the Vehicle Identification Number (V.I.N.) stamped on the engine crankcase.

The Vehicle Identification Number (V.I.N.) is located on the engine right crankcase and is the same as the frame number located on the right side of the steering head.

SUPER GLIDE (Model)	FIRST TWO DIGITS (Model)	NEXT FIVE DIGITS (Sequential Number)	SECOND LAST DIGIT (Manufacturer)	LAST DIGIT (Model Season
FX-1200	2C			
FXE-1200	9D	10000 and up		7-1977
FXEF-1200	5E	1	H-1970 thru 1979	8-1978
FXEF-80	6E	Jan. 1, 1978 to 1979	J-1980 & later	9-1979
FXS-1200	2F	ONLY		0-1980
FXE-80	6G	60,000 and up		
FXS-80	7G			

The V.I.N. (vehicle identification number) for SUPER GLIDE MODELS are as follows:

1977 FXS-1200 (2F 12456 H7) 1978 FXE-1200 (9D 12457 H8) 1979 FXEF-80 (6E 12458 H9) 1980 FXS-80 (7G 12459 J0)

- An asterisk (*) in the "Used On" column indicates part is used for 1980 models (the latest model year covered by this catalog.)
- Part Numbers are to be used when ordering by TELEGRAM or CABLE.
- When ordering parts use our standard Parts & Accessories order form, Part No. 99511-76, for all parts except engines and crankcases. Order form, Part No. 99514-76, must be used for engines and crankcases. The use of these forms will enable us to fill and ship your order more promptly. These forms are furnished free of charge upon request.
- Do not order motorcycles or advertising matter on Parts Order Forms. Write nothing on the order form except the order itself, as any other correspondence will not be answered until the order is shipped and billed.
- · Freight, Express and Parcel Post orders should be on separate order forms.
- For your own records, number and date all orders, also keep a carbon copy for reference in case of misunderstanding.

COPYRIGHT 1980 BY HARLEY-DAVIDSON MOTOR CO., INC., ALL RIGHTS RESERVED Subsidiary of AMF Incorporated Printed in U.S.A.

ALPHABETICAL INDEX

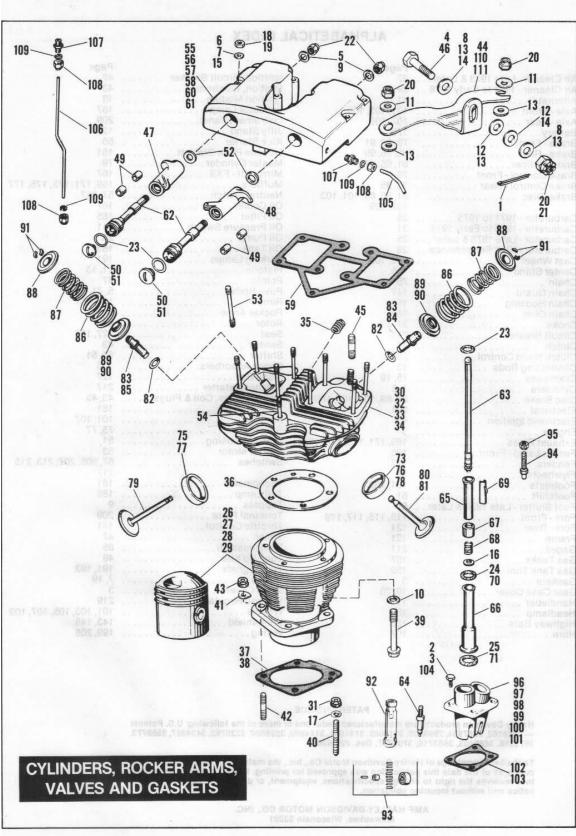
	Page		Page
Air Cleaner - Late 1978 & Later	37	Ignition Circuit Breaker	
Air Cleaner - 1971 to Early 1978	39	Ignition, Electronic	43
Alternator	41	Ignition Module	
Axle - Front	101, 103, 105	Indicator Lamps	
Axle - Rear	107, 109	Instrument Panel	
	179	Jiffy Stand	
Battery			
Brake - Front		Kick Starter	
Brake - Rear		License Plate Bracket	
Brake Caliper		Master Cylinder	
Brake Control - Front		Mirror Kit - FXS	
Brake Control - Rear		Mufflers	
Brake, Disc		Neutral Switch	
	107, 109	Oil Cooler	
Carburetor - 1971 to 1975	35		165
Carburetor - 1976 to Early 1978	31	Oil Pressure Switch	
Carburetor - Late 1978 & Later	25	Oil Pump	23
Carburetor - High Performance	29	Oil Tank	163
Cast Wheel	103, 109	Parking Lamps	191
Center Stand	125	Pistons	11, 13
Chain	75	Points	47
Chain Guard	147	Push Rods	5,71
Chain Housing	153	Rims	101, 107
Chain Oiler	163	Rocker Arms	5
Choke	37.39	Rotor	43
Circuit Breaker		Seat	
Clutch	71	Sensor	43
Clutch Hand Control	23	Shifter	57,61
Connecting Rods	13	Shock Absorbers	135
Crankcase	15, 19	Sissy Bar	127
Cylinders	3,5	Solenoid, starter	2.6 777 6.6
Disc Brake		Spark Cables, Coil & Plugs	
Electrical		Speedometer	181
Electronic Ignition	43	Spokes	122 (2) (3) 202
			101, 107
Engine	the second	Sprockets Starter Housing	51
Exhaust Pipes	169, 171, 173, 175, 177	Starter Motor	
Fender Lamp - Front	195		53
Fenders	147	Switches	57, 205, 207, 213, 215
Flywheels	13	Tashamatar	217
Footrests	131, 133	Tachometer	181
Footshift	61	Tail Lamp	189
Foot Shifter - Late 1979 & Later	57	Tappets	9
Fork - Front	113, 115, 117, 119	Terminal Plate	209
Fork - Rear	121	Throttle Control	141
Frame	121	Timer	47
Gages	211	Transmission	65
Gas Tanks	157	Tune Up Kits	49
Gas Tank Trim	159	Turn Signals	191, 193
Gaskets	5	Valves	7, 19
Gear Case Cover	19,23	Valve Covers	3
Handlebar	137	Voltage Regulator	219
Headlamp	185	Wheels	101, 103, 105, 107, 109
Highway Bars	123	Windshield	143, 145
Horn	197	Wiring	199, 205

PATENT NOTICE

Harley-Davidson products are manufactured under one or more of the following: U.S. Patents – 2986162, 2987934, 2998809, 3116089, 3144631, 3144860, 3226994, 3229792, 3434887, 3559773, 3673359, 3680403, 3683716, 3709317, Des. 225 626.

To the best knowledge of Harley-Davidson Motor Co., Inc., the material contained herein is accurate as of the date this publication was approved for printing. Harley-Davidson Motor Co., Inc., reserves the right to change specifications, equipment, or designs at any time without notice and without incurring obligation.

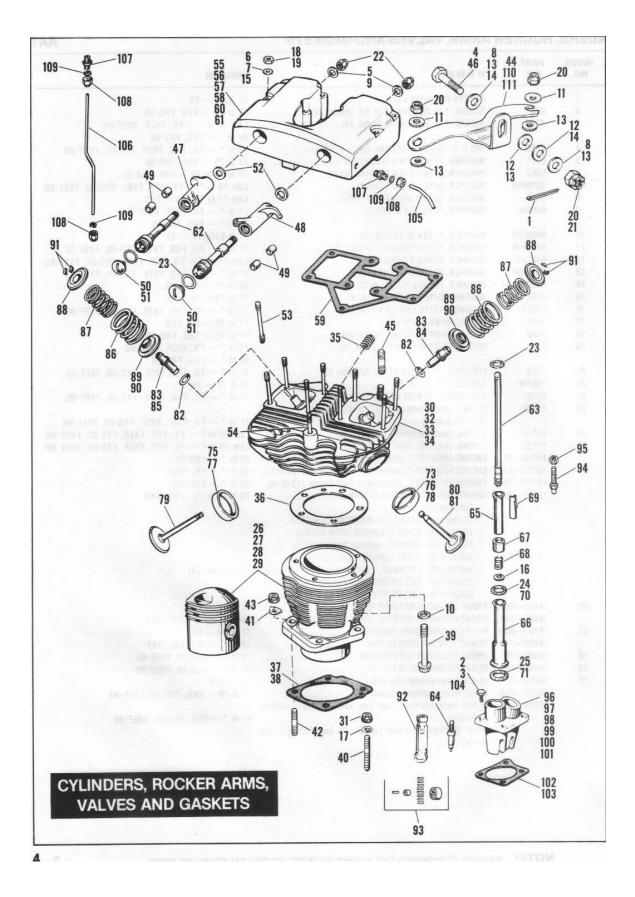
> AMF HARLEY-DAVIDSON MOTOR CO., INC. Milwaukee, Wisconsin 53201



CYLINDERS, ROCKER ARMS, VALVES AND GASKETS

RETAIL PRICE	INDEX NO.	PART NO.	NAME	USED ON
	1	534	COTTER PIN, 3/32 x 7/8	71 & 72 — FX
	2	906	SCREW, 1/4-20 x 7/8 12 pt. hd. (black) (4)	77 to 79 - FXS, FXS-80
6 I.	3	3770	SCREW, 1/4-20 x 7/8 12 pt. hd. (4)	Late 76 to * - FX, FXEF, FXEF-80;
				80 to * - FXS, FXS-80
	4	4726	BOLT, 7/16-20 x 1-1/2 hex. hd	73 to * - FX, FXS, FXEF, FXS-80, FXEF-80
	5	6001	WASHER, 7/16 x 3/4 x 1/32 (black) (2)	77 to 79 - FXS. FXS-80
	6	6002	WASHER, 5/16 x 5/8 x 1/16 (black) (9)	77 to Early 79 - FXS, FXS-80
	7	6316HW	WASHER, 5/16 x 5/8 x 1/16 (9)	Late 79 to * - FX FXS FXFF FXS-80 FXFF-80
	8	6416	WASHER, 3/8 x 1 x 5/64 (2 - FXS)	Late 71 to 78 - FY FYS
	9	6466W	WASHER, 7/16 3/4 x .025 (2)	
		010011	WAGHEN, 77 10 074 x 1020 (2)	80 to * - FXS, FXS-80
	10	6469HW	WASHER, 7/16 x 3/4 x 1/8 (5)	
			WASHER, 7/10 x 5/4 x 1/0 (3)	71 to Early 77 - FX
	11	6495HW	WASHER, 7/16 x 15/16 x 1/8 (2)	/1 to * - FX, FXS, FXEF, FXS-80, FXEF-80
	12	6497HW	WASHER, 7/16 x 1-1/8 x 1/16	Late 71 to * - FX, FXS, FXEF, FXS-80, FXEF-80
	13	6516HW	WASHER, 7/16 x 1-1/8 x 1/8 (2)	
	14	6522HB	WASHER, 29/64 x 1-1/8 x 5/32 (2)	
	15	6702	WASHER, 5/16 x 11/16 x 1/16 (4)	
	16	6762B	WASHER, 11/16 x 59/64 x 1/32 (2)	71 to * - FX, FXS, FXEF, FXS-80, FXEF-80
	17	7039	LOCKWASHER, 7/16 (4)	71 to 78 - FX, FXS
	18	7509	NUT; 5/16-24 x 1/2 hex. (black) (9)	77 to 79 - FXS, FXS-80
	19	7753	NUT, 5/16-24 x 17/64 x 1/2 hex. (9)	71 to * - FX, FXEF, FXFF-80
				80 to * - FXS, FXS-80
	20	7825	LOCKNUT, 7/16-20 x 7/16 x 5/8 hex. (2)	71 to * - FY FYS FYEE FYS. 80 FYEE 80
	21	7867W	CASTLE NUT, 7/16-20	
	22	7872	ACORN NUT, 3/8-20 x 1/2 x 5/8 hex. (2)	71 to * EV EVE EVEE EVE OD EVEE OD
	23	11101	0-RING, rocker arm shaft (2); push rod cover - upper (2)	71 10 - FX, FXS, FXEF, FXS-80, FXEF-80
	20	11101		
	0.4	11100	(Late 79 & later)	/1 to ~ - FX, FXS , FXEF, FXS-80, FXEF-80
	24	11132	O-RING, push rod cover — middle (2)	Late 79 to * - FX, FXS, FXEF, FXS-80, FXEF-80
	25	11133	O-RING, push rod cover — lower (2)	Late 79 to * - FX, FXS, FXEF, FXS-80, FXEF-80
		16086-80	ENGINE ASSEMBLY, complete — High Comp. (1340 cc) .	
		16093-80	ENGINE ASSEMBLY, complete — High Comp. (1200 cc) .	80 to * - FX, FXEF
		16096-80	ENGINE ASSEMBLY, complete — High Comp. (1340 cc) .	
		16175-78	CONVERSION KIT, 1200 cc to 1340 cc	73 to Early 78 - FX, FXS
			Consists of:	
			16494-78 FRONT CYLINDER WITH PISTON	
			16495-78 REAR CYLINDER WITH PISTON	
			16836-78 SPACER, cylinder base stud (4)	
			16837-78 STUD, cylinder base (4)	
			16838-78 LOCKNUT, cylinder base, 7/16-20 x 3/8	x 0/16 how (1)
			17029-66 SET OF ENGINE GASKETS	x 9/10 liex. (4)
	00	10405 000	23906-78 SET OF FLYWHEELS AND SHAFTS	
	26		FRONT CYLINDER WITH PISTON	
			FRONT CYLINDER WITH PISTON	
	27	16492-66B	REAR CYLINDER WITH PISTON	71 to 73 — FX
			REAR CYLINDER WITH PISTON	
	28	16494-78	FRONT CYLINDER WITH PISTON	79 to * - FXS-80, FXEF-80
	29	16495-78	REAR CYLINDER WITH PISTON	79 to * - FXS-80, FXEF-80
	30	16550-77	HEAD, front cylinder (painted)	77 — FXS
		16550-78B	HEAD, front cylinder (painted)	78 & 79 - FXS, FXS-80, FXEF-80
		17101-80	HEAD, front cylinder (cast iron valve guides) (painted)	
			(w/studs)	80 to * - FXS, FXS-80, FXEF-80
			NOTE: Must be used with 18222-79, collar for pre-1980	
			models	
			investo -	

NOTE: Asterisk (*) indicates part is used for latest model year shown on cover. 3

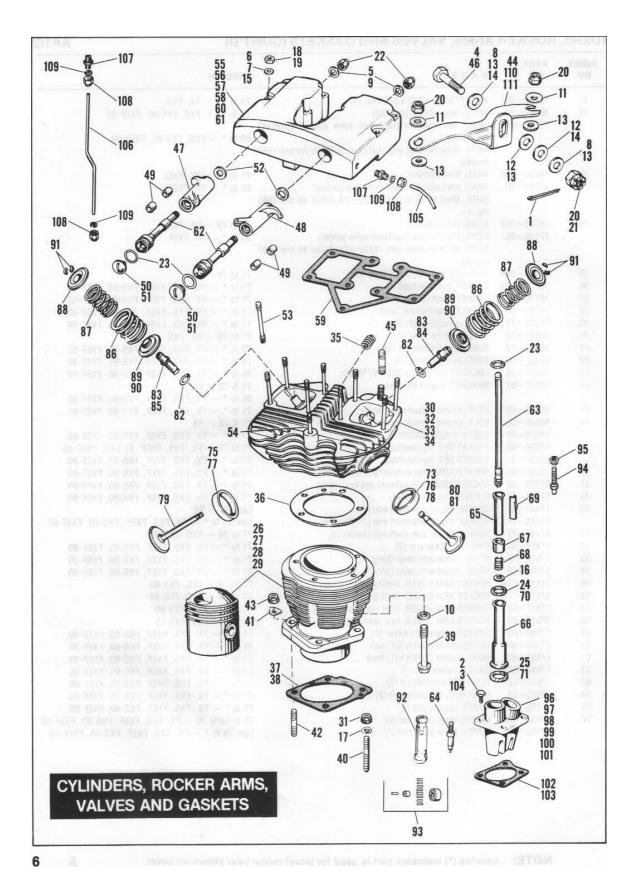


CYLINDERS, ROCKER ARMS, VALVES AND GASKETS (CONT'D)

NO.	NO.	NAME	USED ON
31	16602-30	NUT, 7/16-20 x 1/2 x 5/8 hex. (4)	71 to 77 - FX, FXS
32	16697-79 17100-80	HEAD, rear cylinder (painted) HEAD, rear cylinder (cast iron valve guides) (painted)	
		(w/studs)	
		NOTE: Must be used with 18222-79, Collar for pre-1980 models	
33	16700-660	HEAD, front cylinder	
	17111—80	HEAD, front cylinder (cast iron valve guides) NOTE: Must be used with 18222–79, Collar for pre-1980 models.	80 to * - FX, FXEF
34	16702-66B	HEAD, rear cylinder	71 to 79 - FY FYEE
10-	17110-80	HEAD, rear cylinder (cast iron valve guides) NOTE: Must be used with 18222-79, Collar for pre-1980 models.	
35	16725-66A	HELI COIL INSERT, spark plug hole	71 to 74 - FX
36	16770-66A	GASKET, cylinder head	71 to * - FX, FXS, FXEF, FXS-80, FXEF-80
37	16776-63	GASKET, front cylinder base	71 to * - FX, FXS, FXEF, FXS-80, FXEF-80
38	16777-63	GASKET, rear cylinder base	71 to * - FX, FXS, FXEF, FXS-80, FXEF-80
39	16814-77	BOLT, cylinder head (5)	71 to * - FX, FXS, FXEF, FXS-80, FXEF-80
40	16831-30	STUD, cylinder base (4)	
41	16836-78	SPACER, cylinder base stud	
42	16837-78	STUD, cylinder base (4)	79 to * - FX, FXS, FXEF, FXS-80, FXEF-80
43	16838-78	LOCKNUT, 7/16-20 x 3/8 x 9/16 hex	78 to * - FX, FXS, FXEF, FXS-80, FXEF-80
44	16852—67	BRACKET, engine mounting	
45	16864-48	STUD, cylinder head motor brace	71 to * _ EV EVE EVE EVE 00 EVEF 00
46	16865-52	BOLT, engine bracket (center)	
10	17029-66	SET OF ENGINE GASKETS	
	17034-48	GASKET SET, top overhaul	71 to 70 - FY EYS EYEE EYS 00 EYEE 00
	17034-80	GASKET SET, top overhaul.	80 to * - FY FYS FYEE FYS 80 FYEE 80
47	17360-66	ROCKER ARM, rear exhaust and front intake	71 to * _ EV EVE EVE EVE 00 EVEF 00
48	17375-66	ROCKER ARM, front exhaust and rear intake	71 to * EV EVE EVE EVE OD EVER OD
49	17428-57	BUSHING, rocker arm (4)	71 to * _ FX FXS, FXEF, FXS-80, FXEF-80
50	17448-57	SCREW, rocker arm shaft end (2)	71 10 - FX, FXS, FXEF, FXS-80, FXEF-80
30	17448-71A	COPEW, rocker arm shaft and (2) (abrama)	
51	17440—71A 17449—77	SCREW, rocker arm shaft end (2) (chrome)	Late /1 to FX, FXS, FXEF, FXS-80, FXEF-80
52		SCREW, rocker arm shaft end (black) (2)	77 to 79 - FXS, FXS-80
52	17452-66	SPACER, rocker arm (2)	/1 to FX, FXS, FXEF, FXS-80, FXEF-80
53	17506-66	STUD, rocker arm cover (long) (8)	
55	17508-66	STUD, rocker arm cover (short)	
	17516-77B 17517-77B	ROCKER ARM COVER, rear (painted) (gray)	
56		ROCKER ARM COVER, front (painted) (gray)	
57	17518-80	ROCKER ARM COVER, front (painted) (black)	
58	17519-80	ROCKER ARM COVER, rear (painted) (black)	
59	17540-69	GASKET, rocker arm cover (2)	/1 to * - FX, FXS, FXEF, FXS-80, FXEF-80
60	17550-80	ROCKER ARM COVER KIT, rear	
61	17552-80	ROCKER ARM COVER KIT, front	71 to - FX, FXS, FXEF, FXS-80, FXEF-80
62	17611-66A	SHAFT, rocker arm (2)	
63	17904-66	PUSH ROD ASSEMBLY (2)	71 to * - FX, FXS, FXEF, FXS-80, FXEF-80
64	17920-53	PUSH ROD, hydraulic unit (2)	71 to * - FX, FXS, FXEF, FXS-80, FXEF-80
65	17935-79A	COVER, upper push rod	71 to * - FX, FXS, FXEF, FXS-80, FXEF-80
66	17938—48B 17938—79	COVER, lower push rod (2) COVER, lower push rod (2)	71 to Early 79 — FX, FXS, FXEF, FXS-80, FXEF-80 Late 79 to * — FX, FXS, FXEF, FXS-80, FXEF-80

NOTE: Asterisk (*) indicates part is used for latest model year shown on cover. 5

AA1/2



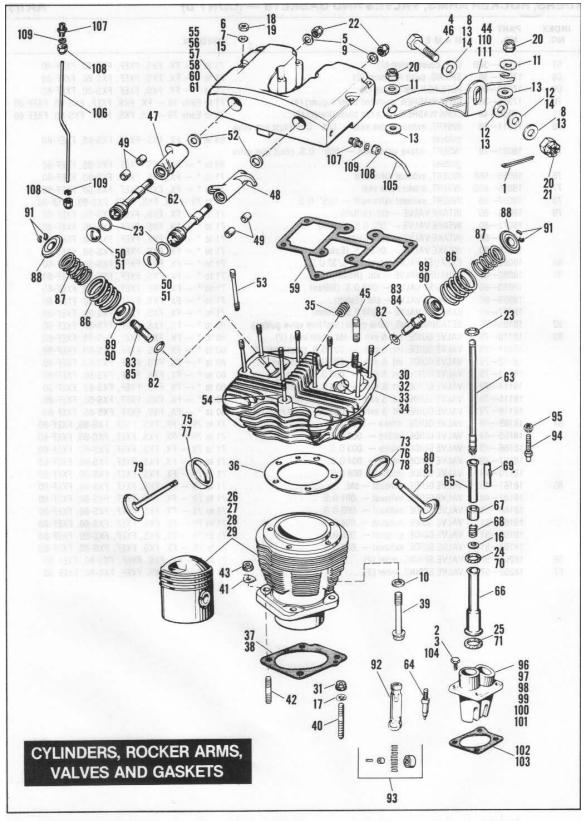
CYLINDERS, ROCKER ARMS, VALVES AND GASKETS - (CONT'D)

RETAIL PRICE	INDEX NO.	PART NO.	NAME	USED ON	
	67	17945-36B	CAP, cover spring (2)	71 to * - FX, FXS, FXEF,	FXS-80, FXEF-80
	68	17947-36	SPRING, push rod cover (2)	71 to * - FX, FXS, FXEF,	FXS-80, FXEF-80
A - 11	69	17950-66	RETAINER, spring cap (2)	71 to * - FX, FXS, FXEF,	FXS-80, FXEF-80
	70	17955-36	CORK WASHER, push rod cover (upper) (4)		
	71	17955-48	CORK WASHER, push rod cover (lower) (2)		
	73	18011-78	INSERT, exhaust valve seat005" O.S. (cast iron valve		/
			guides)	80 to * - FX, FXS, FXEF.	FXS-80, FXEF-80
	75	18021-78	INSERT, intake valve seat005" O.S. (cast iron valve		
			guides)	80 to * - FX, FXS, FXEF,	FXS-80, FXEF-80
	76	18055-66B	INSERT, exhaust valve seat		
	77	18056-66B	INSERT, intake valve seat		
	78	18057-66	INSERT, exhaust valve seat005" 0.S.		
	79	18075-80	INTAKE VALVE — std. (Nittan)		
		18072-80	INTAKE VALVE003 0.S. (Nittan)	71 to $* - FX$ FXS FXFE	FXS-80 FXFF-80
		18078-80	INTAKE VALVE — std. (Eaton)		
		18076-80	INTAKE VALVE003 O.S. (Eaton)		
	80	18082-60	EXHAUST VALVE (special - 5/32 0.S.)		
	81	18086-80	EXHAUST VALVE — std. (Nittan)		
	01	18083-80	EXHAUST VALVE003 0.S. (Nittan)		
		18089-80	EXHAUST VALVE — std. (Eaton)		and the second
		18087-80	EXHAUST VALVE003 0.S. (Eaton)		
	82	18105-79	RETAINING RING, valve guide (cast iron valve guides)		
	83	18110-79	VALVE GUIDE, int. & exh. — std. (cast iron) (2)		
	00	18111-79	VALVE GUIDE, int. & exh001 0.S. (cast iron) (2)		
		18112-79	VALVE GUIDE, int. & exh002 0.S. (cast iron) (2)		
		18113-79	VALVE GUIDE, int. & exh003 0.S. (cast iron) (2)		
		18114-79	VALVE GUIDE, int. & exh004 0.S. (cast iron) (2)		
		18115-79	VALVE GUIDE, int. & exh006 0.S. (cast iron) (2)		
		18116-79	VALVE GUIDE, int. & exh008 0.S. (cast iron) (2)	80 to * - EV EVS EVEE	EVE.00 EVEE.00
	84	18185-48	VALVE GUIDE, intake — std	71 to 70 - EV EVS EVEE	EVE ON EVEE ON
	1.0	18165-49	VALVE GUIDE, intake — .002 0.S.		
		18166-49	VALVE GUIDE, intake – .002 0.5.	71 to 70 - EX EXE	EVE 00 EVEE 00
		18167-49	VALVE GUIDE, intake000 0.0.	71 to 70 EX EVE EVE	FX5-00, FXEF-00
		18170-49	VALVE GUIDE, intake – .004 0.5.	71 to 70 - EV EVE EVE	EVE 00 EVEE 00
	85	18181-48	VALVE GUIDE, exhaust — std.	71 to 70 EV EVE EVE	FX3-00, FXEF-00
	00	18182-48	VALVE GUIDE, exhaust001 0.S.	71 to 70 - EV EVS EVEE	EVE 00 EVEE 00
		18186-51	VALVE GUIDE, exhaust003 0.S.	71 to 70 EV EVS EVEE	FA3-00, FAEF-00
		18187-51	VALVE GUIDE, exhaust003 0.3.		
		18193-51	VALVE GUIDE, exhaust — .004 0.5.		
		18194-51	VALVE GUIDE, exhaust — .008 0.S.		
	86	18194-51 18201-57A	VALVE GOIDE, exhaust — .008 0.5.		
	87	18202-57A	VALVE SPRING, outer (2)	71 to * EV EVE EVE	FX3-00, FXEF-00
	07	10202-37A	VALVE OF MINU, MINU (2)	$- r\lambda, r\lambda \delta, r\lambda EF,$	FX3-00, FXEF-00

NOTE: Asterisk (*) indicates part is used for latest model year shown on cover.

7

AA1/3



OTE: Astoriek (*) indicates part is used for latest model year snown on cover.

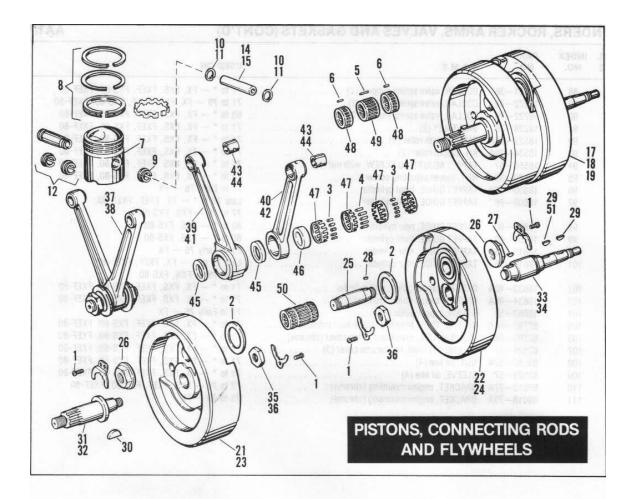
CYLINDERS, ROCKER ARMS, VALVES AND GASKETS (CONT'D)

RETAIL PRICE	INDEX NO.	PART NO.	NAME	USED ON
6	88	18221-36	COLLAR, valve spring (upper) (2)	71 to * - FX, FXS, FXEF, FXS-80, FXEF-80
	89	18222-48	COLLAR, valve spring (lower) (2)	71 to 79 - FX, FXS, FXEF, FXS-80, FXEF-80
	90	18222-79	COLLAR, valve spring (lower) (2)	
	91	18228-36	VALVE KEY (2)	71 to * - FX, FXS, FXEF, FXS-80, FXEF-80
	92	18522-53A	TAPPET, with roller (2)	71 to * - FX, FXS, FXEF, FXS-80, FXEF-80
	93	18534-29A	KIT, tappet roller (2)	71 to * - FX, FXS, FXEF, FXS-80, FXEF-80
	94	18556-57	TAPPET ADJUSTING SCREW, with nut (2)	71 to * - FX, FXS, FXEF, FXS-80, FXEF-80
	95	18570-38	NUT, tappet adjusting screw	71 to * - FX, FXS, FXEF, FXS-80, FXEF-80
	96	18600-66B	TAPPET GUIDE, front cylinder	71 to Early 76 - FX
	97	18600-76	TAPPET GUIDE, front cylinder	
				77 to 79 - FXS, FXS-80
	98	18602-80	TAPPET GUIDE, rear cylinder	80 to * - FXS, FXS-80
	99	18603-80	TAPPET GUIDE, front cylinder	80 to * - FXS, FXS-80
	100	18610-66B	TAPPET GUIDE, rear cylinder	71 to Early 76 - FX
	101	18610-76	TAPPET GUIDE, rear cylinder	Late 76 to * - FX, FXEF, FXEF-80;
				77 to 79 - FXS, FXS-80
	102	18633-48A	GASKET, tappet guide, rear cylinder	71 to * - FX, FXS, FXEF, FXS-80, FXEF-80
	103	18634-48A	GASKET, tappet guide, front cylinder	71 to * - FX, FXS, FXEF, FXS-80, FXEF-80
	104	18660-53	SCREW, tappet guide (4)	71 to Early 76 - FX
	105	62783-66A	OIL LINE TUBE, top cover cross-over (chrome)	71 to * - FX, FXS, FXEF, FXS-80, FXEF-80
	106	62785-66A	OIL LINE TUBE, crankcase to top cover (chrome)	
	107	63526-57	OIL LINE FITTING, rocker arm cover (3)	71 to * - FX, FXS, FXEF, FXS-80, FXEF-80
	108	63527-57A	NUT, oil line (4)	71 to * - FX, FXS, FXEF, FXS-80, FXEF-80
	109	63529-57	SLEEVE, oil line (4)	
	110	69013-77A	BRACKET, engine mounting (chrome)	77 to 79 - FXS, FXEF, FXS-80, FXEF-80
	111	69018-73A	BRACKET, engine mounting (chrome)	73 to 79 - FX

NOTE: Asterisk (*) indicates part is used for latest model year shown on cover.

9

AA1/4



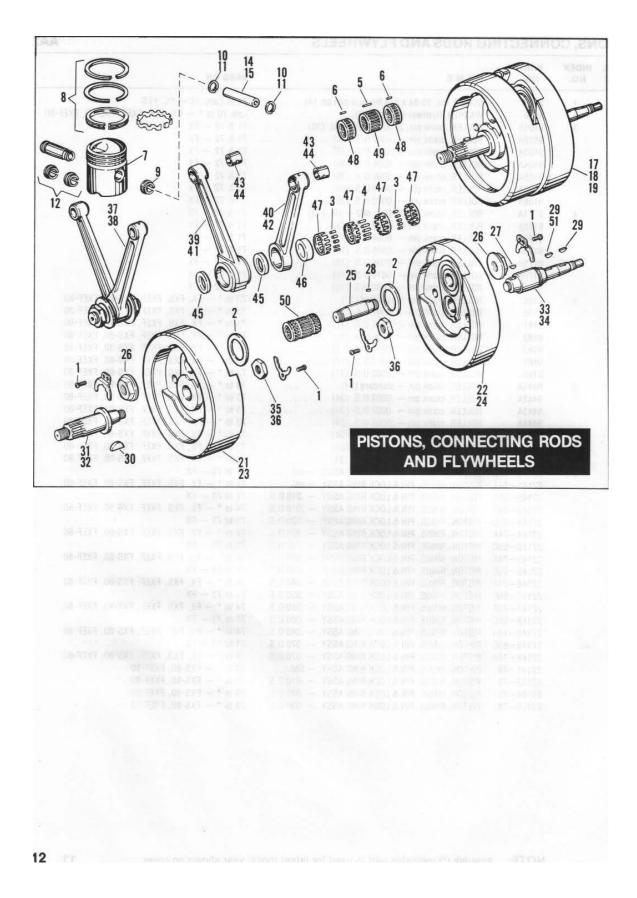


PISTONS, CONNECTING RODS AND FLYWHEELS

PRICE	INDEX NO.	PART NO.	NAME	USED ON
	_1/	2660	SCREW, No. 10-24 x 3/8 Pozidriv pan hd. (4)	71 to Early 78 - FX, FXS
	2	6506	WASHER, flywheel - bronze (2)	
	3	9101A	ROLLER, crank pin, 3/16 x .329 - std. (36)	71 & 72 — FX
		9102A	ROLLER, crank pin — .0002 0.S. (36)	
		9103A	ROLLER, crank pin0004 0.S. (36)	
		9104A	ROLLER, crank pin — .0006 0.S. (36)	71 & 72 — FX
		9105A	ROLLER, crank pin — .0008 0.S. (36)	
		9106A	ROLLER, crank pin — .0010 0.S. (36)	
		9108A	ROLLER, crank pin — .0002 U.S. (36)	
	4	9171A	ROLLER, crank pin, 3/16 x .662 - std. (18)	
	92	9172A	ROLLER, crank pin0002 0.S. (18)	
		9173A	ROLLER, crank pin — .0004 0.S. (18)	
		9174A	ROLLER, crank pin — .0006 0.S. (18)	
		9175A	ROLLER, crank pin — .0008 0.S. (18)	
		9176A	ROLLER, crank pin — .0010 0.S. (18)	
		9179A	ROLLER, crank pin — .0002 U.S. (18)	
	5	9186	ROLLER, crank pin — standard (17)	
	5	9180	ROLLER, crank pin — .0002 0.S. (17)	
		9181	ROLLER, crank pin — .0004 0.S. (17)	
		9182	ROLLER, crank pin — .0006 0.S. (17)	
		9183	ROLLER, crank pin — .0008 0.S. (17)	
		9184	ROLLER, crank pin — .0010 0.S. (17)	
	~	9185	ROLLER, crank pin — .0002 U.S. (17)	
	6	9441A	ROLLER, crank pin — standard (34)	
		9442A	ROLLER, crank pin — .0002 0.S. (34)	
		9443A	ROLLER, crank pin — .0004 0.S. (34)	
		9444A	ROLLER, crank pin — .0006 0.S. (34)	
		9445A	ROLLER, crank pin — .0008 0.S. (34)	
		9446A	ROLLER, crank pin0010 0.S. (34)	
		9450A	ROLLER, crank pin — .0002 U.S. (34)	
	7	22141-55B	PISTON, RINGS, PIN & LOCK RING ASSY std	
		22141-74A	PISTON, RINGS, PIN & LOCK RING ASSY std	. 74 to * - FX, FXS, FXEF, FXS-80, FXEF-80
		22143-55C	PISTON, RINGS, PIN & LOCK RING ASSY010 0.S.	
		22143—74A	PISTON, RINGS, PIN & LOCK RING ASSY010 0.S.	
		22144-55C	PISTON, RINGS, PIN & LOCK RING ASSY020 O.S.	. 71 to 73 — FX
		22144-74A	PISTON, RINGS, PIN & LOCK RING ASSY020 O.S.	
		22145-55C	PISTON, RINGS, PIN & LOCK RING ASSY030 O.S.	
		22145-74A	PISTON, RINGS, PIN & LOCK RING ASSY030 O.S.	
		22146-55C	PISTON, RINGS, PIN & LOCK RING ASSY040 O.S.	
		22146-74A	PISTON, RINGS, PIN & LOCK RING ASSY040 O.S.	
		22147-55C	PISTON, RINGS, PIN & LOCK RING ASSY050 O.S.	
		22147-74A	PISTON, RINGS, PIN & LOCK RING ASSY050 O.S.	74 to * - FX, FXS, FXEF, FXS-80, FXEF-80
		22148-55C	PISTON, RINGS, PIN & LOCK RING ASSY060 O.S.	
		22148-74A	PISTON, RINGS, PIN & LOCK RING ASSY060 O.S.	
		22149-55C	PISTON, RINGS, PIN & LOCK RING ASSY070 O.S.	. 71 to 73 - FX
		22149-74A	PISTON, RINGS, PIN & LOCK RING ASSY070 O.S.	. 74 to * - FX, FXS, FXEF, FXS-80, FXEF-80
		22191-78	PISTON, RINGS, PIN & LOCK RING ASSY Std	
		22192-78	PISTON, RINGS, PIN & LOCK RING ASSY010 0.S.	
		22194-78	PISTON, RINGS, PIN & LOCK RING ASSY020 0.S.	
		22196-78	PISTON, RINGS, PIN & LOCK RING ASSY030 0.S.	79 to * - EXS-80 EXEE-80

NOTE: Asterisk (*) indicates part is used for latest model year shown on cover.

11 8



PISTONS, CONNECTING RODS AND FLYWHEELS — (CONT'D)

RETAIL INDEX

NO.

8

9

10

11

12

14

15

17

18

19

21

22

23

24

25

26

27

28

29

30

31

32

34

35

36

37

38

39

40

41

42

43 44

45

46

47

48

49

50

33

PRICE

PART USED ON NO. NAME 22325-55B 22327-55B
 PISTON RING SET
 .020 0.S.
 71 to *
 FX, FXS, FXEF, FXS-80, FXEF-80

 PISTON RING SET
 .030 0.S.
 .71 to *
 FX, FXS, FXEF, FXS-80, FXEF-80
 22328-55B 22329-55B 22330-55B 22331-55B 22334-78A PISTON RING SET - .060 0.S. (std. - FXS-80, ... 71 to * - FX, FXS, FXEF, FXS-80, FXEF-80 EXEE-80) PISTON RING SET - .070 0.S. (.010 0.S. - FXS-80, 22335-78A 71 to * - FX, FXS, FXEF, FXS-80, FXEF-80 FXEF-80) 22336-78A 22337-78A 22581-32 22582-52
 LOCK RING, piston pin (2)
 Late 77 to * - FX, FXS, FXEF, FXS-80, FXEF-80

 PISTON PIN, with lock rings - std.
 71 & 72 - FX

 PISTON PIN - standard
 73 to * - FX, FXS, FXEF, FXS-80, FXEF-80
 22588 - 7822735-32 22760-73A 22762 - 7323906 - 7323906 - 7423906 - 7823919 - 7223922 - 78
 FLYWHEEL, left
 79 to *
 FXS-80, FXEF-80

 FLYWHEEL, right
 71 to *
 FX, FXS, FXEF

 CRANK PIN
 71 to *
 FX, FXS, FXEF, FXS-80, FXEF-80
 23924 - 7823940-41A 23961-41

 CHANK PIN
 71 to * - FX, FXS, FXEF, FXS-80, FXEF-80

 NUT, crank pin (2)
 71 to * - FX, FXS, FXEF, FXS-80, FXEF-80

 KEY, gear shaft
 71 to * - FX, FXS, FXEF, FXS-80, FXEF-80

 KEY, gear shaft
 71 to * - FX, FXS, FXEF, FXS-80, FXEF-80

 KEY, gear shaft
 71 to * - FX, FXS, FXEF, FXS-80, FXEF-80

 KEY, gear shaft pinion (2) (1 - Late 75 & later)
 71 to * - FX, FXS, FXEF, FXS-80, FXEF-80

 KEY, gear shaft pinion (2) (1 - Late 75 & later)
 71 to * - FX, FXS, FXEF, FXS-80, FXEF-80

 SPROCKET SHAFT
 71 - FX

 SPROCKET SHAFT
 72 to * - FX

 T2 to * - FX
 FXS, FXEF, FXS-80, FXEF-80

 23966-54A 23985 - 1223985 - 1823985 - 5423985-56 24001-70

 SPROCKET SHAFT
 72 to * - FX, FXS, FXEF, FXS-80, FXEF-80

 GEAR SHAFT
 71 & 72 - FX

 GEAR SHAFT
 73 to 79 - FX, FXS, FXEF, FXS-80, FXEF-80

 GEAR SHAFT
 73 to 79 - FX, FXS, FXEF, FXS-80, FXEF-80

 24001 - 7224006 - 5824006 - 7324006-80 24017-72 NUT, gear and sprocket shafts (2) (1 - 72 & later) 71 to * - FX, FXS, FXEF, FXS-80, FXEF-80 24023-36 SET OF CONN. RODS WITH BEARINGS AND CRANK PIN ... 71 to 73 – FX SET OF CONN. RODS WITH BEARINGS AND CRANK PIN ... 74 to * – FX, FXS, FXEF, FXS-80, FXEF-80 24281-41A 24281-74A 24290-74A 24294-74 24298-36 24302 - 36
 BUSHING, piston pin (2)
 71 to * - FX, FXS, FXEF, FXS-80, FXEF-80

 BUSHING, piston pin - .010 0.S. (2)
 71 to * - FX, FXS, FXEF, FXS-80, FXEF-80

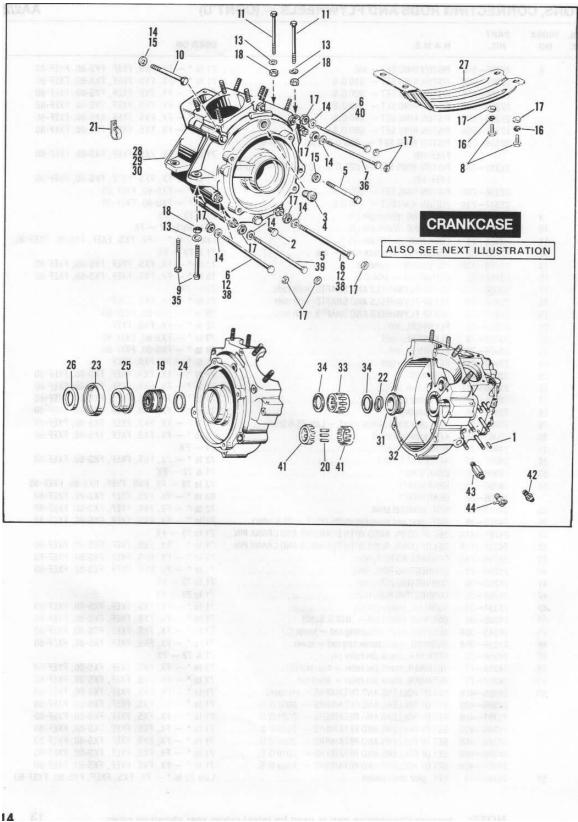
 BUSHING, rear connecting rod - lower (2)
 71 to * - FX, FXS, FXEF, FXS-80, FXEF-80
 24334-36 24335-36 24345-36A 24356-36A RETAINER, crank pin roller (4) 71 & 72 - FX 24366-51 RETAINER, crank pin roller - rear rod (2)..... 73 to * - FX, FXS, FXEF, FXS-80, FXEF-80 24366 - 7124367-71 24385-40B SET OF ROLLERS AND RETAINERS - .0002 O.S. 71 to * - FX, FXS, FXEF, FXS-80, FXEF-80 24386-40B SET OF ROLLERS AND RETAINERS - .0004 0.S. 71 to * - FX, FXS, FXEF, FXS-80, FXEF-80 24387-40B 24388-40B SET OF ROLLERS AND RETAINERS - .0008 0.S. 71 to * - FX, FXS, FXEF, FXS-80, FXEF-80 24389-40B SET OF ROLLERS AND RETAINERS - .0010 0.S. 71 to * - FX, FXS, FXEF, FXS-80, FXEF-80 24390-40B

51

24391-40B 26348 - 15

NOTE: Asterisk (*) indicates part is used for latest model year shown on cover. 13

SET OF ROLLERS AND RETAINERS — .0002 U.S.71 to * — FX, FXS, FXEF, FXS-80, FXEF-80KEY, gear shaft pinionLate 75 to * — FX, FXS, FXEF, FXS-80, FXEF-80

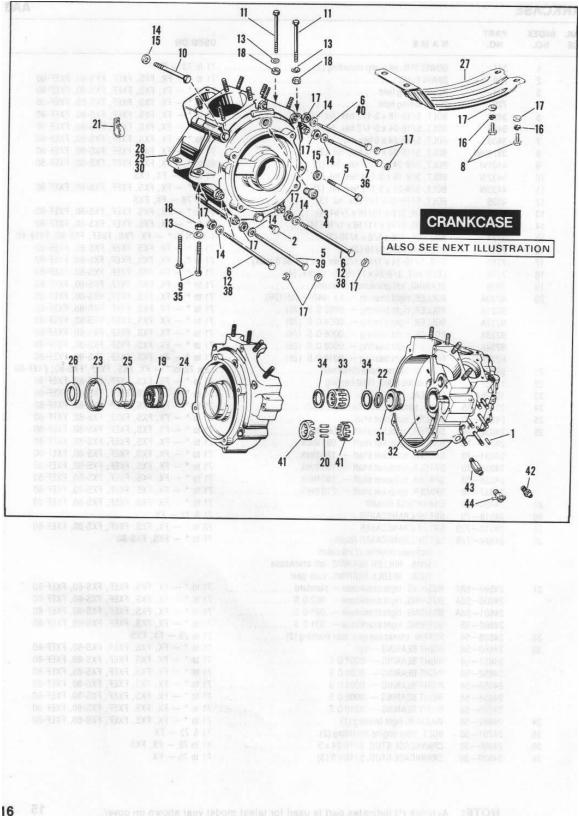


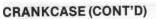
CRANKCASE


RETAIL PRICE	INDEX NO.	PART NO.	NAME	USED ON
	1	341	DOWEL PIN, oil pump mounting (2)	
	2	700	DRAIN PLUG	71 to * - FX, FXS, FXEF, FXS-80, FXEF-80
	3	704	PLUG, timing hole	71 to * - FX, FXS, FXEF, FXS-80, FXEF-80
	4	720	PLUG, timing hole	
	5	3427	BOLT, 5/16-18 x 3-1/2 hex. hd. (2)	
	6	3428	BOLT, 5/16-24 x 5-1/2 hex. hd. (5)	
	7	3430	BOLT, 5/16-24 x 5 hex. hd.	
	8	3974HW	BOLT, 5/16-24 x 3/4 hex. hd. (2)	
	9	4401W	BOLT, 3/8-24 x 2-3/4 hex. hd. (2)	
	10	4432W	BOLT, 3/8-16 x 3-1/4 hex. hd. (2)	and the second
	11	4435W	BOLT, 3/8-24 x 3-1/2 hex. hd. (2)	
	12	4806	BOLT, 5/16-24 x 1/2 hex. hd. (3)	
	13	6400HB	WASHER, 3/8 x 13/16 x 7/64 (4)	
	14	6702	WASHER, 7/16 x 11/16 x 1/16 (14)	79 to * - FX, FXS, FXEF, FXS-80, FXEF-80
	15	6774	WASHER, 3/8 x 5/8 x 1/16 (2)	Late 74 to * - FX, FXS, FXEF, FXS-80, FXEF-8
	16	7041	LOCKWASHER, 5/16 (2)	71 to * - FX, FXS, FXEF, FXS-80, FXEF-80
	17	7753	NUT, 5/16-24 x 1/4 x 1/2 hex. (12) (6-80 & later)	71 to * - FX, FXS, FXEF, FXS-80, FXEF-80
	18	7775	LOCKNUT, 3/8-24 x 7/16 x 9/16 hex. (4)	71 to * - FX, FXS, FXEF, FXS-80, FXEF-80
	19	9028	BEARING, left crankcase (Timken)	
	20	9220A	ROLLER, right bearing, 1/4 x .440 - std. (28)	
	20	9221A	ROLLER, right bearing — .0002 0.S. (28)	
		9222A	ROLLER, right bearing — .0004 0.S. (28)	
		9223A	ROLLER, right bearing — .0006 0.S. (28)	
		9224A	ROLLER, right bearing — .0008 0.S. (28)	
		9225A	ROLLER, right bearing — .0010 0.S. (28)	
	21	9979	CLIP, air cleaner hose (breather)	
	22	11007	RETAINING RING, right bearing	
	-23	12026A	OIL SEAL	
	24	23741-55	SHIM, sprocket shaft bearing (.003)	71 to * - FX, FXS, FXEF, FXS-80, FXEF-80
	25	24002-70	SPACER, sprocket shaft	71 to * - FX, FXS, FXEF, FXS-80, FXEF-80
	26	24032-70	SPACER, sprocket shaft060 thick	71 to * - FX, FXS, FXEF, FXS-80, FXEF-80
		24033-70	SPACER, sprocket shaft090 thick	
		24034-70	SPACER, sprocket shaft120 thick	
		24035-70	SPACER, sprocket shaft150 thick	
		24036-70	SPACER, sprocket shaft — .180 thick	
		24037-70	SPACER, sprocket shaft — .210 thick .	
	27	24490-36	CRANKCASE GUARD	
ŝ	28	24519-70	SET OF CRANKCASES	
	29	24519-73B	SET OF CRANKCASES	
	30	24524—77B	SET OF CRANKCASES (black) Includes besides crankcases: 9028 ROLLER BEARING, left crankcase	// 10 ⁻ - FXS, FXS-80
	24	04500 501	9058 NEEDLE BEARING, cam gear	
	31	24599-58A	BUSHING, right crankcase — standard	
		24600-58A	BUSHING, right crankcase — .002 0.S	
		24601-58A	BUSHING, right crankcase005 0.S	
		24602 - 58	BUSHING, right crankcase — .031 0.S.	71 to * - FX, FXS, FXEF, FXS-80, FXEF-80
	32	24608-54	SCREW, crankcase gear side bushing (2)	71 to 78 - FX, FXS
	33	24650-58	RIGHT BEARING — std.	71 to * - FX, FXS, FXEF, FXS-80, FXEF-80
		24651-58	RIGHT BEARING0002 0.S.	71 to * - FX, FXS, FXEF, FXS-80, FXEF-80
		24652-58	RIGHT BEARING0004 0.S	
		24653-58	RIGHT BEARING — .0006 0.S.	
		24654-58	RIGHT BEARING – .0008 0.S.	
	0.0	24655-58	RIGHT BEARING0010 0.S.	
	34	24692-58	WASHER, right bearing (2)	
	35	24791-36	BOLT, front engine mounting (2)	
	36	24805 - 30	CRANKCASE STUD, 5/16-24 x 5	41 to 78 - FX, FXS
	38	24809-30	CRANKCASE STUD, 5/16 x 6 (3)	71 to 75 EV

NOTE: Asterisk (*) indicates part is used for latest model year shown on cover.

15

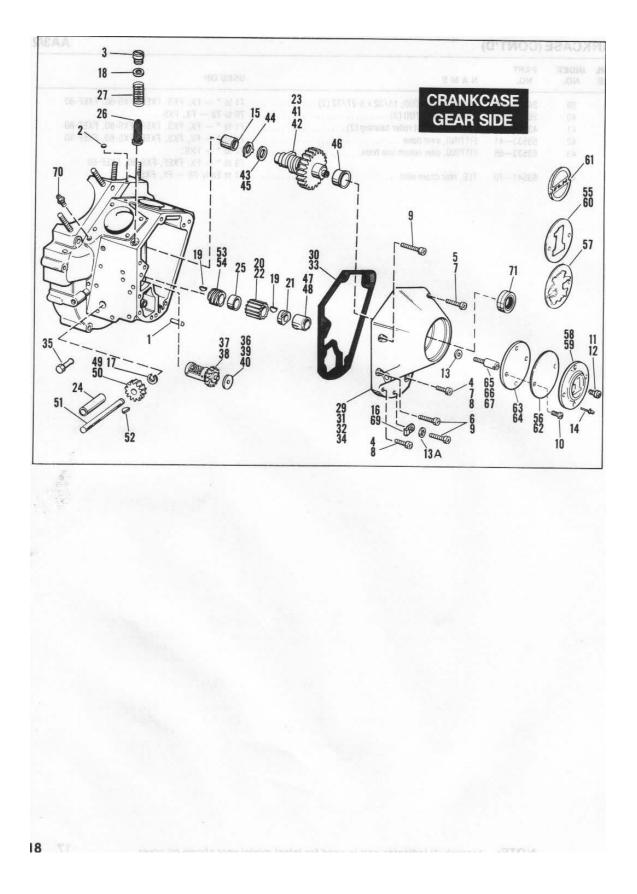






NOTE: Asterisk (*) indicates part is used for latest model year shown on cover.

AA3/2

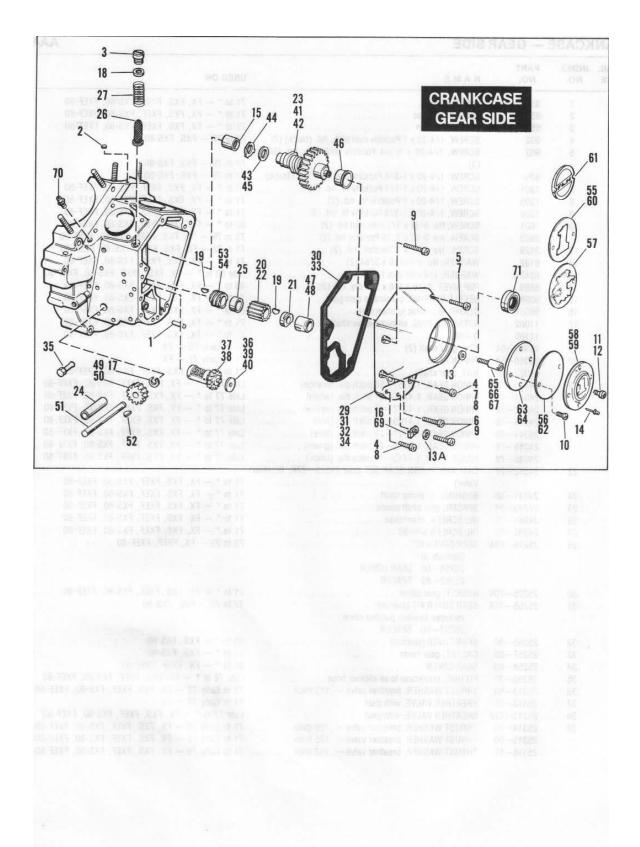


CRANKCASE - GEAR SIDE

PRICE	INDEX NO.	PART NO.	NAME	USED ON
-	1	358	DOWEL PIN (2)	71 to * - FX, FXS, FXEF, FXS-80, FXEF-80
	2	653	PLUG, crankcase	71 to * - FX, FXS, FXEF, FXS-80, FXEF-80
	3	657	PLUG, oil screen	71 to * - FX, FXS, FXEF, FXS-80, FXEF-80
	4	902	SCREW, 1/4-20 x 1 Pozidriv oval ctsk. hd. (black) (2)	77 to 79 - FXS, FXS-80
	5	902	SCREW, 1/4-20 x 1-1/4 Pozidriv oval ctsk. hd. (black)	
	3	303	(3)	77 to 79 - FXS, FXS-80
	6	905	SCREW, 1/4-20 x 1-3/4 Pozidriv oval ctsk. hd. (black)	77 to 79 - FXS, FXS-80
	7	1301	SCREW, 1/4-20 x 1-1/4 Pozidriv fil. hd. (3)	71 to * - FX, FXS, FXEF, FXS-80, FXEF-80
	8	1305	SCREW, 1/4-20 x 1 Pozidriv fil. hd. (2)	71 to * - FX, FXS, FXEF, FXS-80, FXEF-80
	9	1308	SCREW, 1/4-20 x 1-3/4 Pozidriv fil. hd. (3)	71 to * - FX, FXS, FXEF, FXS-80, FXEF-80
	10	1601	SCREW, No. 8-32 x 1/2 ctsk. flat hd. (2)	80 to * - FX, FXS, FXEF, FXS-80, FXEF-80
		2622	SCREW, No. 8-32 x 7/16 Pozidriv hd. (2)	73 to 79 - FX FXS FXEF, FXS-80, FXEF-80
	11		SCREW, No. 8-32 x 7/16 ttsk. hd. (2)	71 & 72 - FX FXS FXFF FXS-80, FXEF-80
	12	2628	WASHER, No. 8 x 7/16 x 3/64 (2)	71 to * - EX EXS EXEE EXS-80 EXEE-80
	13	6192	WASHER, NO. 8 X // 16 X 3/ 04 (2)	1 ato 00 to * EV EVE EVE EVE.80 EVEE-80
	13A	6242W	WASHER, 1/4 X 9/ 10 X 1/32	an to t EV EVE EVEE EVE AN EVEE AN
	14	8699	POP RIVET, 3/16 x 3/8 x 3/8 dia. hd. (2)	00 10 - FA, FAS, FAEF, FAS-00, FAEF-00
	15	9058	NEEDLE BEARING, crankcase cam gear	71 10 - FX, FXS, FXEF, FXS-00, FXEF-00
	16	9965W	CLAMP, electronic ignition wire	80 10 - FX, FXS, FXEF, FXS-80, FXEF-80
	17	11002	RETAINING RING, oil pump drive shaft	71 to FX, FXS, FXEF, FXS-80, FXEF-00
	18	11105	0-RING	71 to * - FX, FXS, FXEF, FXS-80, FXEF-80
	19	23985-54	KEY, gear shaft (2)	71 to Early $75 - FX$
	20	24010-54	PINION GEAR	71 to Early 77 – FX
	21	24023-54	NUT, gear shaft	71 to * - FX, FXS, FXEF, FXS-80, FXEF-80
	22	24040-78	PINION GEAR, 1.4751-56 pitch dia. (orange)	Late 77 to * - FX, FXS, FXEF, FXS-80, FXEF-80
		24041-78	PINION GEAR, 1.4745-51 pitch dia. (white)	Late 77 to * - FX, FXS, FXEF, FXS-80, FXEF-80
		24042-78	PINION GEAR, 1,4737-45 pitch dia, (vellow)	Late 77 to * - FX, FXS, FXEF, FXS-80, FXEF-80
		24043-78	PINION GEAR, 1,4729-37 pitch dia. (red)	Late 77 to * - FX, FXS, FXEF, FXS-80, FXEF-80
		24044-78	PINION GEAR, 1,4721-29 pitch dia, (blue)	Late 77 to * - FX, FXS, FXEF, FXS-80, FXEF-80
		24045-78	PINION GEAR, 1,4715-21 pitch dia. (green)	Late 77 to * - FX, FXS, FXEF, FXS-80, FXEF-80
		24046-78	PINION GEAR, 1.4710-15 pitch dia. (black)	Late 77 to * - FX, FXS, FXEF, FXS-80, FXEF-80
	23	24582-77	CAM AND PINION GEAR SET (use 24313-77A, Breather	
	20	21002 11	Valve)	71 to * - FX, FXS, FXEF, FXS-80, FXEF-80
	24	24641-36	BUSHING, oil pump shaft	71 to * - FX, FXS, FXEF, FXS-80, FXEF-80
	25	24703-54	SPACER, gear shaft pinion	71 to * - FX, FXS, FXEF, FXS-80, FXEF-80
	26	24981-70	OIL SCREEN, crankcase	71 to * - FX, FXS, FXEF, FXS-80, FXEF-80
	27	24982-70	OIL SCREEN SPRING	71 to * - FX, FXS, FXEF, FXS-80, FXEF-80
	29	25216-73A	GEAR COVER KIT	73 to 79 - FX FXFF FXFF-80
	29	23210-734	Consists of: 25258—80 GEAR COVER 25262—80 SPACER	
	30	25225-70A	GASKET, gear cover	71 to * - FX, FXS, FXEF, FXS-80, FXEF-80
	31	25255—77A	GEAR COVER KIT (painted) Includes besides painted cover: 25262-80 SPACER	
	32	25256-80	GEAR COVER (painted)	80 to * - FXS, FXS-80
	33	25257-80	GASKET, gear cover	80 to * - FXS, FXS-80
	34	25258-80	GEAR COVER	80 to * - FX, FXEF, FXEF-80
	35	25260-78	FITTING crankcase to air cleaner hose	Late 78 to * - FX, FXS, FXEF, FXS-80, FXEF-80
	36	25313-50	THRUST WASHER, breather valve — .115 thick	71 to Early 79 - FX, FXS, FXEF, FXS-80, FXEF-80
	37	25313-73	BREATHER VALVE, with gear	71 to Early 77 — FX
	38	25313-77A	BREATHER VALVE, with gear	
	39	25313-774	THRUST WASHER, breather valve — .120 thick	71 to Early 79 - FX, FXS, FXEF, FXS-80, FXEF-80
	05		THRUST WASHER, breather valve — .125 thick	
		25315-50		

NOTE: Asterisk (*) indicates part is used for latest model year shown on cover.

AA4



MOTR: Material Prindicates part to used for latest model year shown on cover. 19 02

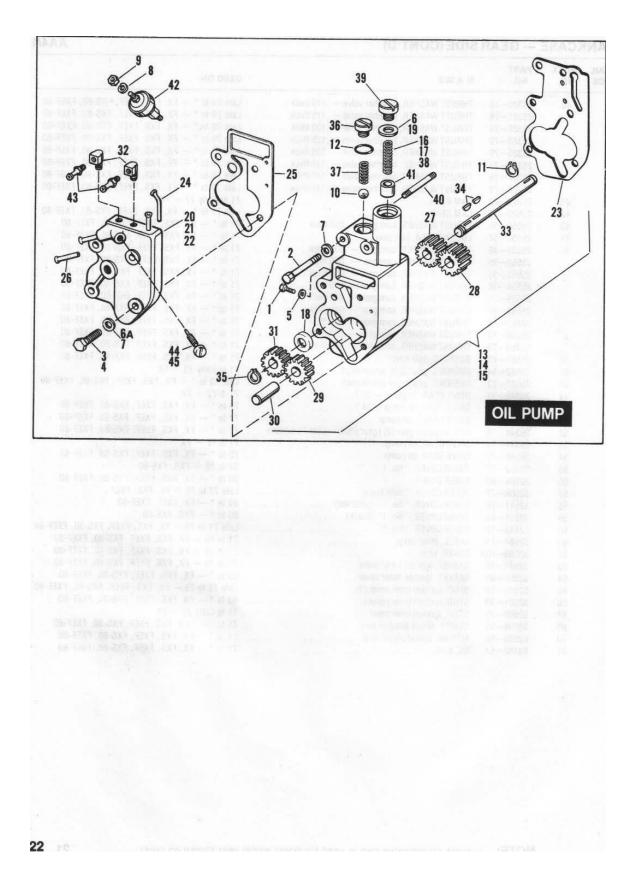
CRANKCASE - GEAR SIDE (CONT'D)

RETAIL PRICE	INDEX NO.	PART NO.	NAME	, RE-	USED ON
	40	25320-79	THRUST WASHER	, breather valve — .110 thick	Late 79 to * - FX, FXS, FXEF, FXS-80, FXEF-80
		25321-79	THRUST WASHER	breather valve — .115 thick	Late 79 to * - FX, FXS, FXEF, FXS-80, FXEF-80
		25322-79	THRUST WASHER	breather valve120 thick	Late 79 to * - FX, FXS, FXEF, FXS-80, FXEF-80
		25323-79	THRUST WASHER	breather valve — .125 thick	Late 79 to * - FX, FXS, FXEF, FXS-80, FXEF-80
		25325-79	THRUST WASHER	breather valve130 thick	Late 79 to * - FX, FXS, FXEF, FXS-80, FXEF-80
		25326-79	THRUST WASHER	breather valve — .135 thick	Late 79 to * - FX, FXS, FXEF, FXS-80, FXEF-80
		25327-79	THRUST WASHER	breather valve — .140 thick	Late 79 to * - FX, FXS, FXEF, FXS-80, FXEF-80
		25328-79	THRUST WASHER	breather valve — .145 thick	Late 79 to * - FX, FXS, FXEF, FXS-80, FXEF-80
	41	25523-70	CAM GEAR		71 to Early 77 - FX
	42	25523-77	CAM GEAR		Late 77 to * - FX, FXS, FXEF, FXS-80, FXEF-80
	43	25550-36	THRUST WASHER	cam gear - 050 thick	71 to * - FX, FXS, FXEF, FXS-80, FXEF-80
	44	25550-57	LOCKWASHER C	am gear	71 to * - FX, FXS, FXEF, FXS-80, FXEF-80
	45	25551-36	THRUST WASHER	cam gear - 055 thick	71 to * - FX, FXS, FXEF, FXS-80, FXEF-80
	40	25552-36	THRUST WASHER	cam gear - 060 thick	71 to * - FX, FXS, FXEF, FXS-80, FXEF-80
		25553-36	THRUST WASHER	cam gear - 065 thick	71 to * - FX, FXS, FXEF, FXS-80, FXEF-80
		25554-36	THRUST WASHER	cam gear - 070 thick	71 to * - FX, FXS, FXEF, FXS-80, FXEF-80
		25555-36	THRUST WASHER	cam gear — 075 thick	71 to * - FX, FXS, FXEF, FXS-80, FXEF-80
		25556-79	THRUST WASHER	cam gear - 080 thick	71 to * - FX, FXS, FXEF, FXS-80, FXEF-80
		25557-79	THRUST WASHE	cam gear - 085 thick	71 to * - FX, FXS, FXEF, FXS-80, FXEF-80
		25558-79	THRUST WASHE	cam gear - 090 thick	71 to * - FX, FXS, FXEF, FXS-80, FXEF-80
		25559-79	TUDIICT WASHE	cam gear - 095 thick	71 to * - FX, FXS, FXEF, FXS-80, FXEF-80
	46	25581-70	DIICUINC goor of		71 to * - FX, FXS, FXEF, FXS-80, FXEF-80
	40	25582-54	BUSHING, gear of	over pinion shaft	71 to Early $73 - FX$
		25582-54	BUSHING, gear of	over pinion shaft	Late 73 to * - FX, FXS, FXEF, FXS-80, FXEF-80
	48		DDIVE CEAR oil o	oump — 25 T	71 & 72 - FX
	49	26345-39	DRIVE GEAR, UII P	24 T	73 to * - FX, FXS, FXEF, FXS-80, FXEF-80
	50	26345-73	DRIVE GEAR, OIL	oump — 24 1	71 to * - FX, FXS, FXEF, FXS-80, FXEF-80
	51	26346-70	URIVE SHAFT, UI	pullip	71 to * - FX, FXS, FXEF, FXS-80, FXEF-80
	52	26348-15	REY, OII puttip gea	oump	71 8 79 - EY
	53	26349-54	DRIVE GEAR, OIL	Jump	73 to * - FX, FXS, FXEF, FXS-80, FXEF-80
	54	26349-73	DRIVE GEAR, OIL P	nump	73 to 70 EVE EVE 00
	55	32503-77	TIMER COVER,	No. 1''	80 to * - FX, FXS, FXEF, FXS-80, FXEF-80
	56	32504-80	TIMER COVER	Gold Eagle''	1 ato 77 to 70 EV EVS EVEE
	57	32508-77	TIMER COVER,	Gold Edgle	0. to * EV EVEE EVEE 90
	58	32511-78	TIMER COVER,	No. 1'' (polished)	00 to * EVC EVC 90
	59	32511-80	TIMER COVER,	No. 1'' (black)	Late 77 to 79 - FX, FXS, FXEF, FXS-80, FXEF-80
	60	32513-77	TIMER COVER,	NO. 1	71 to 70 EV EVE EVE EVE 00 EVEE 00
	61	32584-71	LABEL, timer cov	er	71 to 79 - FX, FXS, FXEF, FXS-80, FXEF-80
	62	32588-70A	COVER, timer		71 to 79 - FX, FXS, FXEF, FXS-80, FXEF-80
	63	32591-70	GASKET, Ignition	timer cover	71 to 79 - FX, FXS, FXEF, FXS-80, FXEF-80
	64	32591-80	GASKET, ignition	timer cover	80 to * - FX, FXS, FXEF, FXS-80, FXEF-80
	65	32601-78	STUD, ignition tin	ner cover (2)	Late 72 to 79 - FX, FXS, FXEF, FXS-80, FXEF-80
	66	32601-80	STUD, ignition tin	ner cover (2)	80 to * - FX, FXS, FXEF, FXS-80, FXEF-80
	67	32608-70	STUD, ignition tin	ner cover (2)	71 to Early 72 - FX
	69	56609-52	CLAMP, circuit bi	reaker wire	71 to 79 - FX, FXS, FXEF, FXS-80, FXEF-80
	70	63526-57	FITTING, rocker a	arm oil line	71 to * - FX, FXS, FXEF, FXS-80, FXEF-80
	71	83162-51	OIL SEAL		. 71 to $*$ - FX, FXS, FXEF, FXS-80, FXEF-80

NOTE: Asterisk (*) indicates part is used for latest model year shown on cover.

21 23

AA4/1

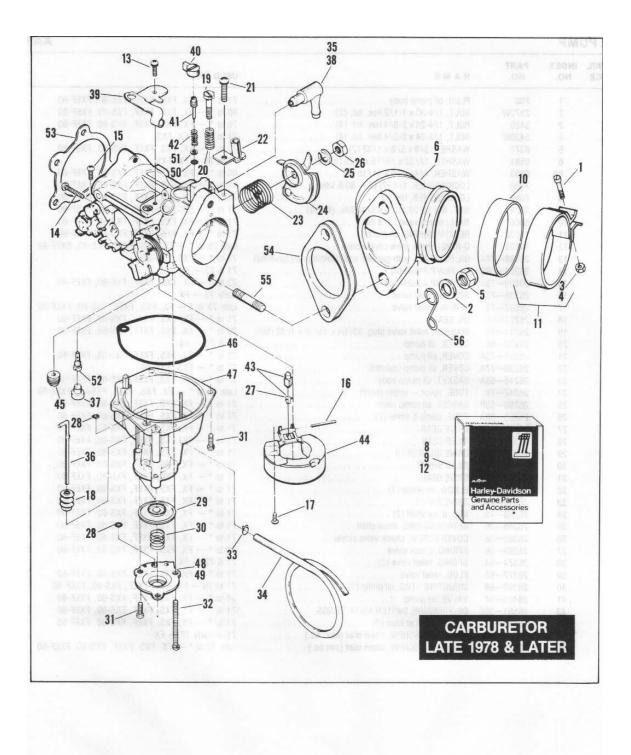


OIL PUMP

PRICE	INDEX NO.	PART NO.	NAME	USED ON
	1	700	PLUG, oil pump body	71 to * - FX, FXS, FXEF, FXS-80, FXEF-80
	2	2872W	BOLT, 1/4-20 x 1-1/2 hex. hd. (2)	80 to * - FX, FXS, FXEF, FXS-80, FXEF-80
	3	3429	BOLT, 1/4-20 x 2-3/4 hex. hd. (4)	79 to * - FX, FXS, FXEF, FXS-80, FXEF-80
	4	5430W	BOLT, 1/4-24 x 2-3/4 hex. hd. (4)	71 to 78 - FX, FXS
	5	6377	WASHER, 3/8 x 5/8 x 1/32 (2)	71 to * - FX, FXS, FXEF, FXS-80, FXEF-80
	6	6581	WASHER, 17/32 x 15/16 x .025 (brass)	
	6A	6703	WASHER, 1/4 x 5/8 x 11/16 (4)	80 to * - FX, FXS, FXEF, FXS-80, FXEF-80
	7	7036	LOCKWASHER, 1/4 (7) (3 - 80 & later)	71 to * - FX, FXS, FXEF, FXS-80, FXEF-80
	8	7069	LOCKWASHER, No. 10	71 to * - FX, FXS, FXEF, FXS-80, FXEF-80
	9	7634	NUT, No. 10-32 x 1/8 x 5/16 hex. (brass)	71 to * - FX, FXS, FXEF, FXS-80, FXEF-80
	10	8866	BALL, check valve, 3/8 dia	71 to * - FX, FXS, FXEF, FXS-80, FXEF-80
	11	11002	RETAINING RING, oil pump	
	12	11105	O-RING, check valve cover screw	Late 78 to * - FX, FXS, FXEF, FXS-80, FXEF-80
	13	26199-77A	OIL PUMP KIT, with gaskets and retaining ring (painted) .	77 to * - FXS. FXS-80
	14	26200-68B	OIL PUMP ASSEMBLY	
	15	26200-73B	OIL PUMP ASSEMBLY	
	16	26206-73	SPRING, relief valve	
	17	26207-73	SPRING, relief valve	
	18	26227-58	OIL SEAL	
	19	26231-78	WASHER, relief valve plug, 33/64 x 15/16 x 1/32 (felt)	
	20	26232-68	COVER, oil pump	
	21	26234-73A	COVER, oil pump	73 to * - FX FXS FXFE FXS-80 FXFE-80
	22	26239-77A	COVER, oil pump (painted)	77 to * - FXS_FXS-80
	23	26246-68A	GASKET, oil pump body	71 to * - FX FXS FXFF FXS-80 FXFF-80
	24	26247-78	TUBE, cover — upper (bent)	Late 78 to * - FX FXS FXFF FXS-80 FXFF-80
	24	26258-68B	GASKET, oil pump cover	71 to $* - FX$ FXS FXFE FXS-80 FXFE-80
	25	26265-68A	TUBE, pump & cover (2)	
	20	26315-68A	DRIVE GEAR	
		26317-68A	IDLER GEAR	
	28		DRIVE IDLER GEAR	
	29 30	26326-62A	IDLER SHAFT	
		26327-68 26328-74	DRIVE GEAR	
	31			
	32	26338-68	ELBOW, oil pump (2) DRIVE SHAFT	
	33	26346-70		
	34	26348-15	KEY, drive shaft (2)	
	35	26348-36	RETAINING RING, drive shaft	
	36	26362-36	COVER SCREW, check valve screw	
	37	26363-36	SPRING, check valve	
	38	26374-54	SPRING, relief valve (2)	
	39	26377-68	PLUG, relief valve	
	40	26390-68	MOUNTING STUD, oil pump (2)	71 10 /9 - FX, FXS, FXEF, FXS-80, FXEF-80
	41	26400-54	VALVE, oil pump	
	42	26551-390	OIL PRESSURE SWITCH AND FITTINGS.	
	43	63533-41	FITTING, oil line hose (2)	
	44	63610-70	ADJUSTING SCREW, chain oiler (hex. hd.)	/1 to Early 72 - FX
	45	63614-72	ADJUSTING SCREW, chain oiler (slot hd.)	Late 72 to * - FX, FXS, FXEF, FXS-80, FXEF-80

NOTE: Asterisk (*) indicates part is used for latest model year shown on cover.

23

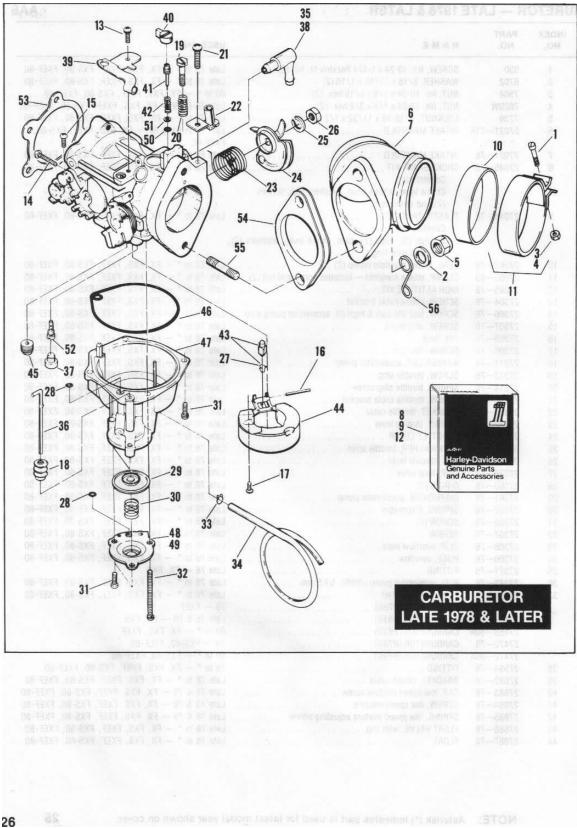


B: Juissiak (*) Indicates part is used for latest model year shown on cov

CARBURETOR - LATE 1978 & LATER

PRICE	INDEX NO.	PART NO.	NAME	USED ON
	1	930	SCREW, No. 10-24 x 1-1/4 Pozidriv fil. hd. (2)	Late 78 to * - FX, FXS, FXEF, FXS-80, FXEF-80
	2	6702	WASHER, 5/16 x 11/16 x 1/16 (2)	Late 78 to * - FX, FXS, FXEF, FXS-80, FXEF-80
	3	7504	NUT, No. 10-24 x 1/8 x 5/16 hex. (2)	
	4	7620W	NUT, No. 10-24 x 1/8 x 3/8 hex. (2)	
	5	7739	LOCKNUT, 5/16-18 x 11/32 x 1/2 hex. (2)	
	6	27021-71A	INTAKE MANIFOLD	
	0	LIULI TIA		EXEE-80
	7	27021-78	INTAKE MANIFOLD	Late 80 to * - FX FXS FXFE FXS-80 FXFE-80
	8	27045-78	CHOKE SHAFT KIT.	
	0	21045 10	Consists of:	
			Choke lever, choke shaft, washer, clip, screws	
			(2) and choke disc.	
	0	07046 70	PLASTIC PARTS KIT	Lato 70 to * EV EVE EVEE EVE 00 EVEE 00
	9	27046-78		Late $70.00 - FA, FAS, FAEF, FAS-00, FAEF-00$
			Consists of:	
			Springs (3), clips (2), cam, choke lever, washers (2)	
		- Inter las	ball, and wire ring.	
	10	27062-78	SEAL, intake manifold clamp (2)	
	11	27063-80	CLAMP, intake manifold — includes screw and nut (2)	
	12	27095-78	HIGH ALTITUDE KIT	
	13	27304-76	SCREW, choke cable bracket	
	14	27306-76	SCREW, fast idle cam & high alt. accelerator pump stop	
	15	27307-76	SCREW, wire block	Late 78 to * - FX, FXS, FXEF, FXS-80, FXEF-80
	16	27308-76	PIN, float	Late 78 to * - FX, FXS, FXEF, FXS-80, FXEF-80
	17	27309-76	SCREW, float pin	Late 78 to * - FX, FXS, FXEF, FXS-80, FXEF-80
	18	27311-76	RUBBER CAP, accelerator pump	
	19	27313-76	SCREW, throttle stop	
	20	27314-76	SPRING, throttle stop screw	
	21	27320-76	SCREW, throttle cable bracket	
	22	27321-76	BRACKET, throttle cable	
	23	27322-76	SPRING, throttle lever	
	24	27328-76	THROTTLE LEVER	
	25	27333-76	LOCKWASHER, throttle lever	
	26	27335-76	NUT, throttle lever	
	27	27338-76	CLIP, float valve	
	28	27360-76	O-RING (2)	
	29	27361-76	DIAPHRAGM, accelerator pump	
	30	27362-76	SPRING, diaphragm	
	31	27366-76	SCREW (5)	
	32	27367-76	SCREW	
	33	27368-76	CLIP, overflow hose	
	34	27369-76	HOSE, overflow	
	35	27371-76	FITTING	
	36	27373-76	ROD, accelerator pump (860B), 59.5 mm	
	37	27385-76	PLUG, low speed jet	
		27466-78A	CARBURETOR (B78A)	
		27468-78A	CARBURETOR (B81B)	
		27468-80A	CARBURETOR (B81D)	80 to * - FX, FXS, FXEF
		27472-79	CARBURETOR (B79A)	79 — FXS-80, FXEF-80
		27472-80A	CARBURETOR (B79D)	80 to * - FXS-80, FXEF-80
	38	27594-76	FITTING	
	39	27882-78	BRACKET, choke cable	Late 78 to * - FX, FXS, FXEF, FXS-80, FXEF-80
	40	27883-78	CAP, low speed mixture screw	
	41	27884-78	SCREW, low speed mixture	
	42	27885-78	SPRING, low speed mixture adjusting screw	
	43	27886-78	FLOAT VALVE, with clip	
		21000 10	. were structured to the sub-second structure	

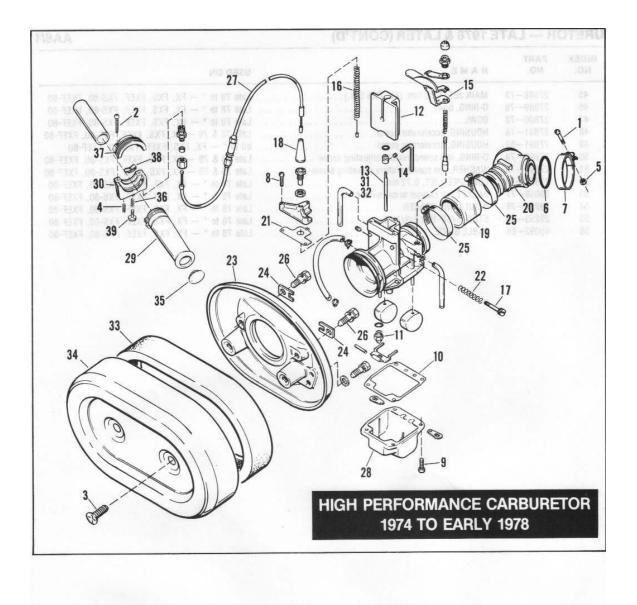
NOTE: Asterisk (*) indicates part is used for latest model year shown on cover.



CARBURETOR - LATE 1978 & LATER (CONT'D)

PRICE	INDEX NO.	PART NO.	NAME	USED ON
	45	27888-78	MAIN JET, 1.60 mm. (FX, FXS Std.)	Late 78 to * - FX, FXS, FXEF, FXS-80, FXEF-80
	46	27889-78	0-RING, bowl	
6	47	27890-78	BOWL	
	48	27891-78	HOUSING, accelerator pump	
	49	27891-80	HOUSING, accelerator pump	
	50	27892-78	0-RING, low speed mixture adjusting screw	
	51	27893-78	WASHER, low speed mixture adjusting screw	Late 78 & 79 - FX, FXS, FXEF, FXS-80, FXEF-80
	52	27897-78	LOW SPEED JET, 0.72 mm	
	53	29058-77	GASKET, air cleaner to carburetor	
	54	29250-78	INSULATING SPACER	
	55	29253-78	STUD, 5/16-18 x 1-3/4 (2)	
	56	45092-66	CABLE GUIDE	

NOTE: Asterisk (*) indicates part is used for latest model year shown on cover.

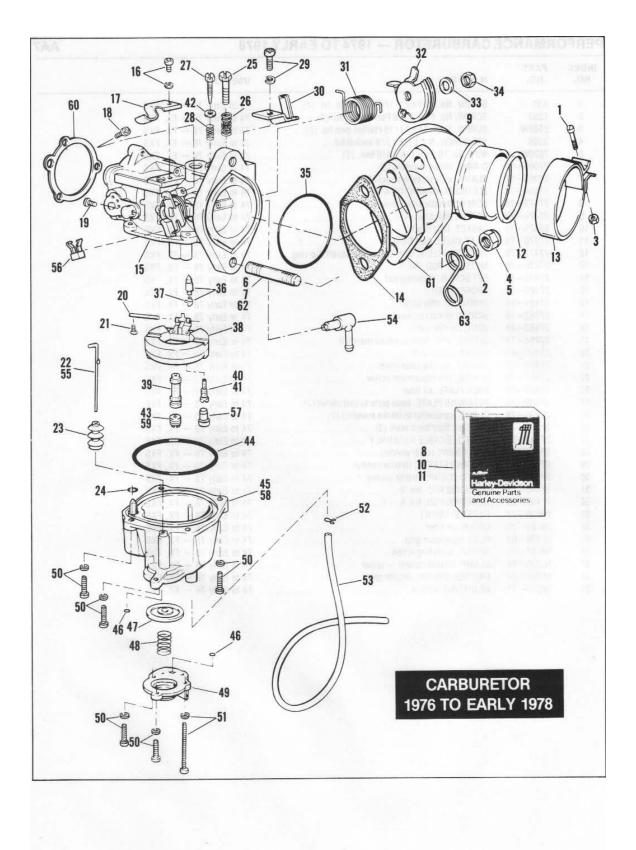


HIGH PERFORMANCE CARBURETOR - 1974 TO EARLY 1978

RETAIL PRICE	INDEX NO.	PART NO.	NAME	USED ON
	1	930	SCREW, No. 10-24 x 1-1/4 Pozidriv fil. hd. (2)	74 to Early 78 — FX, FXS
	2	1203	SCREW, No. 8-32 x 7/8 Pozidriv fil. hd. (2)	74 to Early 78 - FX, FXS
	3	2402W	SCREW, 5/16-24 x 11/16 Phillips oval hd. (2)	74 to Early 78 - FX, FXS
	4	3208	SET SCREW, No. 8-32 x 5/8 socket hd.	74 to Early 78 - FX, FXS
	5	7620W	NUT, No. 10-24 x 1/8 x 3/8 hex. (2)	74 to Early 78 - FX, FXS
	6	27060-55	O-RING, intake manifold (2)	
	7	27063-57	CLAMP, with screw and nut (2)	74 to Early 78 - FX, FXS
		27154-78	LECTRON CARBURETOR KIT	74 to Early 78 - FX, FXS
	8	27473-78	SCREW, throttle slide cover (2)	
	9	27474-78	SCREW, float bowl (4)	
	10	27475-78	GASKET, float bowl	
	6 11	27476-78	INLET VALVE AND SEAT	74 to Early 78 - FX, FXS
	12	27477-78	THROTTLE SLIDE, with spring, rod insert & o-ring	74 to Early 78 - FX, FXS
	13	27478-78	METERING ROD, No. 5	74 to Early 78 - FX, FXS
	14	27479-78	SET SCREW, metering rod	74 to Early 78 - FX, FXS
	15	27480-78	CHOKE LEVER	74 to Early 78 - FX, FXS
	16	27481-78	SPRING, throttle slide	74 to Early 78 - FX, FXS
	17	27482-78	SCREW, idle adjustment	74 to Early 78 - FX, FXS
	18	27483-78	BOOT, throttle cable	
	19	27484-78	SLEEVE, carburetor to intake manifold	
	20	27485-78	INTAKE MANIFOLD	
	21	27486-78	GASKET, throttle slide cover	74 to Early 78 - FX, FXS
	22	27487-78	SPRING, idle adjustment screw	
	23	27488-78	BACK PLATE, air filter	
	24	27489-78	RETAINING PLATE, back plate to carburetor (2)	
	25	27490-78	CLAMP, carburetor to intake manifold (2)	
	26	27491-78	BOLT, air filter back plate (3)	
	27	27492-78	THROTTLE CABLE ASSEMBLY	
	28	27493-78	FLOAT BOWL (clear plastic)	
	29	27494-78	GRIP AND SLEEVE, throttle control	
	30	27495-78	LOWER CLAMP, throttle control	
	31	27496-78	METERING ROD, No. 4	
	32	27497-78	METERING ROD, No. 4 - 1	
	33	29036-72	FILTER ELEMENT	74 to Early 78 - FX, FXS
	34	29084-73	COVER, air filter	
	35	56238-62	PLUG, handlebar grip	74 to Early 78 - FX, FXS
	36	56394-74	SPRING, adjusting screw	74 to Early 78 - FX FXS
	37	56395-74	CLAMP, throttle control — upper	
	38	56396-74	FRICTION SPRING, throttle grip	
	39	56397-74	ADJUSTING SCREW	

HOTHAUBAAO

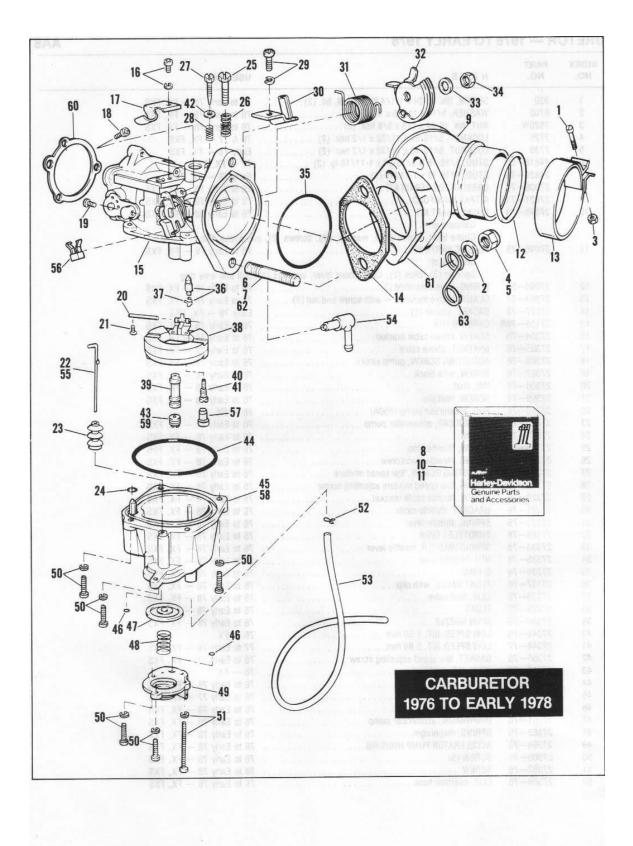
29





CARBURETOR - 1976 TO EARLY 1978

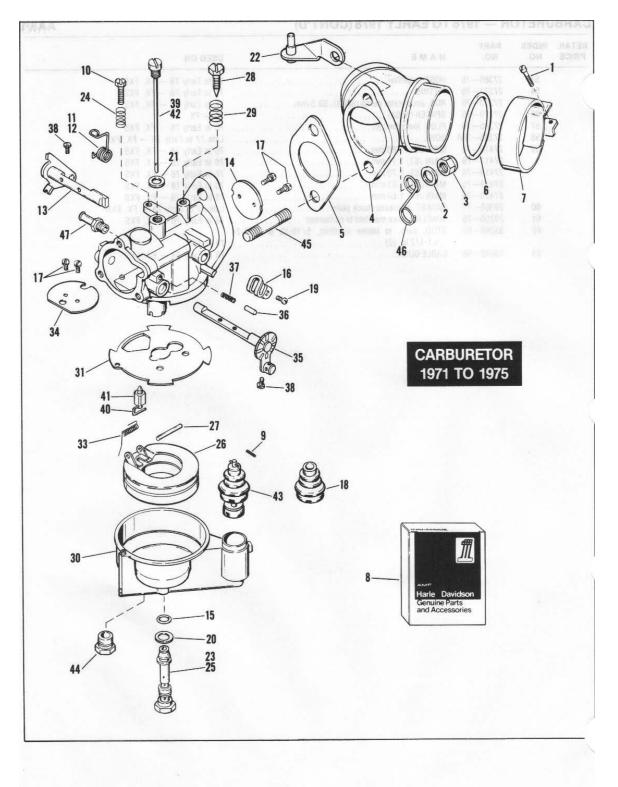
RETAIL	INDEX	PART		
PRICE	NO.	NO.	N A M E USED ON	
	1	930	SCREW, No. 10-24 x 1-1/4 Pozidriv fil. hd. (2)	-11 na
	2	6702	WASHER, 5/16 x 11/16 x 1/16 (2) 76 to Early 78 - FX, FXS	
	3	7620W	NUT, No. 10-24 x 1/8 x 3/8 hex. (2)	
	4	7725	LOCKNUT, 5/16-24 x 11/32 x 1/2 hex. (2)	
	5	7739	LOCKNUT, 5/16-18 x 11/32 x 1/2 hex. (2) Early 78 - FX, FXS	
	6	24818-52	STUD, 5/16-18 & 5/16-24 x 1-11/16 lg. (2)	
	7	24820-78	STUD, 5/16-18 x 1-11/16 (2) Early 78 - FX, FXS	
	8	27006-76	CARBURETOR REPAIR KIT	
	9	27021-71A	INTAKE MANIFOLD	
	10	27045-78	CHOKE SHAFT KIT	
	3	21045-10	Consists of:	
			Choke lever, choke shaft, washer, clip, screws (2), and choke disc	
	11	27046-78	PLASTIC PARTS KIT	
		101010110	Consists of:	
			Springs (3), clips (2), cam, choke lever, washers (2), ball and wire ring	
	12	27060-55	0-RING, intake manifold (2)	
	13	27063-57	CLAMP, intake manifold — with screw and nut (2) 76 to Early 78 — FX, FXS	
	14	27077-78	GASKET, spacer (2)	
	15	27155-76A	CARBURETOR	
	16	27304-76	SCREW, choke cable bracket	
	17	27304-76	PROVET obolio cable	
	18		BRACKET, choke cable	
		27306-76	ADJUSTING SCREW, pump stroke	
	19	27307-76	SCREW, wire block	
	20	27308-76	PIN, float	
	21	27309-76	SCREW, float pin	
	22	27310-76	ROD, accelerator pump (860A)	
	23	27311-76	RUBBER CAP, accelerator pump	
	24	27312-76	0-RING	
	25	27313-76	SCREW, throttle stop	
	26	27314-76	SPRING, throttle stop screw	
	27	27315-76	ADJUSTING SCREW, low speed mixture	
	28	27319-76	SPRING, low speed mixture adjusting screw	
	29	27320-76	SCREW, throttle cable bracket	
	30	27321-76	BRACKET, throttle cable	
	31	27322-76	SPRING, throttle lever	
	32	27328-76	THROTTLE LEVER	
	33	27333-76	SPRING WASHER, throttle lever	
	34	27335-76	NUT, throttle lever	
	35	27336-76	0-RING	
	36	27337-76	FLOAT VALVE, with clip 76 to Early 78 – FX, FXS	
	37	27338-76	CLIP, float valve	
			ELOAT 70 to Early 78 - FX, FXS	
	38	27339-76	FLOAT	
	39	27340-76	MAIN NOZZLE	
	40	27348-76	LOW SPEED JET, 1.00 mm	
	41	27348-77	LOW SPEED JET, 0.88 mm	
	42	27355-76	GASKET, low speed adjusting screw	
	43	27356-76	MAIN JET, 1.85 mm	
	44	27358-76	0-RING, bowl	
	45	27359-76	BOWL	
	46	27360-76	0-RING (2)	
	47	27361-76	DIAPHRAGM, accelerator pump	
	48	27362-76	SPRING, diaphragm	
	49	27364-76	ACCELERATOR PUMP HOUSING	
	50	27366-76	SCREW (5)	
	51	27367-76	SCREW	
	52	27368-76	CLIP, overflow hose	





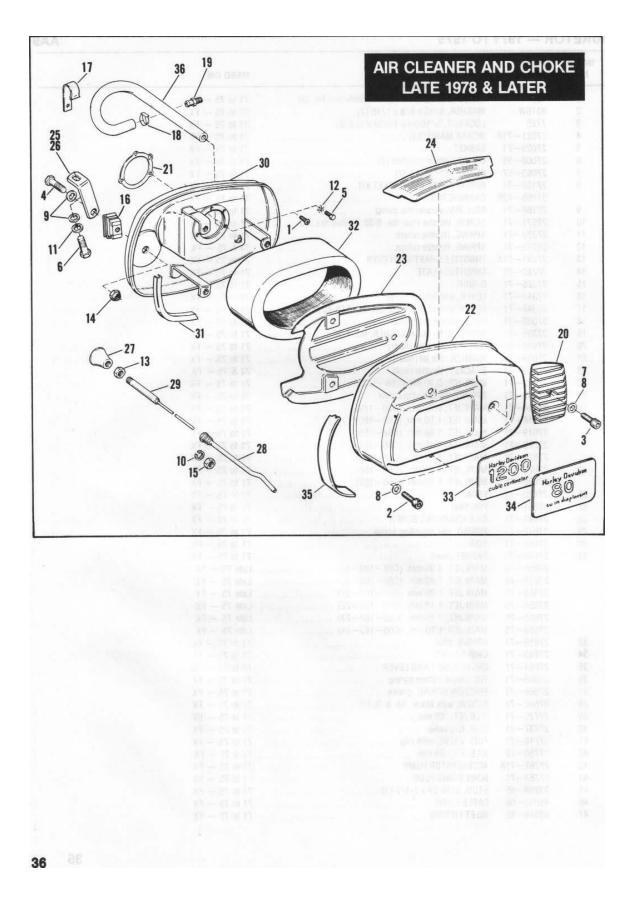
CARBURETOR - 1976 TO EARLY 1978 (CONT'D)

PRICE	INDEX NO.	PART NO.	NAME OTA-S	USED ON
	53	27369-76	HOSE, overflow	76 to Early 78 - FX, FXS
	54	27371-76	FITTING	
1	55	27373-76	ROD, accelerator pump (860B), 59.5 mm.	
	56	27379-76	SPACER (860A)	
	57	27385-76	PLUG, low speed jet	
	58	27395-76A	BOWL	
	59	27416-76	MAIN JET, 1.80 mm	76 to Early 78 - FX, FXS
		27417-76	MAIN JET, 1.75 mm	
		27418-76	MAIN JET, 1.70 mm	
		27419-76	MAIN JET, 1.65 mm	
		27420-76	MAIN JET, 1.60 mm.	
	60	29058-77	GASKET, air cleaner back plate	
	61	29250-78	SPACER, intake manifold to carburetor	
	62	33298-65	STUD, carb. to intake manifold, 5/16-18 & 5/16-24 x 1-1/2 lg. (2)	ILZIN CONTRACTOR
	63	45092-66	CABLE GUIDE	



CARBURETOR - 1971 TO 1975

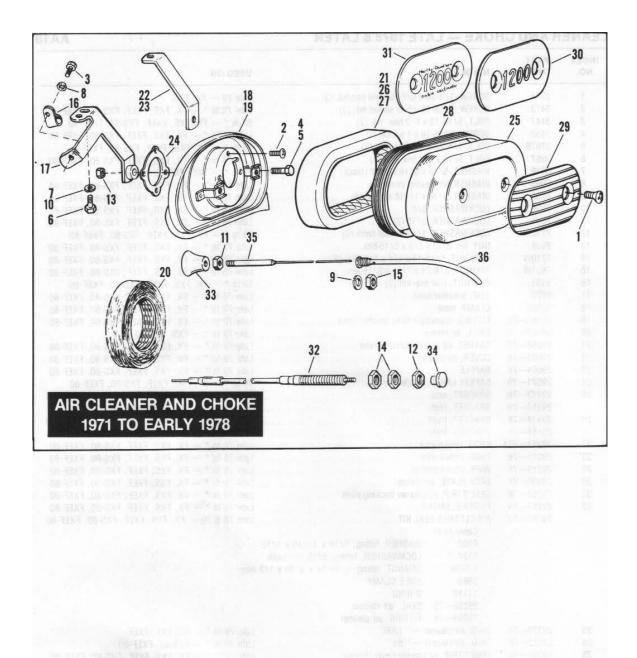
PRICE	INDEX NO.	PART NO.	NAME	USED ON	84.	ų.
	1	930	SCREW, No. 10-24 x 1-1/4 Pozidriv pan hd. (2)	71 to 75 - F	X	141
	2	6316W	WASHER, 5/16 x 5/8 x 1/16 (2)			
	3	7725	LOCKNUT, 5/16-24 x 11/32 x 1/2 (2)			
	4	27021-71A	INTAKE MANIFOLD			
	5	27023-71	GASKET			
	6	27060-55	0-RING, intake manifold (2)	71 to 75 - F	X X	
	7	27063-57	CLAMP ASSEMBLY (2)	71 to 75 - F	N N N N N N N N N N N N N N N N N N N	
	8	27132-71	REPAIR PARTS AND GASKET KIT			
	v	27155-72B	CARBURETOR			
	9	27164-71	ROLL PIN, accelerator pump			
	10	27271-71	SCREW, throttle stop, No. 8-32, slotted hex. hd.			
	11	27272-71				
	12	27272-74	SPRING, throttle return			
			SPRING, throttle return	14 & 15 - F	X	
	13	27281-71A	THROTTLE SHAFT AND LEVER	71 to 75 - F	X	
	14	27282-71	THROTTLE PLATE			
	15	27326-71	0-RING			
	16	27341-71	LEVER, accelerator pump			
	17	27342-71	SCREW WITH LOCKWASHER, No. 1/8-40 (4)			
	18	27389-71	BOOT, accelerator pump	71 to 75 - F	Х	
	19	27396-71	SCREW WITH LOCKWASHER, No. 4-36	71 to 75 - F.	Х	
	20	27403-71	WASHER, main jet (fiber)	71 to 75 - F	X	
	21	27404-71	WASHER, idle jet (fiber)			
	22	27459-74	BRACKET, throttle cable			
	23	27612-71	MAIN JET, 0.90 mm (C66-173)			
	24	27613-71	SPRING, throttle stop screw			
	25	27614-71	MAIN JET, 0.95 mm. (C66—174)			
	20	27618-71	MAIN JET, 1.00 mm. (C66–155)			
		27619-71	MAIN JET, 1.05 mm. (C66–156)			
		27620-71				
		27621-71	MAIN JET, 1.10 mm. (C66—157)	State State The state		
			MAIN JET, 1.15 mm. (C66–143)			
		27622-71	MAIN JET, 1.20 mm. (C66–158)			
	00	27623-71	MAIN JET, 1.25 mm. (C66—159)			
	26	27630-71	FLOAT			
	27	27631-71	PIN, float			
	28	27641-71	IDLE ADJUSTING SCREW	71 to 75 - F)	(
	29	27642-71	SPRING, idle adjusting screw	71 to 75 - F)	(
	30	27645-71	BOWL			
	31	27646-71	GASKET, bowl		(
		27651-75	MAIN JET, 0.95 mm. (C66-183-19)	Late 75 - FX		
		27652-75	MAIN JET, 1.00 mm. (C66-183-20)	Late 75 - FX		
		27653-75	MAIN JET, 1.05 mm. (C66-183-21)			
		27654-75	MAIN JET, 1.10 mm. (C66-183-22)	Late 75 - FX		
		27655-75	MAIN JET, 1.15 mm. (C66-183-23)	Late 75 - FX		
		27656-75	MAIN JET, 1.20 mm. (C66-183-24)			
	33	27659-71	SPRING, float	71 to 75 - FX		
	34	27663-71	CHOKE PLATE	71 to 75 - EX		
	35	27664-71	CHOKE SHAFT AND LEVER	71 to 75 - EV		
	36	27665-71	PIN, choke friction spring	71 to 75 EV		
	37	27666-71				
	38		FRICTION SPRING, choke			
	39	27686—71 27725—71	SCREW, wire block, No. 8-36 (2)			
			IDLE JET, .60 mm.			
	40	27737-71	CLIP, fuel valve	/1 to /5 - FX		
	41	27748-71	FUEL VALVE, with clip	71 to 75 - FX		
	42	27750-72	IDLE JET, .65 mm.	74 & 75 — FX		
	43	27762-71A	ACCELERATOR PUMP			
	44	27763-71	BOWL DRAIN PLUG			
	45	33298-65	STUD, 5/16-24 x 1-1/2 (2)	71 to 75 - FX		
	46	45092-66	CABLE GUIDE	71 to 75 - FX		
	47	63578-52	INLET FITTING			



AIR CLEANER AND CHOKE - LATE 1978 & LATER

RETAIL	INDEX NO.	PART NO.	NAME	USED ON	A
	1	2774	SCREW, 1/4-20 x 5/8 Pozidriv pan hd. (3)	Late 78 - FX, FXS	1
	2	3413	SCREW, 5/16-18 x 5/8 socket hd. (2)		EXEE-80
	3	3447	BOLT, 5/16-18 x 1/2 hex. hd. (2)	80 to * - FX FXS FXFF FXS-80 FXFF	-80
	4	3458	SCREW, 5/16-18 x 1 socket hd.	Late 78 to * - EX EXS EXEE EXS-80	EVEE-80
	5	3767B	BOLT, 1/4-20 x 5/8 hex. hd. (3)		
	6	3987	BOLT, 5/16 x 3/4 hex. hd. (4)		
	7	6046	WASHER, 5/16 x 9/16 x 1/32 (black)		TALI-00
	8	6095	WASHER, air cleaner cover (3)		EVEE 00
	9	6702	WASHER, 5/16 x 11/16 x 1/16 (4)		
	10	7038	LOCKWASHER, 3/8		
	11	7041	LOCKWASHER, 5/16 (2)		
	12	7230			
	13	7608	LOCKWASHER, 1/4 external tooth (3)	19 10 - FX, FXS, FXEF, FXS-80, FXEF	-80
	14	7710W	NUT, No. 8-32 x 1/8 x 5/16 hex.		
		: : : : : : : : : : : : : : : : : :	LOCKNUT, 5/16-18 x 1/4 x 1/2 hex. (2)		
	15	7851W	JAMNUT, 3/8-24 x 7/32 x 9/16 hex.		
	16	8103	CLIP NUT, rear bracket (2)	80 to * - FX, FXS, FXEF, FXS-80, FXEF	-80
	17	9979	CLIP, breather hose	Late 78 to * - FX, FXS, FXEF, FXS-80,	FXEF-80
	18	10020	CLAMP, hose		
	19	25260-78	FITTING, crankcase to air cleaner hose		FXEF-80
	20	29057-78	GRILL, air intake		
	21	29058-77	GASKET, air cleaner to carburetor	Late 78 to * - FX, FXS, FXEF, FXS-80,	FXEF-80
	22	29061-78	COVER, air cleaner	Late 78 to * - FX, FXS, FXEF, FXS-80,	FXEF-80
	23	29064-78	BAFFLE	Late 78 to * - FX, FXS, FXEF, FXS-80,	FXEF-80
	24	29071-79	SAFETY LABEL, air cleaner	79 to * - FX, FXS, FXEF, FXS-80, FXEF	-80
	25	29113-78	BRACKET, rear	Late 78 & 79 - FX, FXS, FXEF, FXS-80,	FXEF-80
		29113-79	BRACKET, rear	80 to * - FX, FXS, FXEF, FXS-80, FXEF	-80
	26	29114-78	BRACKET, front		
		29114-79	BRACKET, front	80 to * - FX, FXS, FXEF, FXS-80, FXEF	-80
	27		KNOB, choke wire	Late 78 to * - FX, FXS, FXEF, FXS-80,	FXEF-80
	28	29215-78	TUBE, choke wire	Late 78 to * - FX, FXS, FXEF, FXS-80, I	FXEF-80
	29	29219-78	WIRE, choke control	Late 78 to * - FX, FXS, FXEF, FXS-80, I	FXEE-80
	30	29239-78	BACK PLATE, air cleaner	Late 78 to * - FX FXS FXFF FXS-80 1	EXEE-80
	31	29252-78	SEAL STRIP, air cleaner backing plate	Late 78 to * - FX FXS FXFF FXS-80 I	EXEE-80
	32	29255-78	FILTER ELEMENT	Late 78 to * - FX FXS FXFF FXS-80 I	EXEE-80
		29256-79	AIR CLEANER SEAL KIT Consists of:	Late 78 & 79 - FX, FXS, FXEF, FXS-80,	FXEF-80
			7127 LOCKWASHER, fitting, 5/16 int. tooth		
			7763W JAMNUT, fitting, 5/16-18 x 3/16 x 1/2 9969 HOSE CLAMP	? hex.	
			11110 O-RING 29252—79 SEAL, air cleaner		
			29253-78 FITTING, air cleaner		
	33	29270-78	TRIM, air cleaner — ''1200''	Late 78 to * - FX, FXS FXFF	
	34	29272-78	TRIM, air cleaner — ''80''	Late 79 to * - FXS-80, FXFF-80	
	35	29299-78	TRIM STRIP, air cleaner cover (black) .		EXEF-80
			NOTE: Hose is sold only in bulk length under the follo		
	36	63500-68	HOSE, 3/8 I.D. x 5/8 O.D. fabric reinforced rubber (25 ft. lg.)		XEF-80

NOTE: Asterisk (*) indicates part is used for latest model year shown on cover. 37

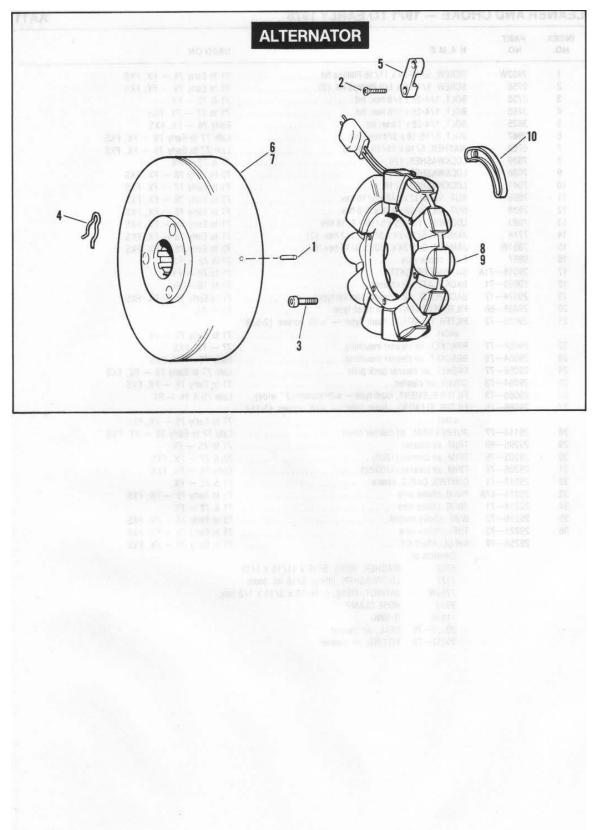


annon mei periora a sont allar 1990 - Di annon a sont allar annon anno

E: Asterior (*) morester part is used for miles model very shown on cos

AIR CLEANER AND CHOKE - 1971 TO EARLY 1978

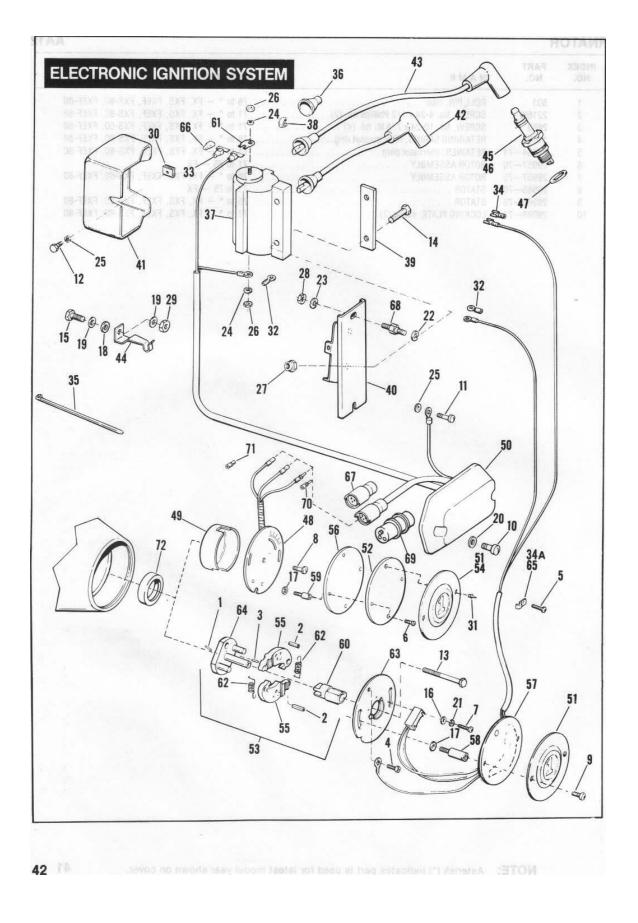
PRICE	INDEX NO.	PART NO.	NAME	USED ON
	1	2402W	SCREW, 5/16-24 x 11/16 Phillips hd	71 to Early 78 — FX, FXS
	2	2758	SCREW, 1/4-20 x 1/2 Phillips hd. (3)	
	3	3738	BOLT, 1/4-28 x 5/8 hex. hd.	
	4	3765	BOLT, 1/4-28 x 5/8 hex. hd	71 to 77 - FX, FXS
	5	3825	BOLT, 1/4-28 x 1 hex. hd	
	6	3987	BOLT, 5/16-18 x 3/4 hex. hd	
	7	6702	WASHER, 5/16 x 11/16 x 1/16	Late 77 to Early 78 - FX, FXS
	8	7036	LOCKWASHER, 1/4	
	9	7038	LOCKWASHER, 3/8	
	10	7041	LOCKWASHER, 5/16	
	11	7608	NUT, No. 8-32 x 1/8 x 5/16 hex.	73 to Early 78 $-$ FX FXS
	12	7638	NUT, No. 10-32 x 1/8 x 3/8 hex.	
	13	7683	LOCKNUT, 1/4-28 x 5/16 x 7/16 hex.	71 to Early 78 - EX EXS
	14	7744	JAMNUT, 5/16-24 x 3/16 x 1/2 hex. (2)	
	15	7851W	JAMNUT, 3/8-24 x 7/32 x 9/16 hex. hd.	
	16	9957	CLIP, choke wire	
	17	29018-71A	SUPPORT BRACKET	
	18	29020-71	BACK PLATE, air cleaner	
	19	29024-77	BACK PLATE, air cleaner (snorkel type)	
	20	29036-66	FILTER ELEMENT, wire mesh type	
	21	29036-72	FILTER ELEMENT, foam type - with screen (2-5/8"	
	00	00054 77	wide)	
	22	29054-77	BRACKET, air cleaner mounting	
	28	29054-78	BRACKET, air cleaner mounting	
	24	29058-77	GASKET, air cleaner back plate	Late 77 to Early 78 - FX, FXS
	25	29084-73	COVER, air cleaner.	
	26	29086-73	FILTER ELEMENT, foam type — with screen (3" wide)	Late 75 & 76 - FX
	27	29086-75	FILTER ELEMENT, foam type - with screen (3-1/2"	77 to 5-th 70 EV EV0
	28	29144-77	wide)	// TO Early /8 - FX, FXS
			RUBBER SEAL, air cleaner cover	
	29 30	29205-69	TRIM, air cleaner	
	31	29205-76 29206-78	TRIM, air cleaner (1200)	76 & 77 - FX, FXS
	32	29200-78	TRIM, air cleaner (1200 cc)	
	33		CONTROL CABLE, choke	/1 & /2 - FX
	33	29214-67A	KNOB, choke wire	
		29214-71	KNOB, choke wire	
	35	29216-72	WIRE, choke control	
	36	29221-73	TUBE, choke wire	
		29256-79	AIR CLEANER KIT Consists of:	71 to Early 78 - FX, FXS
			6702 WASHER, fitting, 5/16 x 11/16 x 1/16	
			7127 LOCKWASHER, fitting, 5/16 int. tooth	
			7763W JAMNUT, fitting, 5/16-18 x 3/16 x 1/2	hex.
			9969 HOSE CLAMP	
			11110 O-RING	
			29252-79 SEAL, air cleaner	
			29257-79 FITTING, air cleaner	



ALTERNATOR

RICE	INDEX NO.	PART NO.	NAME			USED ON		
	1 2 3 4 5 6 7 8 9 10	603 2216W 2653 11084 29954-71 29957-70 29957-75 29965-70 29965-75 29988-73	SCREW, No. 4- SCREW, No. 10 RETAINING SPF RETAINER, alte ROTOR ASSEM ROTOR ASSEM STATOR STATOR	24 x 1/2 Phillips h I-24 x 7/8 fil. hd. i NG, rotor magnet rnator plug BLY BLY	ıd. (2) (4) t ring	 76 to * - FX, FXS	, FXEF, FXEF, FXEF, FXEF, FXEF,	FXS-80, FXEF-80 FXS-80, FXEF-80 FXS-80, FXEF-80 FXS-80, FXEF-80 FXS-80, FXEF-80 FXS-80, FXEF-80
			THE V					
				100				
		12						
			10 martin					
	2 [[
			1					

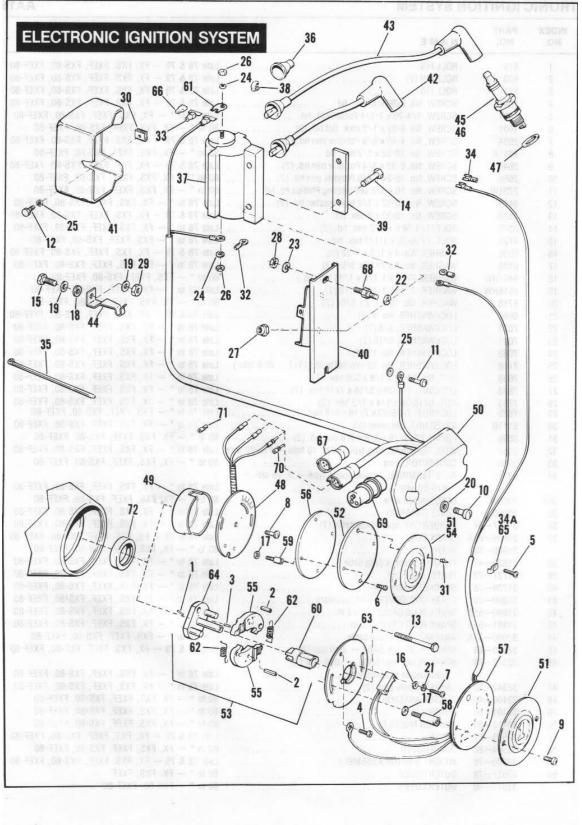
NOTE: Asterisk (*) indicates part is used for latest model year shown on cover. 41




ELECTRONIC IGNITION SYSTEM

PRICE	INDEX NO.	PART NO.	NAME	USED ON
	1	615	ROLL PIN	Late 78 & 79 - FX, FXS, FXEF, FXS-80, FXEF-80
	2	620	ROLL PIN (2)	Late 78 & 79 - FX, FXS, FXEF, FXS-80, FXEF-80
	3	623	ROLL PIN	Late 78 & 79 - FX, FXS, FXEF, FXS-80, FXEF-80
	4	1047	SCREW, No. 8-36 x 1/4 fil. hd	Late 78 & 79 - FX, FXS, FXEF, FXS-80, FXEF-80
	5	1301	SCREW, 1/4-20 x 1-1/4 Pozidriv fil. hd	Late 78 to * - FX, FXS, FXEF, FXS-80, FXEF-80
	6	1601	SCREW, No. 8-32 x 1/2 ctsk. flat hd. (2)	
	7	2554	SCREW, No. 4-40 x 5/8 Pozidriv pan hd. (2)	Late 78 & 79 - FX, FXS, FXEF, FXS-80, FXEF-80
	8	2611A		
	9	2646	SCREW, No. 8-32 x 3/4 Pozidriv pan hd. (2)	
	10	2659	SCREW, No. 10-24 x 7/8 Pozidriv pan hd. (2)	
	11	2731W	SCREW, No. 10 x 3/8 self tapping Phillips rd. hd.	
	12	3473	SCREW, No. 10-32 x 1/2 hex. washer hd. (2)	
			SCREW, No. 10-32 x 1/2 liex. washer hd. (2)	
	13	3570	BOLT, 1/4-28 x 1-1/2 hex. hd. (2)	
	14	3842	BULI, 1/4-28 X 1-1/2 Hex. Hu. (2)	Late 70 to * EVE EVE EVE 00 EVEE 00
	15	4726	BOLT, 7/16-20 x 1-1/2 hex. hd.	
	16	6006	WASHER, No. 4 x 1/4 x 1/32 (2)	
	17	6192	WASHER, No. 8 x 7/16 x 3/64 (2)	
	18	6497HW	WASHER, 7/16 x 1-1/8 x 1/16 (as req.)	
	19	6516HW	WASHER, 7/16 x 1-1/8 x 1/8 (2)	
	20	6716	WASHER, No. 10 x 1/2 x 3/64 (2)	80 to * - FX, FXS, FXEF, FXS-80, FXEF-80
	21	6969	LOCKWASHER, No. 4 (2)	Late 78 & 79 - FX, FXS, FXEF, FXS-80, FXEF-80
	22	7038	LOCKWASHER, 3/8 (2)	Late 78 to * - FX, FXS, FXEF, FXS-80, FXEF-80
	23	7041	LOCKWASHER, 5/16 (2)	Late 78 to * - FX, FXS, FXEF, FXS-80, FXEF-80
	24	7069	LOCKWASHER, No. 10 (2)	Late 78 to * - FX, FXS, FXEF, FXS-80, FXEF-80
	25	7118	LOCKWASHER, No. 10 internal tooth (2) (3 - 80 & later) .	
	26	7638	NUT, No. 10-32 x 1/8 x 3/8 hex. (2)	
	27	7683	LOCKNUT, 1/4-28 x 5/16 x 7/16 hex. (2)	Late 78 to * - FX FXS FXEF FXS-80 FXFF-80
	28	7753	NUT, 5/16-24 x 1/4 x 1/2 hex. (2)	Late 78 to * - FY FYS FYEF FYS-80 FYFE-80
	29	7825	LOCKNUT, 7/16-20 x 7/16 x 5/8 hex.	Late 78 to * - FXS, FXEF, FXS-80, FXEF-80
	30	8115B	SPEED NUT, coil cover (2)	Late 78 to * - FX FXS FXFE FXS-80 FXFE-80
			POP RIVET, 3/16 x 3/8 x 3/8 dia. hd. (2)	
	31	8699	WIRE TERMINAL, ring type — No. 10 hole — #16-22 wire	Lote 79 to * _ EV EVE EVEE EVE. 90 EVEE. 90
	32	9857		
	33	9900	CONNECTOR, wire	00 10 - FX, FX5, FXEF, FX5-00, FXEF-00
	34	9931	WIRE TERMINAL, female spade type - 3/16 slot -	
			#16-20 wire	
	34A	9965W	CLIP, ignition wire	80 to * - FX, FXS, FXEF, FXS-80, FXEF-80
	35	10006	CABLE STRAP (3)	Late 78 to * - FX, FXS, FXEF, FXS-80, FXEF-80
	36	31607-64	RUBBER CAP, spark plug cable (2)	
	37	31609-65A	SPARK COIL	Late 78 & 79 - FX, FXS, FXEF, FXS-80, FXEF-80
		31609-80	SPARK COIL	80 to * - FX, FXS, FXEF, FXS-80, FXEF-80
	38	31620-47	TERMINAL, spark plug cable (2)	Late 78 to * - FX, FXS, FXEF, FXS-80, FXEF-80
	39	31727-72	PLATE, spark coil	
	40	31728-78	BRACKET, spark coil	
	41	31800-78	SPARK COIL COVER, with hardware	Late 78 to * - FX FXS FXFF FXS-80 FXFF-80
	42	31980-65B	SPARK PLUG CABLE, 5-1/2 in.	
			SPARK PLUG CABLE, 16 in.	
	43	31981-65B	BRACKET, spark plug cable	
	44	32000-37A	CRACKET, Spark plug cable	Late 70 8 70 EV EVE EVE EVE 00 EVE 00
	45	32310-78	SPARK PLUG, No. 5A6A — .040 gap (2)	Late 10 & 19 - FA, FAS, FAEF, FAS-00, FAEF-00
	46	32312-78	SPARK PLUG, No. 5R6A — .040 gap (2) (radio noise suppression)	Late 78 to * - FX, FXS, FXEF, FXS-80, FXEF-80
	47	32342-58	GASKET, spark plug (2)	Late 78 to * - FX, FXS, FXEF, FXS-80, FXEF-80
	48	32400-80	SENSOR ASSEMBLY	
	49	32401-80	ROTOR	
	50	32412-80	IGNITION MODULE	80 to * - FX, FXS, FXEF, FXS-80, FXEF-80
	51	32503-77	COVER	Late 78 & 79 - FX, FXS, FXEF, FXS-80, FXEF-80
	52	32504-80	INNER COVER	80 to * - FX, FXS, FXEF, FXS-80, FXEF-80
	53	32505-78	WEIGHT & ROTOR ASSEMBLY	
	54	32511-78	OUTER COVER	
		32511-80	OUTER COVER	

NOTE: Asterisk (*) indicates part is used for latest model year shown on cover. 43






ELECTRONIC IGNITION SYSTEM (CONT'D)

RETAIL PRICE	INDEX NO.	PART NO.	NAME	USED ON
	55	32522-70	WEIGHT (2)	Late 78 & 79 - FX, FXS, FXEF, FXS-80, FXEF-80
	56	32591-80	GASKET, cover	80 to * - FX, FXS, FXEF, FXS-80, FXEF-80
	57	32598-78	IGNITION MODULE ASSEMBLY	Late 78 & 79 - FX, FXS, FXEF, FXS-80, FXEF-80
	58	32601-78	SCREW, timer plate (2)	Late 78 & 79 - FX, FXS, FXEF, FXS-80, FXEF-80
	59	32601-80	STUD, timer plate (2)	80 to * - FX, FXS, FXEF, FXS-80, FXEF-80
	60	32602-78	TRIGGER ROTOR	Late 78 & 79 - FX, FXS, FXEF, FXS-80, FXEF-80
	61	32604-78	TERMINAL ADAPTER, spark coil (for tachometer)	Late 78 to * - FX, FXS, FXEF, FXS-80, FXEF-80
	62	32605-70	SPRING, weight (2)	Late 78 & 79 - FX, FXS, FXEF, FXS-80, FXEF-80
		32609-78	ELECTRONIC IGNITION KIT	71 to Early 78 - FX, FXS
	63	32610-78	PLATE, timer	Late 78 & 79 - FX, FXS, FXEF, FXS-80, FXEF-80
	64	32629-70	SHAFT AND PLATE	Late 78 & 79 - FX, FXS, FXEF, FXS-80, FXEF-80
	65	56609-52	CLAMP, ignition wire	Late 78 & 79 - FX, FXS, FXEF, FXS-80, FXEF-80
	66	71774-77	INSULATOR, female spade terminal	Late 78 to * - FX, FXS, FXEF, FXS-80, FXEF-80
	67	72051-77	CONNECTOR, pin and socket	80 to * - FX, FXS, FXEF, FXS-80, FXEF-80
	68	72341-56A	STUD, spark coil bracket to frame (2)	Late 78 to * - FX, FXS, FXEF, FXS-80, FXEF-80
	69	74521-77	CONNECTOR, 2 socket - 1 pin	80 to * - FX, FXS, FXEF, FXS-80, FXEF-80
	70	74536-77	PIN, ignition module (2)	80 to * - FX, FXS, FXEF, FXS-80, FXEF-80
	71	74539-77	SOCKET, ignition module (2)	
	72	83162-51	SEAL	Late 78 to * - FX, FXS, FXEF, FXS-80, FXEF-80

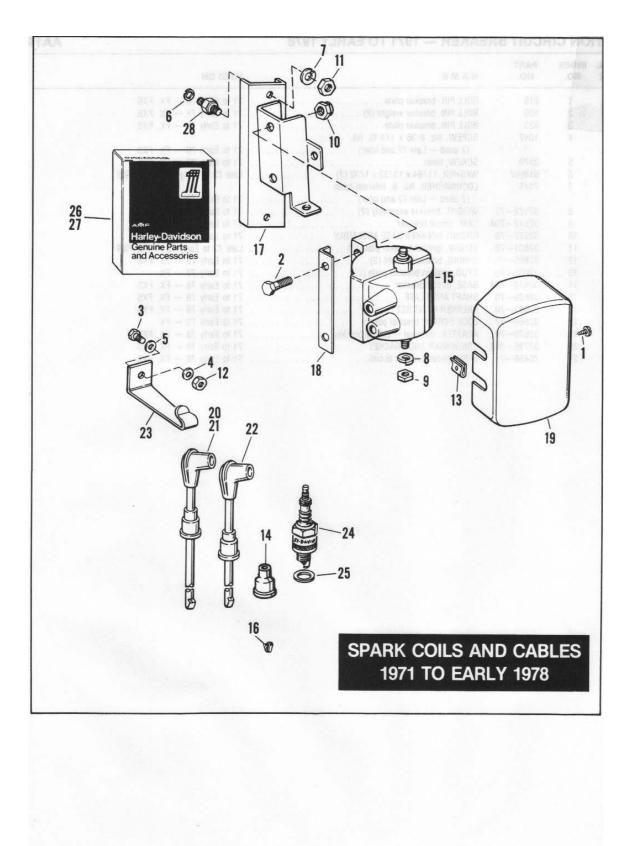
NOTE: Asterisk (*) indicates part is used for latest model year shown on cover.

AA13a



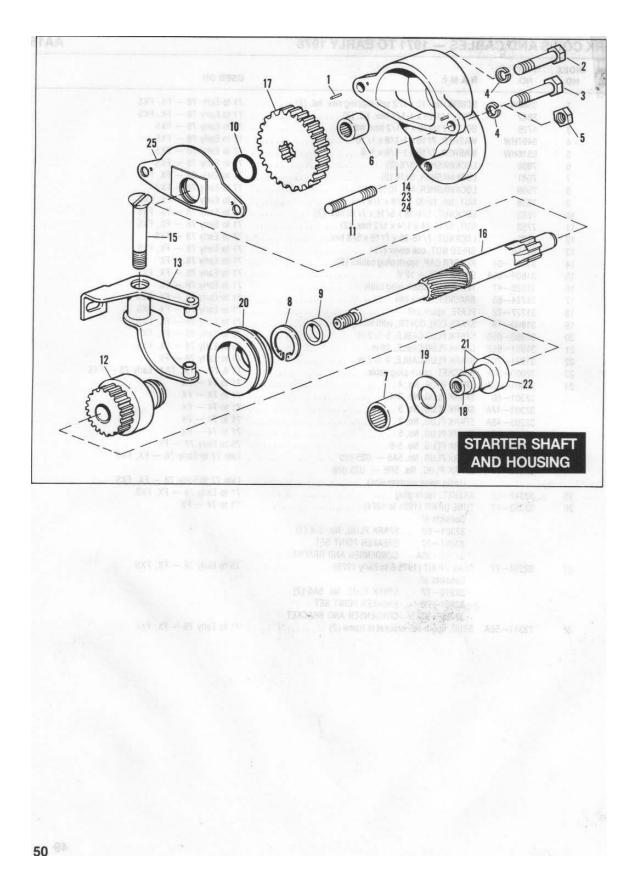
GNITION CIRCUIT BREAKER - 1971 TO EARLY 1978

RETAIL	INDEX NO.	PART NO.	NAME	USED ON	
-	1	615	ROLL PIN, breaker plate	71 to Early 78 - FX, FXS	
	2	620	ROLL PIN, breaker weight (2)	71 to Early 78 - FX, FXS	
	3	623	ROLL PIN, breaker plate		
	4	1047	SCREW, No. 8-36 x 1/4 fil. hd. (2 used — Late 72 and later)	71 to Early 78 - FX, FXS	
	5	3570	SCREW, timer		
	6	6189W	WASHER, 11/64 x 13/32 x 1/32 (2)		
	7	7115	LOCKWASHER, No. 8, internal tooth		
			(2 used – Late 72 and later)		
	8	32522-70	WEIGHT, breaker assembly (2)		
	9	32542-70A	CAM, circuit breaker	71 to Early 78 - FX, FXS	27
	10	32577-70	CIRCUIT BREAKER BASE ASSEMBLY	71 to Early 78 - FX, FXS	
	11	32601-78	SCREW, ignition breaker plate (2)	Late 72 to Early 78 - FX, FXS	
	12	32605-70	SPRING, breaker weight (2)	71 to Early 78 - FX, FXS	
	13	32608-70	STUD, ignition breaker plate (2)	71 to Early 72 - FX	
	14	32618-70A	BASE, circuit breaker	71 to Early 78 - FX, FXS	
	15	32629-70	SHAFT AND PLATE	71 to Early 78 - FX, FXS	
	17	32661-70	BREAKER POINT SET	71 to Early 78 - FX, FXS	
	18	32669-47	LOCK SCREW, breaker points	71 to Early 72 - FX	
	19	32670-70	ADAPTER, terminal — circuit breaker		
	20	32726-30A			
	21	70456-73			



SPARK COILS AND CABLES - 1971 TO EARLY 1978

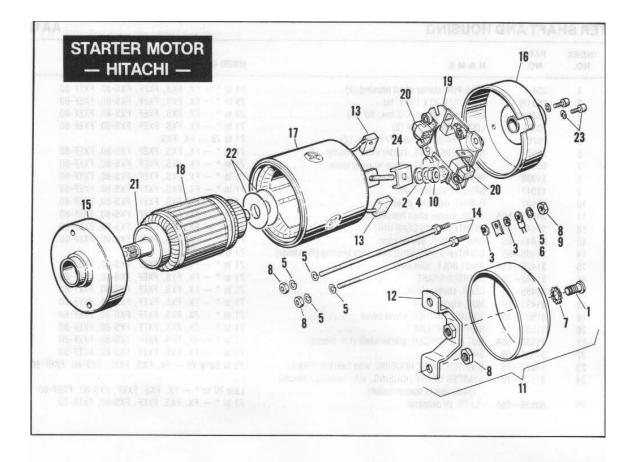
PRICE	INDEX NO.	PART NO.	NAME	USED ON
	1	3566W	SCREW, No. 10 x 1/2 self-tapping hex. hd. (2)	71 to Early 78 - FX, FXS
	2	3842	BOLT, 1/4-28 x 1-1/2 hex. hd. (2)	71 to Early 78 - FX, FXS
	3	4726	BOLT. 7/16-20 x 1-1/2 hex. hd.	77 to Early 78 — FXS
	4	6497HW	WASHER, 7/16 x 1-1/8 x 1/16	77 to Early 78 - FXS
	5	6516HW	WASHER, 7/16 x 1-1/8 x 1/8	77 to Early 78 - FXS
	6	7038	LOCKWASHER, 3/8 (2)	77 to Early 78 - FXS
	7	7041	LOCKWASHER, 5/16 (2)	71 to Early 78 - FX, FXS
	8	7069	LOCKWASHER, No. 10 (2)	77 to Early 78 - FXS
	9	7638	NUT, No. 10-32 x 1/8 x 3/8 hex.	71 to Early 78 - FX, FXS
	10	7683	LOCKNUT, 1/4-28 x 5/16 x 7/16 hex. (2)	71 to Early 78 - FX, FXS
	11	7753	NUT, 5/16-24 x 1/4 x 1/2 hex. (2)	71 to Early 78 - FX, FXS
	12	7825	LOCKNUT, 7/16-20 x 7/16 x 5/8 hex.	77 to Early 78 - FXS
	13	8115B	SPEED NUT, coll cover (2)	71 to Early 78 - FX, FXS
	14	31607-64	RUBBER CAP, spark plug cables (2)	71 to Early 78 - FX
	15	31609-65A	SPARK COIL — 12 V.	
	16	31620-47	TERMINAL, spark plug cable	71 to Early 78 - FX
	17	31724-65	BRACKET, spark coil	
		31727-72	PLATE, spark coil	71 to Early 78 - FX, FXS
	18	The second s	SPARK COIL COVER, with fittings	
	19	31800-78 31980-65B	SPARK PLUG CABLE, 5-1/2 in.	
	20 21	31980—05B	SPARK PLUG CABLE, 16 in.	75 to Early 78 - FX, FXS
	21	31991-74A	SPARK PLUG CABLE, 9-1/2 in.	71 to Early 78 - FX
		32000-37A	BRACKET, spark plug cable	71 & 72 - FX; 77 to Early 78 - FXS
	23	32301-47A	SPARK PLUG, No. 4	
	24	32301-47A	SPARK PLUG, No. 3-4	
		32301-00 32303-47A	SPARK PLUG, No. 3	71 to 74 - FX
		32305-48A	SPARK PLUG, No. 2	71 to 74 - FX
			SPARK PLUG, No. 5	71 to 74 - FX
		32307-58	SPARK PLUG, No. 5-6	75 to Farly 77 - FX
		32309-69	SPARK PLUG, No. 5A6 — .025 gap	Late 77 to Farly 78 - FX, FXS
		32310-77	SPARK PLUG, No. 5R6 — .025 gap	care in to carry i of this internet
		32312-77	(radio noise suppression).	Late 77 to Early 78 - FX, FXS
	or	20240 50	GASKET, spark plug	71 to Early 78 - FX, FXS
	25	32342-58	TUNE UP KIT (1971 to 1974)	71 to 74 - FX
	26	32353—77	Consists of:	
			32301—60 SPARK PLUG, No. 3-4 (2)	
			32661—70 BREAKER POINT SET 32726—30A CONDENSER AND BRACKET	
	27	32354-77	TUNE UP KIT (1975 & to Early 1978)	75 to Early 78 - FX, FXS
			32310-77 SPARK PLUG, No. 5A6 (2) 32661-70 BREAKER POINT SET	
			32726-30A CONDENSER AND BRACKET	71 to Early 78 - FY FYS
	28	72341-56A	STUD, spark coil bracket to frame (2)	11 to Larly 10 - 1X, 1X0




STARTER SHAFT AND HOUSING

RETAIL PRICE	INDEX NO.	PART NO.	NAME	USED ON
	1	334	ROLL PIN, starter shaft housing (2)	71 to * - FX, FXS, FXEF, FXS-80, FXEF-80
	2	2551W	BOLT, 1/4-20 x 1 hex. hd.	79 to * - FX, FXS, FXEF, FXS-80, FXEF-80
	3	2872W	BOLT, 1/4-20 x 1-1/2 hex. hd. (2)	79 to * - FX, FXS, FXEF, FXS-80, FXEF-80
	4	7036	LOCKWASHER, 1/4 (2)	71 to * - FX, FXS, FXEF, FXS-80, FXEF-80
	5	7676	NUT, 1/4-28 x 3/16 x 7/16 hex. (2)	71 to 78 - FX, FXS
	6	9062	NEEDLE BEARING, starter shaft housing	
	7	9063	NEEDLE BEARING, chain housing cover	71 to * - FX, FXS, FXEF, FXS-80, FXEF-80
	8	11039	RETAINING RING, shifter collar	
	9	11041	SPACER, starter shaft	71 to * - FX, FXS, FXEF, FXS-80, FXEF-80
	10	11101	O-RING, deflector plate	
	11	24811-59A	STUD, starter shaft housing (2)	71 to * - FX, FXS, FXEF, FXS-80, FXEF-80
	12	31443-65A	STARTER DRIVE GEAR UNIT	
	13	31445-65	SHIFT LEVER, starter gear	71 to * - FX, FXS, FXEF, FXS-80, FXEF-80
	14	31465-65	STARTER SHAFT HOUSING, with bearing (Prestolite)	
	15	31478-65A	PIVOT BOLT, shift lever	
	16	31482-70	STARTER SHAFT	71 to * - FX, FXS, FXEF, FXS-80, FXEF-80
	17	31485-65	GEAR, starter shaft	71 to * - FX, FXS, FXEF, FXS-80, FXEF-80
	18	31493-67	NUT, starter shaft	71 to * - FX, FXS, FXEF, FXS-80, FXEF-80
	19	31502-65	THRUST WASHER, chain cover	71 to * - FX, FXS, FXEF, FXS-80, FXEF-80
	20	31503-70	SHIFTER COLLAR	
	21	31530-65A	NUT AND SPACER, starter shaft (I.h. thread)	71 to * - FX, FXS, FXEF, FXS-80, FXEF-80
	22	31531-69	SPACER	71 to * - FX, FXS, FXEF, FXS-80, FXEF-80
	23	31572-73	STARTER SHAFT HOUSING, with bearing (Hitachi)	
	24	31572-79	STARTER SHAFT HOUSING, with bearing (Hitachi)	Control Bart A Mark Control Control Control Control Control Control
			(plate shifter transmission)	
	25	60516-65A	PLATE, oil deflector	71 to * - FX, FXS, FXEF, FXS-80, FXEF-80

NOTE: Asterisk (*) indicates part is used for latest model year shown on cover.

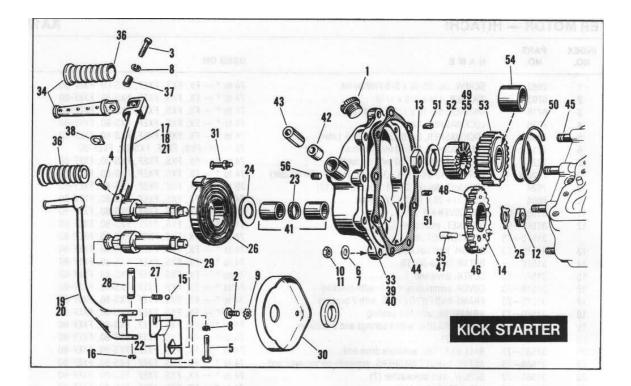




STARTER MOTOR — HITACHI

RETAIL	INDEX NO.	PART NO.	NAME	USED ON
-	1	2682	SCREW, No. 10-32 x 3/8 Phillips hd.	74 to * - FX, FXS, FXEF, FXS-80, FXEF-80
	2	6703	WASHER, 1/4 x 5/8 x 1/16	74 to * - FX, FXS, FXEF, FXS-80, FXEF-80
	3	6716	WASHER, No. 10 x 1/2 x 3/64 (2)	
	4	7036	LOCKWASHER, 1/4	74 to * - FX, FXS, FXEF, FXS-80, FXEF-80
	5	7069	LOCKWASHER, 3/16 (5) (4 - 79 & Later)	74 to * - FX, FXS, FXEF, FXS-80, FXEF-80
	6	7118	LOCKWASHER, No. 10 internal tooth	79 — FX, FXS, FXEF, FXS-80, FXEF-80
	7	7220	LOCKWASHER, No. 10 external tooth	74 to * - FX, FXS, FXEF, FXS-80, FXEF-80
	8	7620W	NUT, No. 10-24 x 1/8 x 3/8 hex. (5) (4 - 79 & Later)	74 to * - FX, FXS, FXEF, FXS-80, FXEF-80
	9	7624	LOCKNUT, No. 10-24 x 1/4 x 3/8 hex. (2)	79 to * - FX, FXS, FXEF, FXS-80, FXEF-80
	10	7688	NUT, 1/4-20 x 7/32 x 7/16 hex	
	11	31565-67	END COVER KIT	74 to * - FX, FXS, FXEF, FXS-80, FXEF-80
	12	31568-67	BRACKET, end cover	74 to * - FX, FXS, FXEF, FXS-80, FXEF-80
		31570-73	STARTER MOTOR	74 to * - FX, FXS, FXEF, FXS-80, FXEF-80
	13	31575-73	BRUSH, field coil mounted (2)	74 to * - FX, FXS, FXEF, FXS-80, FXEF-80
	14	31576-73	SET OF THRU-BOLTS	74 to * - FX, FXS, FXEF, FXS-80, FXEF-80
	15	31577-73	COVER, drive end	74 to * - FX, FXS, FXEF, FXS-80, FXEF-80
	16	31578-73	COVER, commutator end — with bushing	74 to * - FX, FXS, FXEF, FXS-80, FXEF-80
	17	31579-73	FRAME AND FIELD COILS, with 2 brushes	74 to * - FX, FXS, FXEF, FXS-80, FXEF-80
	18	31580-73	ARMATURE, with ball bearing	74 to * - FX, FXS, FXEF, FXS-80, FXEF-80
	19	31581-73	BRUSH HOLDER, with 4 springs and 2 brushes	74 to * - FX, FXS, FXEF, FXS-80, FXEF-80
	20	31582-73	BRUSH (2)	74 to * - FX, FXS, FXEF, FXS-80, FXEF-80
	21	31583-73	BALL BEARING, armature drive end	74 to * - FX, FXS, FXEF, FXS-80, FXEF-80
	22	31584-73	SET OF THRUST WASHERS, armature commutator end	74 to * - FX, FXS, FXEF, FXS-80, FXEF-80
	23	31585-73	SCREW, with lockwasher (2)	74 to * - FX, FXS, FXEF, FXS-80, FXEF-80
	24	31586-73	INSULATOR, terminal	74 to * - FX, FXS, FXEF, FXS-80, FXEF-80
		33217-73	ELECTRIC START CONVERSION KIT	

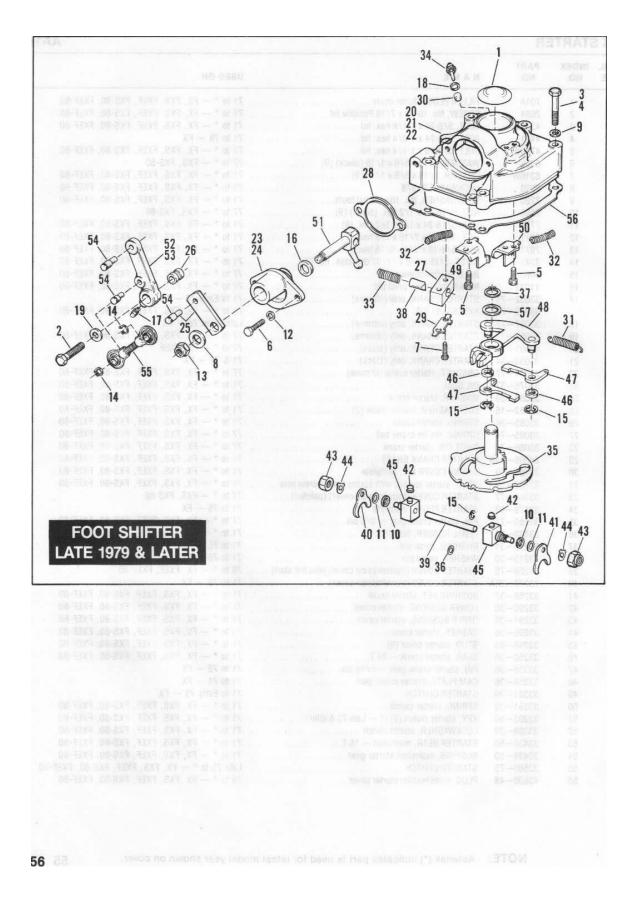
NOTE: Asterisk (*) indicates part is used for latest model year shown on cover.



KICK STARTER

RETAIL	INDEX NO.	PART NO.	NAME	USED ON
	1	701A	FILLER PLUG, starter cover	
	2	2664	SCREW, No. 10-24 x 7/16 Pozidriv hd	71 to * - FX, FXS, FXEF, FXS-80, FXEF-80
	3	4336W	BOLT, 3/8-24 x 1-1/8 hex. hd	71 to * - FX, FXS, FXEF, FXS-80, FXEF-80
	4	4411	BOI T. 3/8-24 x 1-3/4 hex. hd.	71 to 76 — FX
	5	4716W	BOLT, 3/8-16 x 1-1/4 hex. hd.	77 to * - FX, FXS, FXEF, FXS-80, FXEF-80
	6	6002	WASHER, 5/16 x 5/8 x 1/16 (black) (9)	77 to * - FXS, FXS-80
	7	6316W	WASHER, 5/16 x 5/8 x 1/16 (9)	71 to * - FX, FXS, FXEF, FXS-80, FXEF-80
	8	7038	LOCKWASHER, 3/8	71 to * - FX, FXS, FXEF, FXS-80, FXEF-80
	9	7220	LOCKWASHER, No. 10 external tooth	71 to * - FX FXS FXEF, FXS-80, FXEF-80
			NUT, 5/16-24 x 1/2 hex. (black) (9)	77 to * - FXS FXS-80
	10	7509	NUT, 5/16-24 x 1/2 hex. (black) (5)	71 to * - FX FXS FXFF FXS-80 FXFF-80
	11	7753	NUT, 5/10-24 X 1/4 X 1/2 Hex. (9)	71 to * - FX, FXS, FXEF, FXS-80, FXEF-80
	12	7911	NUT, 1/2-20 x 7/16 x 7/8 hex	71 LU - FA, FAS, FAEF, FAS-00, FAEF-00
	13	7977	NUT, 5/8-18 x 1/4 x 9/16 hex	71 to * - FX, FXS, FXEF, FXS-80, FXEF-80
	14	8241	RIVET, 3/16 x 5/8 x 11/32 dia. ctsk. hd. (3)	71 to * - FX, FXS, FXEF, FXS-80, FXEF-80
	15	8860	BALL, starter crank pedal	
	16	11031	RETAINING RING, pivot pin	77 to * - FX, FXS, FXEF, FXS-80, FXEF-80
	17	33052-71	STARTER CRANK, only (chrome)	71 to Early 72 - FX
		33055-78A	KICK START KIT	
	18	33057-72	STARTER CRANK, only (chrome)	
	19	33057-77	STARTER CRANK, only (chrome)	
		33061-77	STARTER CRANK, only (black)	77 to * - FX FXFF
	20		STARTER CRANK, only (black)	71 & 72 - FY
	21	33068-54	STARTER CRAINK, OILY (DIACK)	77 to * - FX, FXS, FXEF, FXS-80, FXEF-80
	22	33074-77	BRACKET, starter crank (chrome)	
	23	33076-37	OIL SEAL	71 to - FX, FXS, FXEF, FXS-00, FXEF-00
	24	33080-36	WASHER, starter crank	/1 to * - FX, FXS, FXEF, FXS-80, FXEF-80
	25	33082-16	LOCKWASHER, starter crank (2)	71 to * - FX, FXS, FXEF, FXS-80, FXEF-80
	26	33085-36	SPRING, starter crank	71 to * - FX, FXS, FXEF, FXS-80, FXEF-80
	27	33085-74	SPRING, starter crank ball	77 to * - FX, FXS, FXEF, FXS-80, FXEF-80
	28	33086-74	PIVOT PIN, starter crank	77 to * - FX, FXS, FXEF, FXS-80, FXEF-80
	29	33096-54B	STARTER CRANK SHAFT	71 to * - FX, FXS, FXEF, FXS-80, FXEF-80
	30	33150-59	SPRING COVER KIT, complete	71 to * - FX, FXS, FXEF, FXS-80, FXEF-80
	31	33152-59	STUD, starter spring, with spring cover screw hole	71 to * - FX, FXS, FXEF, FXS-80, FXEF-80
	33	33160-77	STARTER COVER (transmission cover) (painted)	
			STARTER PEDAL, complete	
	34	33178-63	PIN, starter crank gear — 3/8 dia.	
	35		PEDAL RUBBER, black	71 to * EV EVE EVE EVE 00 EVEE 00
	36	33189-63	PEDAL RUBBER, DIACK	71 10 - FA, FAS, FAEF, FAS-00, FAEF-00
	37	33213-31	BUSHING, pedal pin	71 to 76 - FX
	38	33215-30	WASHER, pedal pin	/1 to /6 - FX
	39	33268-78	STARTER COVER (transmission cover) (electric start)	78 to * - FX, FXEF, FXEF-80
	40	33277-36A	STARTER COVER (transmission cover)	71 to 78 - FX
	41	33288-37	BUSHING SET, starter crank	71 to * - FX, FXS, FXEF, FXS-80, FXEF-80
	42	33290-38	LOWER BUSHING, starter cover	71 to * - FX, FXS, FXEF, FXS-80, FXEF-80
	43	33291-36	UPPER BUSHING, starter cover	71 to * - FX, FXS, FXEF, FXS-80, FXEF-80
	44	33295-36	GASKET, starter cover	71 to * - FX, FXS, FXEF, FXS-80, FXEF-80
	45	33298-65	STUD, starter cover (9)	71 to * - FX, FXS, FXEF, FXS-80, FXEF-80
	45	33350-36	GEAR, starter crank — 24 T.	71 to * - FX, FXS, FXEF, FXS-80, FXEF-80
	40	33355-36	PIN, starter crank gear — 5/16 dia.	71 to 76 - FX
			CAM PLATE, starter crank gear	71 to 74 - FX
	48	33358-36	CANTER CLITCH	71 to Farly 75 - FX
	49	33381-39	STARTER CLUTCH	71 to * _ EV EVE EVE EVE 00 EVEE 00
	50	33391-36	SPRING, starter clutch	71 10 - FA, FAS, FAEF, FAS-00, FAEF-00
	51	33393-50	KEY, starter clutch (2) (1 - Late 73 & later)	/1 10 FX, FXS, FXEF, FXS-80, FXEF-80
	52	33396-39	LOCKWASHER, starter clutch	/1 to " - FX, FXS, FXEF, FXS-80, FXEF-80
	53	33430-50	STARTER GEAR, mainshaft — 16 T.	71 to * - FX, FXS, FXEF, FXS-80, FXEF-80
	54	33438-50	BUSHING, mainshaft starter gear	71 to * - FX, FXS, FXEF, FXS-80, FXEF-80
	55	33560-75	STARTER CLUTCH	Late 75 to * - FX, FXS, FXEF, FXS-80, FXEF-80

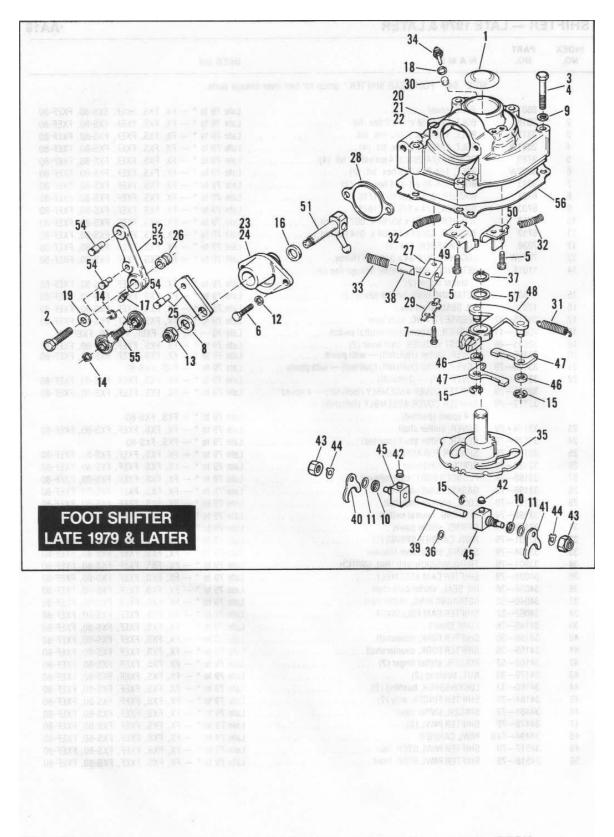
NOTE: Asterisk (*) indicates part is used for latest model year shown on cover.



FOOT SHIFTER - LATE 1979 & LATER

RETAIL PRICE	INDEX NO.	PART NO.	NAME	USED ON
	-	9 0	NOTE: See "FOOT GEAR SHIFTER" group for foot lever lin	kage parts.
$\sum_{i=1}^{n}$	1	650	PLUG, cover	Late 79 to * - FX, FXS, FXEF, FXS-80, FXEF-80
	2	2818	BOLT, 5/16-18 x 1-1/2 hex. hd.	Late 79 to * - FX, FXS, FXFF, FXS-80, FXFF-80
	3	2872W	BOLT, 1/4-20 x 1-1/2 hex. hd.	Late 79 to * - FX FXS FXFF FXS-80 FXFF-80
	4	2881W	BOLT, 1/4-20 x 2 hex. hd. (4)	Late 79 to * - FX FXS FXFF FXS-80 FXFF-80
	5	3789	SCREW, 1/4-20 x 3/4 socket fil. hd. (4)	Late 79 to * - FX FXS FXEE FXS-80 FXEE 80
	6	3802W	BOLT, 1/4-20 x 7/8 hex. hd. (2)	
	7	3993	BOLT, 1/4-20 x 1-1/4 hex. hd. (2)	
	8	6701	WASHER, 3/8 x 13/16 x 1/16	Late 79 to * EX EXE EVEL EVEL OD EVEL
	9	6703	WASHEN, 5/0X 15/10X 1/10	Late 79 to - FX, FXS, FXEF, FXS-80, FXEF-80
			WASHER, 1/4 x 5/8 x 1/16 (5)	Late 79 to - FX, FXS, FXEF, FXS-80, FXEF-80
	10	6750	WASHER, 43/64 x 55/64 x .007 (as req.)	Late 79 to * - FX, FXS, FXEF, FXS-80, FXEF-80
	11	6752	WASHER, 43/64 x 55/64 x .014 (as req.)	Late 79 to * - FX, FXS, FXEF, FXS-80, FXEF-80
	12	7036	LOCKWASHER, 1/4 (2)	Late 79 to * - FX, FXS, FXEF, FXS-80, FXEF-80
	13	7776W	LOCKNUT, 3/8-24 x 3/4 x 9/16 hex.	Late 79 to * - FX, FXS, FXEF, FXS-80, FXEF-80
	14	11016	RETAINING RING, shifter linkage rod (2);	
			shifter finger (2)	Late 79 to * - FX, FXS, FXEF, FXS-80, FXEF-80
	15	11036	RETAINING RING, shifter pawls (2)	Late 79 to * - FX, FXS, FXEF, FXS-80, FXEF-80
	16	12010	OIL SEAL, shaft cover	Late 79 to * - FX, FXS, FXFF, FXS-80, FXFF-80
	17	25715-47	GREASE FITTING, shift lever	Late 79 to * - FX FXS FXFF FXS-80 FXFF-80
	18	25811-11	WASHER, transmission neutral switch	Late 70 - FY FYS FYEE FYS.80 FYEE.80
	19	32535-48	THRUST WASHER, shift lever (2).	Late 70 to * - EV EVE EVEE EVE 00 EVEE 00
	20	33165-79	COVER, shifter (footshift) — with pawls	Late 79 to * - FY FYS FYEE FYS. 80 FYEE 80
	21	33166-79	COVER, shifter (footshift) (painted) — with pawls	Late 70 to * _ EVS EVS 00
	22	33167-79	COVER, only — (footshift)	Late 70 to * EV EVE EVE EVE OD EVEC 00
	LL .	33171-79	SHIFTER COVER ASSEMBLY (footshift) — 4 speed	Late 79 to - FX, FXS, FXEF, FXS-80, FXEF-80
				Late 79 to " - FX, FXS, FXEF, FXS-80, FXEF-80
		33172-79	SHIFTER COVER ASSEMBLY (footshift) -	
			4 speed (painted)	Late 79 to * - FXS, FXS-80
	23	33174-79	COVER, shifter shaft	Late 79 to * - FX, FXS, FXEF, FXS-80, FXEF-80
	24	33176-79	COVER, shifter shaft (painted)	Late 79 to * - FXS, FXS-80
	25	33185-79	SHIFTER ROD ASSEMBLY	Late 79 to * - FX, FXS, FXEF, FXS-80, FXEF-80
	26	33187-79	SPACER, shift lever	Late 79 to * - FX, FXS, FXEF, FXS-80, FXEF-80
	27	33188-79	PLUNGER BODY, cam follower	Late 79 to * - FX, FXS, FXEF, FXS-80, FXEF-80
	28	33196-79	GASKET, shaft cover	Late 79 to * - FX, FXS, FXEF, FXS-80, FXEF-80
	29	33197-79	LOCK, plunger body bolt	
	30	33198-79	BUSHING, neutral switch	Late 79 to * - FX, FXS, FXEF, FXS-80, FXEF-80
	31	33199-79	SPRING, shifter pawls	
	32	33201-79	PAWL CARRIER SPRING (2)	Late 70 to * EX EXC EXEE EXC 00 EXEE 00
	33	33204-79	SPRINC shifter com follower	Late 79 10 - FX, FXS, FXEF, FXS-80, FXEF-80
	34		SPRING, shifter cam follower	Late 79 to - FX, FXS, FXEF, FXS-80, FXEF-80
		33901-79	TRANSMISSION NEUTRAL SWITCH	Late /9 to * - +X, FXS, FXEF, FXS-80, FXEF-80
	35	34020-79	SHIFTER CAM ASSEMBLY	Late 79 to * - FX, FXS, FXEF, FXS-80, FXEF-80
	36	34036-36	OIL SEAL, shifter cam shaft	Late 79 to * - FX, FXS, FXEF, FXS-80, FXEF-80
	37	34040-52	RETAINING RING, shifter cam	Late 79 to * - FX, FXS, FXEF, FXS-80, FXEF-80
	38	34062-52	SHIFTER CAM FOLLOWER	Late 79 to * - FX, FXS, FXEF, FXS-80, FXEF-80
	39	34145-76	FORK SHAFT	Late 79 to * - FX, FXS, FXEF, FXS-80, FXEF-80
	40	34158-36	SHIFTER FORK, mainshaft	Late 79 to * - FX, FXS, FXEF, FXS-80, FXEF-80
	41	34159-36	SHIFTER FORK, countershaft	Late 79 to * - FX, FXS, FXEF, FXS-80, FXFF-80
	42	34168-52	ROLLER, shifter finger (2)	
	43	34179-33	NUT, bushing (2)	Late 79 to * - FX FXS FYFF FYS-80 FYEF 00
	44	34180-33	LOCKWASHER, bushing (2)	
	45	34184-79		
			SHIFTER FINGER, only (2)	
	46	34461-72	SPACER, shifter pawl	Late 79 to - FX, FXS, FXEF, FXS-80, FXEF-80
	47	34476-72	SHIFTER PAWL (2)	
	48	34494-74B	PAWL CARRIER	Late 79 to * - FX, FXS, FXEF, FXS-80, FXEF-80
	49	34517-79	SHIFTER PAWL STOP, rear	Late 79 to * - FX, FXS, FXEF, FXS-80, FXEF-80
	50	34518-79	SHIFTER PAWL STOP, front	Lato 70 to * EV EVE EVEE EVE OD EVEE DO

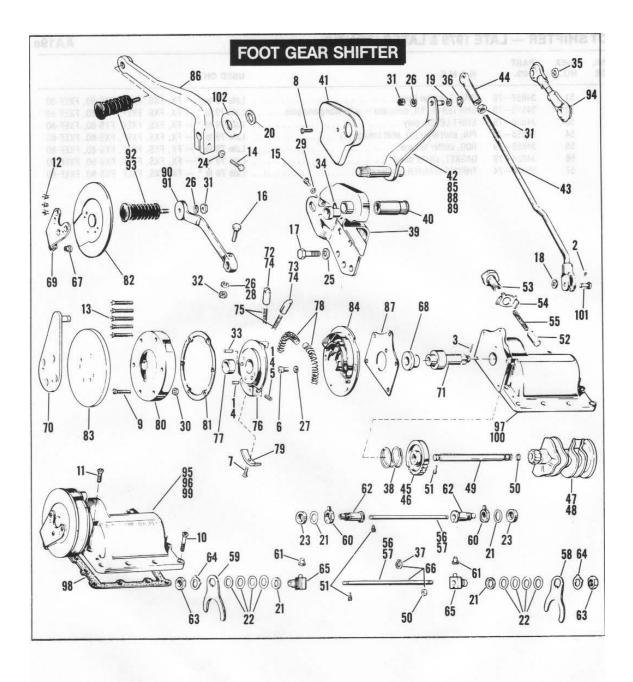
NOTE: Asterisk (*) indicates part is used for latest model year shown on cover.



NOTE: Asteriak [1] Indicates part is used for latist mount year encern on cover, 57 85

RETAIL PRICE	INDEX NO.	PART NO.	NAME	USED ON
1	51	34652-79	SHAFT, shifter lever	Late 79 to * - FX, FXS, FXEF, FXS-80, FXEF-80
	52	34655-79	SHIFTER LEVER, complete - with fitting and pins	
	53	34656-79	SHIFT LEVER, only	
	54	34658-79	PIN, shift lever (2), shift linkage (1)	
	55	34659-79	ROD, shifter linkage	
	56	34824-79	GASKET, shifter cover	Late 79 to * - FX, FXS, FXEF, FXS-80, FXEF-80
	57	35336-74	THRUST WASHER, shifter cam	Late 79 to * - FX, FXS, FXEF, FXS-80, FXEF-80

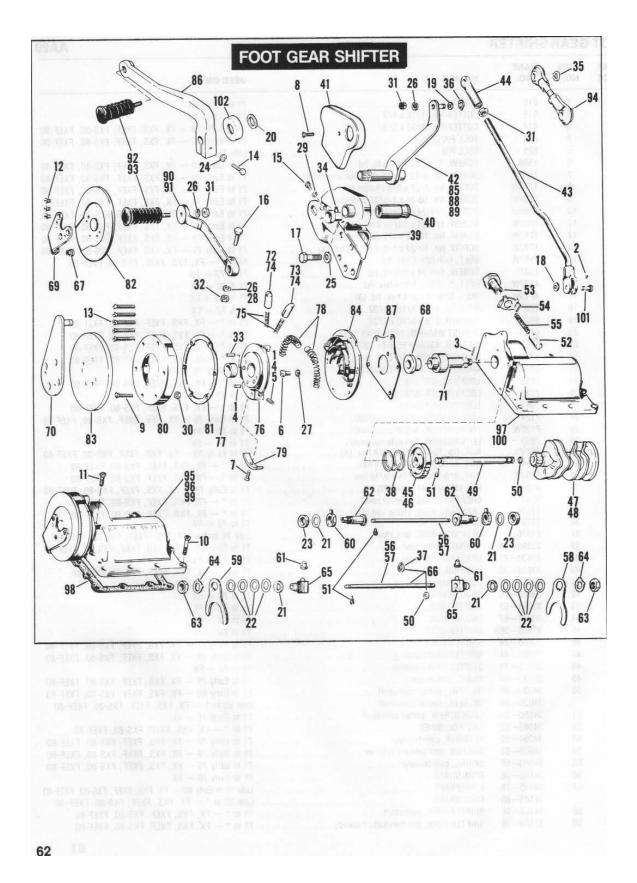
NOTE: Asterisk (*) indicates part is used for latest model year shown on cover.



IOTE: Autoriuly (*) Indicates aud is used for latest model year shown on power

FOOT GEAR SHIFTER

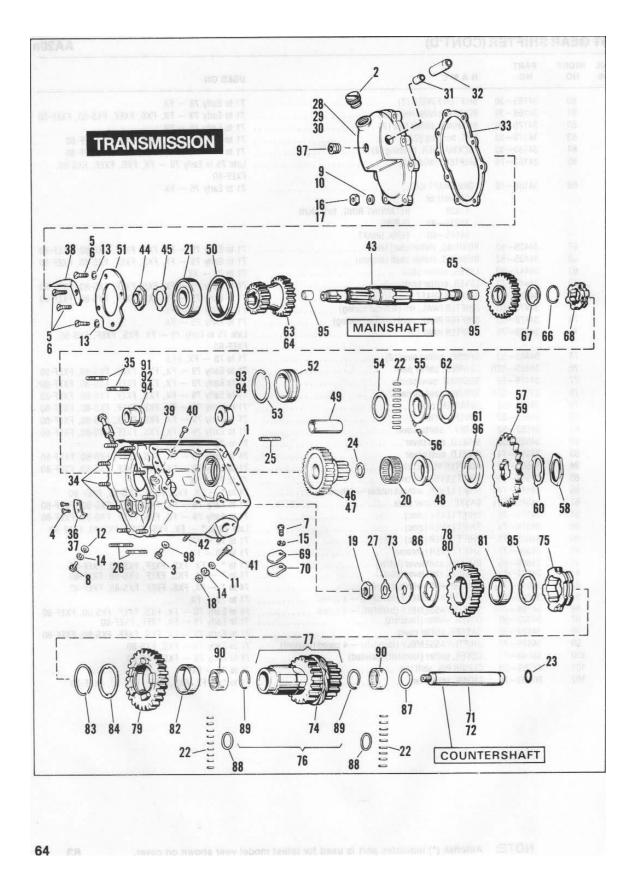
PRICE	INDEX NO.	PART NO.	NAME	USED ON
	1	216	ROLL PIN (2)	
	2	515	COTTER PIN, 1/16 x 1/2	. 71 to 73 - FX
	3	534	COTTER PIN, 3/32 x 5/8	. 71 to Early 79 - FX, FXS, FXEF, FXS-80, FXEF-8
	4	623	ROLL PIN (2)	74 to Early 79 - FX, FXS, FXEF, FXS-80, FXFF-8
	5	625	ROLL PIN	Late 75 - FX
	6	1369	SCREW, 1/4-20 x 11/16 fil. hd	71 to Farly 79 - FX FXS FXFF FXS-80 FXFF-8
	7	1608	SCREW, No. 6-32 x 7/16 ctsk. Pozidriv flat hd.	71 to Early 79 - FX FXS FXEF FXS 80 FYEE 9
	8	1719W	SCREW, No. 8-32 x 5/8 Phillips hd.	71 to Early 79 - FY FYS FYEE FYS-80 FYEE O
	9	1764W	SCREW, No. 10-24 x 1-5/32 socket hd. (6)	71 to Early 79 - FX, FXS, FXEF, FXS-00, FXEF-0
	10	1765W	SCREW, 1/4-24 x 2 socket hd. (2)	71 to Early 70 - EV EVE EVE EVE EVE OD EVER
	11	1766W	SCREW, 1/4-24 x 13/16 socket hd. (9)	71 to Early 79 - FX, FXS, FXEF, FXS-00, FXEF-00
	12	1767W	SCREW, 1/4 24 × 1/2 otok bd (2)	71 to Early 79 - FX, FXS, FXEF, FXS-80, FXEF-80
	13	1772W	SCREW, No. 10-24 x 1/2 ctsk. hd. (3)	71 to Early 79 - FX, FXS, FXEF, FXS-80, FXEF-80
			SCREW, No. 10-24 x 1-3/8 socket hd. (5)	71 to Early 79 - FX, FXS, FXEF, FXS-80, FXEF-80
	14	2551W	BOLT, 1/4-20 x 1 hex. hd.	
	15	2597	SCREW, 1/4-24 x 3/8 rd. hd	
	16	4337W	BOLT, 3/8-24 x 1-1/4 hex. hd	
	17	4713W	BOLT, 3/8-16 x 3/4 hex. hd. (3)	
	18	6220W	WASHER, 1/4 x 7/16 x 1/32	71 & 72 — FX
	19	6375B	WASHER, 3/8 x 9/16 x 1/32	71 to * - FX, FXS, FXEF, FXS-80, FXEF-80
	20	6409	THRUST WASHER, 1/2 x 3/4 x 1/32	74 to * - FX, FXS, FXEF, FXS-80, FXEF-80
	21	6750	WASHER, 43/64 x 55/64 x .007 (as req.)	71 to * - FX, FXS, FXEF, FXS-80, FXEF-80
	22	6752	WASHER, 43/64 x 55/64 x .014 (as req.)	71 to * - FX, FXS, FXFF, FXS-80, FXFF-80
	23	6754	WASHER, 21/32 x 55/64 x 3/32 (2)	71 to Early 76 - EX
	24	7036	LOCKWASHER, 1/4	74 to * - FX FXS FYFF FYS-80 FYFE-80
	25	7038	LOCKWASHER, 3/8 (3)	71 to 73 - EV
	26	7041	LOCKWASHER, 5/16	71 to * _ EV EVE EVEE EVE 00 EVEE 00
	27	7124	LOCKWASHER, 1/4 internal tooth	71 to Forth 70 EV. EV. EV. EV. EV. EV. C. EV. C.
	28	7130W	LOCKWASHER, 3/8 internal tooth	71 to 20 FX
	- 29	7230	LOCKWASHER, 1/4 external tooth	
	30	7620W	NUT, No. 10-24 x 1/8 x 3/8 hex. (6)	71 to Farly 70 EV EVE EVEE EVE 00 EVEE 00
	31	7744	NUT, 5/16-24 x 3/16 x 1/2 hex.	71 to taily 79 - FA, FAS, FAEF, FAS-80, FAEF-80
	32	7800W	NUT, 3/8-24 x 21/64 x 9/16 hex.	71 to * FX FXS, FXEF, FXS-80, FXEF-80
	33	9106A	DIN shifter paul corrier (2)	71 to - FX, FXS, FXEF, FXS-80, FXEF-80
	34	9851	PIN, shifter pawl carrier (2)	71 to Early 79 - FX, FXS, FXEF, FXS-80, FXEF-80
			GREASE FITTING, lever bracket	71 to * - FX, FXS, FXEF, FXS-80, FXEF-80
	35 36	11016 11031	RETAINING RING, shifter rod (2)	74 to * - FX, FXS, FXEF, FXS-80, FXEF-80
	37	11036	RETAINING RING	71 10 73 - FX
			RETAINING RING, fork shaft.	Late 76 to " - FX, FXS, FXEF, FXS-80, FXEF-80
	38	33390-26	SPRING, shifter gear	71 to Early 79 - FX, FXS, FXEF, FXS-80, FXEF-80
	39	33630-71	BRACKET, shift lever	71 to 73 - FX
	40	33638-70	BUSHING, shift lever	71 to * - FX, FXS, FXEF, FXS-80, FXEF-80
	41	33644-71	COVER, shift lever	
	42	33660-70	SHIFT LEVER	71 to 73 - FX
	43	33851-52	SHIFTER ROD	71 to 73 - FX
	44	33871-67	END, shift rod	
	45	33960-36A	SHIFTER GEAR	71 to 74 - FX
	46	33960-74	SHIFTER GEAR	75 to Early 79 - FX, FXS, FXEF, FXS-80, FXEF-80
	47	34006-74	SHIFTER CAM (casting)	75 to Farly 79 - FX FXS FXFF FXS-80 FXFF-80
	48	34019-73	SHIFTER CAM (casting)	71 to 74 - FX
	49	34031-41	SHAFT, shifter cam	71 to Farly 70 - FY FYS FYEE FYS 90 FYEE 00
	50	34036-36	OIL SEAL, shifter cam shaft	71 to Early 20 - EV EVE EVE EVE 00 EVEF 00
		34036-80	OIL SEAL, shifter cam shaft	1 to Larly 00 - 1X, 1X3, 1XL1, 1X3-00, FXEF-00
	51	34050-36	LOCK SCREW, shifter cam shaft	Zi to Early 76 - FX
	52			71 to Early 70 - FX
		34062-52	CAM FOLLOWER	71 10 - FX, FXS, FXEF, FXS-80, FXEF-80
	53	34064-52	RETAINER, cam follower	71 to Early 79 - FX, FXS, FXEF, FXS-80, FXEF-80
	54	34066-52	WASHER, cam follower retainer	/1 to Early 79 - FX, FXS, FXEF, FXS-80, FXEF-80
	55	34068-52	SPRING, cam follower	71 to Early 79 - FX, FXS, FXEF, FXS-80, FXEF-80
	56	34140-36	FORK SHAFT	71 to Early 76 - FX
	57	34145-76	FORK SHAFT	Late 76 to Early 80 - FX, FXS, FXEF, FXS-80, FXEF-80
		34145-80	FORK SHAFT	Late 80 to * - FX, FXS, FXEF, FXS-80, FXEF-80
	50	34158-36	SHIFTER FORK, mainshaft	71 to * - EY EYS EVEE EYS.80 EVEE 00
	58	01100 00	or in rent offic, manonalt	11 10 1A, 1AU, 1ALL, 1A0-00, 1ALL-00
	59	34159-36	SHIFTER FORK, countershaft (4 speed)	71 to * - FX, FXS, FXEF, FXS-80, FXEF-80



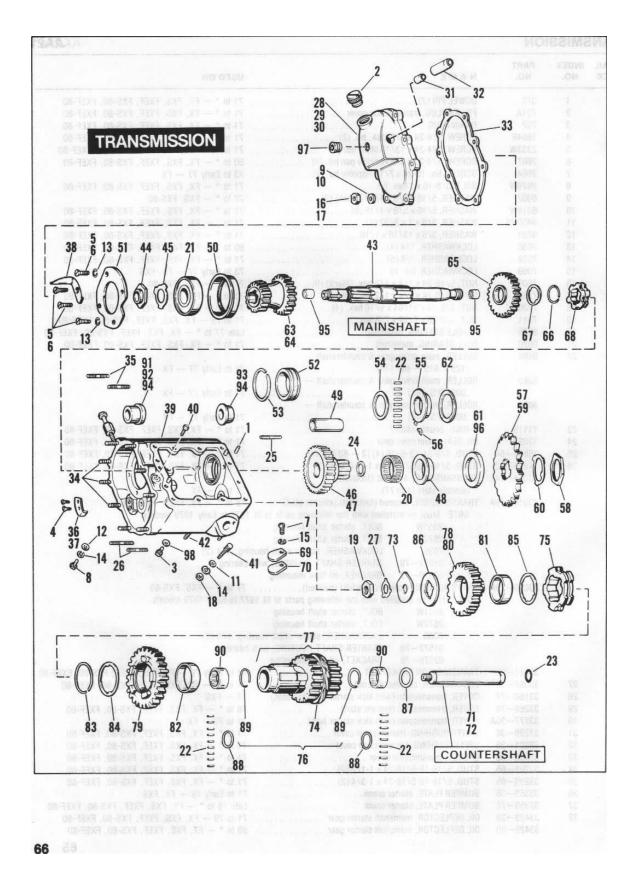
FOOT GEAR SHIFTER (CONT'D)

RETAIL	INDEX	PART		
PRICE	NO.	NO.	NAME	USED ON
	60	34165-36	SHIFTER FINGER (2)	71 to Early 76 - FX
	61	34168-39	ROLLER, shifter finger (2)	71 to Early 79 - FX, FXS, FXEF, FXS-80, FXFF-80
	62	34175-36	BUSHING, shifter fork (2)	71 to Early 76 - FX
	63	.34179-33	NUT, bushing (2)	71 to * - FX, FXS, FXEF, FXS-80, FXFF-80
	64	34180-33	LOCKWASHER, bushing (2)	71 to * - FX, FXS, FXEF, FXS-80, FXEF-80
	65	34182-76	SHIFTER FINGER (2)	Late 76 to Early 79 - FX, FXS, FXEF, FXS-80,
	66	34186-76	FORK SHAFT KIT Consists of:	71 to Early 76 - FX
			11036 RETAINING RING, fork shaft 34036—80 0-RING	
			34145—80 FORK SHAFT	
	67	34428-52	BUSHING, shifter shaft lever	71 to Early 79 - FX, FXS, FXEF, FXS-80, FXEF-80
	68	34435-52	BUSHING, shifter shaft (bronze)	71 to Early 79 - FX, FXS, FXEF, FXS-80, FXEF-80
	69	34447-52	LEVER, shifter shaft	71 to 73 - FX
	70	34447-74	LEVER, shifter shaft	74 to Early 79 - FX, FXS, FXEF, FXS-80, FXEF-80
	71	34453-52	SHIFTER SHAFT	71 to Early 79 - FX, FXS, FXEF, FXS-80, FXEF-80
	72	34477-53	SHIFTER PAWL, left (without spring)	71 to Early 75 - FX
	73	34478-53	SHIFTER PAWL, right (without spring)	71 to Early 75 - FX
	74	34478-75	SHIFTER PAWL (2)	FXEF-80
	75	34482-53	SPRING, shifter pawl (2)	71 to 78 - FX, FXS
	76	34488-52B	CARRIER, shifter pawl	71 to Early 79 - FX, FXS, FXEF, FXS-80, FXEF-80
	77	34498-52	BUSHING, pawl carrier	71 to Early 79 - FX, FXS, FXEF, FXS-80, FXFF-80
	78	34500-52A	SPRING, pawl carrier (2)	71 to Early 79 - FX, FXS, FXEF, FXS-80, FXEF-80
	79	34525-54	RETAINER, pawl	71 to Early 79 - FX, FXS, FXEF, FXS-80, FXEF-80
	80	34551-52	COVER, shifter	71 to Early 79 - FX, FXS, FXEF, FXS-80 FXFF-80
	81	34552-52	GASKET, shifter cover	71 to Early 79 - FX, FXS, FXFF, FXS-80, FXFF-80,
	82	34555-52	SHIELD, dust cover	71 to 73 - FX
	83	34555-74	SHIELD, dust cover	74 to Early 79 - FX, FXS, FXFF, FXS-80, FXFF-80
	84	34560-52	ADAPTER PLATE, shifter	71 to Early 79 - FX, FXS, FXEF, FXS-80, FXEF-80
	85	34564-71	SHIFT LEVER, chrome	71 to 73 - FX
	86	34564-74A	SHIFT LEVER, without rubber — (chrome)	74 to * - FX, FXS, FXEF, FXS-80, FXEF-80
	87	34565-52	GASKET, adapter plate	71 to Early 79 - FX, FXS, FXEF, FXS-80, FXEF-80,
	88	34574-74	SHIFT LEVER (zinc)	74 to Early 79 - FX FXS FXFF FXS-80 FXFF-80
	89	34574-79	SHIFT LEVER (zinc)	Late 79 to * - FX, FXS, FXEF, FXS-80, FXEF-80
	90	34603-71	SHIFT LEVER (zinc)	71 to 73 - FX
	91	34604-71	SHIFT LEVER (chrome)	71 to 73 - FX
	92	34609-65	RUBBER, shift lever (white) . RUBBER, shift lever (black) .	71 to * - FX, FXS, FXEF, FXS-80, FXEF-80
	93	34611-65	RUBBER, shift lever (black)	71 to * - FX, FXS, FXEF, FXS-80, FXEF-80
	94	34614-74	SHIFTER ROD, with ball joints	74 to * - FX, FXS, FXEF, FXS-80, FXEF-80
	95	34799-65	SHIFTER ASSEMBLY (footshift) — 4 speed	71 to 73 - FX
	96 97 98	34799-74A 34803-59	SHIFTER ASSEMBLY (footshift) — 4 speed COVER, shifter (footshift)	71 to Early 79 — FX, FXEF, FXEF-80
	98	34824-36 34825-77	GASKET, shifter cover	/1 to Early /9 - FX, FXS, FXEF, FXS-80, FXEF-80
	100		SHIFTER ASSEMBLY (footshift) — 4 speed (painted)	// to Early 79 - FXS, FXS-80
	100	34840-77	COVER, shifter (footshift) (painted)	
		42269-30	CLEVIS PIN, shift rod	71 to 73 - FX
	102	60400-74	COVER, shift lever	74 to * - FX, FXS, FXEF, FXS-80, FXEF-80

NOTE: Asterisk (*) indicates part is used for latest model year shown on cover.



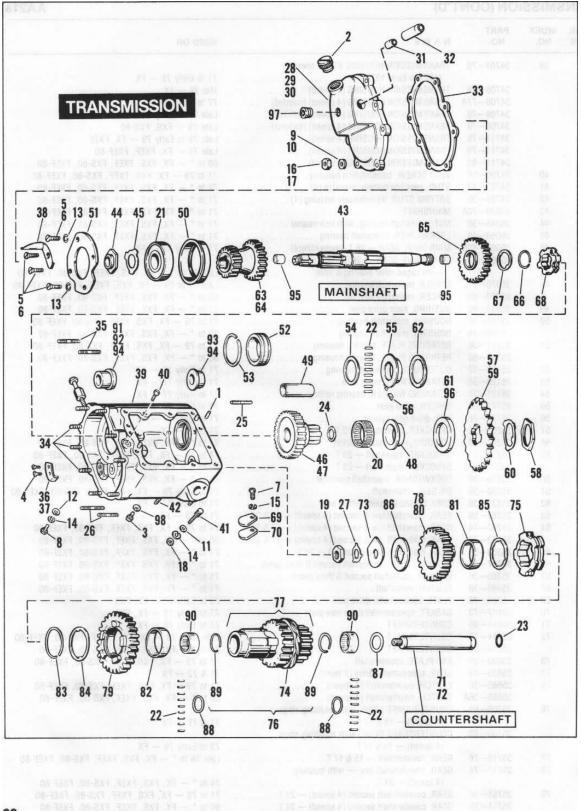
27 28 29 30 31 32 33 34	NO.	N A M E USED ON
3 4 5 6 7 8 9 10 11 12 13 14 15 16 17 18 19 20 21 22 23 24 25 26 21 22 23 24 25 26	375	DOWEL PIN (2)
4 5 6 7 8 9 10 11 12 13 14 15 16 17 18 19 20 21 22 23 24 25 26 23 24 25 26	701A	FILLER PLUG, transmission cover
5 6 7 8 9 10 11 12 13 14 15 16 17 18 19 20 21 22 23 24 25 26 21 22 23 24 25 26	707	DRAIN PLUG
6 7 8 9 10 11 12 13 14 15 16 17 18 19 20 21 22 23 24 25 26 21 22 23 24 25 26	1864B	SCREW, 1/4-24 x 5/8 ctsk. hd. (2)
7 8 9 10 11 12 13 14 15 16 17 18 19 20 21 22 23 24 25 26 21 22 23 24 25 26	2333W	SCREW, 1/4-24 x 13/16 ctsk. hd. (4)
8 9 10 11 12 13 14 15 16 17 18 19 20 21 22 23 24 25 26 21 22 23 24 25 26	2607	SCREW, 1/4-20 x 3/4 Pozidriv pan hd. (4)
9 10 11 12 13 14 15 16 17 18 19 20 21 22 23 24 25 26 21 22 23 24 25 26	2664	SCREW, No. 10-24 x 7/16 Pozidriv hd. (2)
9 10 11 12 13 14 15 16 17 18 19 20 21 22 23 24 25 26 21 22 23 24 25 26	2879W	BOLT, 3/8-16 x 1 hex. hd
10 11 12 13 14 15 16 17 18 19 20 21 22 23 24 25 26 27 28 29 30 31 32 33 34	6002	WASHER, 5/16 x 5/8 x 1/16 (black) (9)
11 12 13 14 15 16 17 18 19 20 21 22 23 24 25 26 27 28 29 30 31 32 33 34	6316W	WASHER, 5/16 x 5/8 x 1/16 (9)
12 13 14 15 16 17 18 19 20 21 22 23 24 25 26 25 26 27 28 29 30 31 32 33 34	6400HB	WASHER, 3/8 x 1 x 3/32 (4)
13 14 15 16 17 18 19 20 21 22 23 24 25 26 23 24 25 26 26 27 28 29 30 31 32 33 34	6701	WASHER, 3/8 x 13/16 x 1/16
14 15 16 17 18 19 20 21 22 23 24 25 26 23 24 25 26 20 31 31 32 33 34	7036	LOCKWASHER, 1/4 (4)
15 16 17 18 19 20 21 22 23 24 25 26 26 27 28 29 30 31 32 33 34	7038	LOCKWASHER, 3/8 (5)
16 17 18 19 20 21 22 23 24 25 26 26 27 28 29 30 31 32 33 34	7069	LOCKWASHER, No. 10
17 18 19 20 21 22 23 24 25 26 27 28 29 30 31 32 33 34	7509	NUT 5 (15 24 × 1/2
18 19 20 21 22 23 24 25 26 25 26 27 28 29 30 31 32 33 34	7753	NUT, 5/16-24 x 1/4 x 1/2 hex. (black) (9)
19 20 21 22 23 24 25 26 25 26 27 28 29 30 31 32 33 34		NUT, 5/16-24 x 1/4 x 1/2 hex. (9)
20 21 22 23 24 25 26 26 27 28 29 30 31 32 33 34	7800W	NUT, 3/8-24 x 21/64 x 9/16 hex. (4)
21 22 23 24 25 26 26 27 28 29 30 31 32 33 34	7911	NUT, 1/2-20 x 7/32 x 7/8 hex
22 23 24 25 26 26 27 28 29 30 31 32 33 34	8905	NEEDLE BEARING, mainshaft Late 77 to * - FX, FXS, FXEF, FXS-80, FXEF-80
23 24 25 26 26 27 28 29 30 31 32 33 34	9020	BALL BEARING, mainshaft
24 25 26 27 28 29 30 31 32 33 34	9084	ROLLER, main drive gear & countershaft,
24 25 26 27 28 29 30 31 32 33 34		.125 x .615 — std. (44)
24 25 26 27 28 29 30 31 32 33 34	9085	ROLLER, main drive gear & countershaft —
24 25 26 27 28 29 30 31 32 33 34		.0004 0.S. (44)
24 25 26 27 28 29 30 31 32 33 34	9086	ROLLER, main drive gear & countershaft —
24 25 26 27 28 29 30 31 32 33 34		.0008 0.S. (44)
25 26 27 28 29 30 31 32 33 34	11115	0-RING, countershaft
26 27 28 29 30 31 32 33 34	12022	OIL SEAL, main drive gear
26 27 28 29 30 31 32 33 34	16830-54	STUD, 3/8-24 x 2-5/16 (4) (2 - 80 & later)
27 28 29 30 31 32 33 34	24818-52	STUD, 5/16-18-5/16-24 x 1-11/16 lg. (3)
27 28 29 30 31 32 33 33 34	33014-74E	TRANSMISSION, 4 speed (footshift)
27 28 29 30 31 32 33 34	00014 142	(electric start 71 to 77)
27 28 29 30 31 32 33 33 34	33016-79A	TRANSMISSION, 4 speed (footshift) (electric start)
27 28 29 30 31 32 33 33 34	00010 104	
27 28 29 30 31 32 33 33 34		NOTE: Must be installed with the following parts to fit 1978 to Early 1979 models: 2551W BOLT, starter shaft housing
27 28 29 30 31 32 33 34		3
27 28 29 30 31 32 33 34		
27 28 29 30 31 32 33 34		7036 LOCKWASHER, starter shaft housing, 1/4 (2)
27 28 29 30 31 32 33 34		31572—79 STARTER SHAFT HOUSING, with bearing
27 28 29 30 31 32 33 34	00000 704	62576—79 BRACKET, oil tank mounting
27 28 29 30 31 32 33 34	33020-79A	TRANSMISSION, 4 speed (footshift) (painted)
27 28 29 30 31 32 33 33 34		NOTE: Must be installed with the following parts to fit 1977 to Early 1979 models:
27 28 29 30 31 32 33 34		2551W BOLT, starter shaft housing
27 28 29 30 31 32 33 34		2872W BOLT, starter shaft housing
27 28 29 30 31 32 33 34		7036 LOCKWASHER, starter shaft housing, 1/4 (2)
27 28 29 30 31 32 33 34		31572—79 STARTER SHAFT HOUSING, with bearing
27 28 29 30 31 32 33 34		62576-79 BRACKET, oil tank mounting
28 29 30 31 32 33 34	33031-65	TRANSMISSION GASKET SET
29 30 31 32 33 34	33082-16	LOCKWASHER, countershaft nut
30 31 32 33 34	33160-77	COVER, transmission (with kick starter hole) (painted) 77 - FXS
31 32 33 34	33268-78	COVER, transmission (electric start)
31 32 33 34	33277-36A	COVER, transmission (with kick starter hole)
32 33 34	33290-38	LOWER BUSHING, transmission cover
33 34	33291-36	UPPER BUSHING, transmission cover
34	33295-36	GASKET, transmission cover
	33298-65	STUD, 5/16-18-5/16-24 x 1-1/2 (4)
00		STUD 5/16-19.5/16-24 × 1-2/4/2) 74 to t = FX, FX5, FXEF, FX5-80, FXEF-80
20	33299-65	STUD, 5/16-18-5/16-24 x 1-3/4 (2)
	33353-36	BUMPER PLATE, starter crank
	33353-78	BUMPER PLATE, starter crank Late 78 to * - FX, FXS, FXEF, FXS-80, FXEF-80
	33429-39	OIL DEFLECTOR, mainshaft starter gear
	33429-80	OIL DEFLECTOR, mainshaft starter gear



FRANSMISSION (CONT'D)

PRICE	INDEX NO.	PART NO.	NAME	USED ON
	39	34704-78	TRANSMISSION HOUSING KIT (4 speed)	
			(1971 to Early 1978)	71 to Early 78 - FX
1		34706-78	TRANSMISSION HOUSING (4 speed)	Mid 78 — FX
		34708-77A	TRANSMISSION HOUSING (4 speed) (painted)	77 to Early 78 - FXS
		34708-78	TRANSMISSION HOUSING (4 speed) (painted)	Late 78 to Early 79 - FXS
		34708-79	TRANSMISSION HOUSING (4 speed) (painted)	Late 79 - FXS, FXS-80
		34711-78	TRANSMISSION HOUSING (4 speed)	Late 78 to Early 79 - FX, FXEF
		34711-79	TRANSMISSION HOUSING (4 speed)	Late 79 - FX, FXEF, FXEF-80
		34711-80	TRANSMISSION HOUSING (4 speed)	80 to * - FX, FXS, FXEF, FXS-80, FXEF-80
	40	34720-56	VENT SCREW, transmission housing	
	41	34723-47	STUD, gear box bottom, oversize (4)	
	42	34724-36	BOTTOM STUD, transmission housing (4)	
	43	35039-70A	MAINSHAFT	
	44	35046-36	NUT, mainshaft bearing, with lockwasher	
	45	35050-40	LOCKWASHER, mainshaft bearing	
	46	35065-65B	MAIN DRIVE GEAR - 26 T. (loose rollers)	
1 1	47	35067-77	MAIN DRIVE GEAR — 26 T.	
		00001 11	(with caged roller bearing & seal)	Late 77 to * - FX FXS FXFE FXS-80 FXFE-80
	48	35070-77	SPACER, mainshaft bearing	
	10	35070-80	SPACER, mainshaft bearing	
	49	35094-65	BUSHING, main drive gear	
	50	35100-36	HOUSING, mainshaft bearing	
	50	35100-79	HOUSING, mainshaft bearing	
	51	35111-36	RETAINING PLATE, bearing housing	
	31	35111-30	RETAINING PLATE, bearing housing	
	50			
	52	35125-37	OUTER RACE, mainshaft bearing	
	53	35129-36	RETAINING RING, outer race	
	54	35131-36	RETAINING WASHER, bearing roller	
	55	35171-37	SPACER, main gear	
1	56	35175-38	KEY, drive gear spacer	
	57	35203-36	SPROCKET, mainshaft — 22 T.	
	58	35211-36	LOCKNUT, mainshaft sprocket	
	59	35212-73	SPROCKET, mainshaft – 23 T.	
	127	35212-80	SPROCKET, mainshaft — 23 T	
	60	35216-36	LOCKWASHER, mainshaft sprocket	
	61	35230-39	OIL SEAL, mainshaft	
	62	35231-36	CORK WASHER, mainshaft oil seal	
	63	35282-59	GEAR, mainshaft low & second (4 speed) - 15 & 20 T	
	64	35282-74	GEAR, mainshaft low & second (4 speed) - 17 & 20 T	
		35282-79	GEAR, mainshaft low & second (4 speed) - 17 & 25 T	80 to * - FX, FXS, FXEF, FXS-80, FXEF-80
	65	35306-59	GEAR, mainshaft third (4 speed) - 24 T.	
	66	35337-36	RETAINING RING, mainshaft second & third gears	
	67	35365-36	WASHER, mainshaft second & third gears	71 to * - FX, FXS, FXEF, FXS-80, FXEF-80
	68	35440-38	CLUTCH, mainshaft	71 to * - FX, FXS, FXEF, FXS-80, FXEF-80
	69	35606-73	PLATE, speedometer drive hole	73 to Early 77 - FX, FXS
	70	35607-73	GASKET, speedometer drive hole plate	
	71	35614-65	COUNTERSHAFT	
	72	35614-76	COUNTERSHAFT	
		35614-80	COUNTERSHAFT	80 to * - FX, FXS, FXEF, FXS-80, FXFF-80
	73	35630-36	END PLATE, countershaft	71 to 79 - FX FXS FXFF FXS-80 FXFF-80
	74	35635-69	GEAR, speedometer drive (7 teeth)	71 & 72 — FX
	75	35665-36	CLUTCH, countershaft (4 speed)	
		35665-36A	CLUTCH, countershaft (4 speed)	
	76	35700-69	COUNTERSHAFT GEAR, with retaining rings	00 10 TA, TAO, TAET, TAO-00, TAET-00
	10	30100 03	(4 speed) — 15 & 17 T.	71 8 72 - FY
		35700-73	COUNTERSHAFT GEAR, with retaining rings	
		00100-10		72 to Early 76 - EV
	77	25716 76	(4 speed) - 15 & 17 T	-
	77	35716-76	GEAR, countershaft — 15 & 17 T.	Late 10 10 - FX, FXS, FXEF, FXS-80, FXEF-80
-	78	35717-74	GEAR, countershaft low — with bushing	
				A TO - LY LYC LYLE EVE ON EVEE ON
			(4 speed) — 24 T	
	79	35751—36 35751—79	GEAR, countershaft second (4 speed) — 21 T GEAR, countershaft second (4 speed) — 21 T	71 to 79 - FX, FXS, FXEF, FXS-80, FXEF-80

AA21a

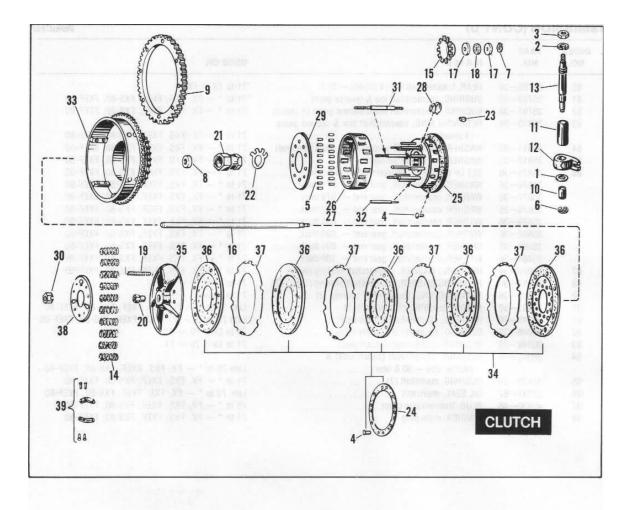


FRANSMISSION (CONT'D)

PRICE	INDEX NO.	PART NO.	NAME	USED ON
	80	35765-36	GEAR, countershaft low (4 speed) — 26 T.	71 to 73 — FX
	81	35789-36	BUSHING, countershaft low & reverse gears	71 to * - FX, FXS, FXEF, FXS-80, FXEF-80
	82	35791-36	BUSHING, countershaft low & second gears (4 speed)	71 to * - FX, FXS, FXEF, FXS-80, FXEF-80
	83	35810-36	RETAINING RING, countershaft low & second gears (4 speed)	
	84	35811-36	WASHER, countershaft second & low gears (4 speed)	
	85	35812-36	WASHER, low & reverse gears	
	86	35875-36	SET OF WASHERS, countershaft - gear end	71 to * - FX, FXS, FXEF, FXS-80, FXEF-80
		35876-36	WASHER, countershaft, gear end074 thick	
		35877-36	WASHER, countershaft, gear end078 thick	
		35878-36	WASHER, countershaft, gear end082 thick	
		35879-36	WASHER, countershaft, gear end085 thick	71 to * - FX, FXS, FXEF, FXS-80, FXEF-80
		35882-36	WASHER, countershaft, gear end090 thick	71 to * - FX, FXS, FXEF, FXS-80, FXEF-80
		35883-36	WASHER, countershaft, gear end095 thick	
		35884-36	WASHER, countershaft, gear end100 thick	71 to * - FX, FXS, FXEF, FXS-80, FXEF-80
	87	35915-36	RETAINING WASHER, countershaft bearing (outer)	
	88	35917-36	RETAINING WASHER, countershaft bearing (inner) (2)	71 to Early 76 - FX
	89	35920-36	RETAINING RING, countershaft bearing (2)	71 to Early 77 - FX
	90	35961-52	NEEDLE BEARING, countershaft (2)	Late 76 to * - FX, FXS, FXEF, FXS-80, FXEF-80
	91	36045-76	BUSHING, countershaft (starter side)	Late 76 to 79 - FX, FXS, FXEF, FXS-80, FXEF-80
	92	36046-36	BUSHING, countershaft (starter side)	
	93	36048-36	BUSHING, countershaft (clutch side)	
	94	36048-76	BUSHING, countershaft (clutch side) & (starter side – 80 & later)	
	95	37436-36	BUSHING, mainshaft (2)	
	96	37741-67	OIL SEAL, mainshaft	
	97	45830-48	PLUG, transmission cover	78 to * - FX FXS FXFF FXS-80 FXFF-80
	98	62702-52	WASHER, drain plug	

NOTE: Asterisk (*) indicates part is used for latest model year shown on cover. 69

AA21b

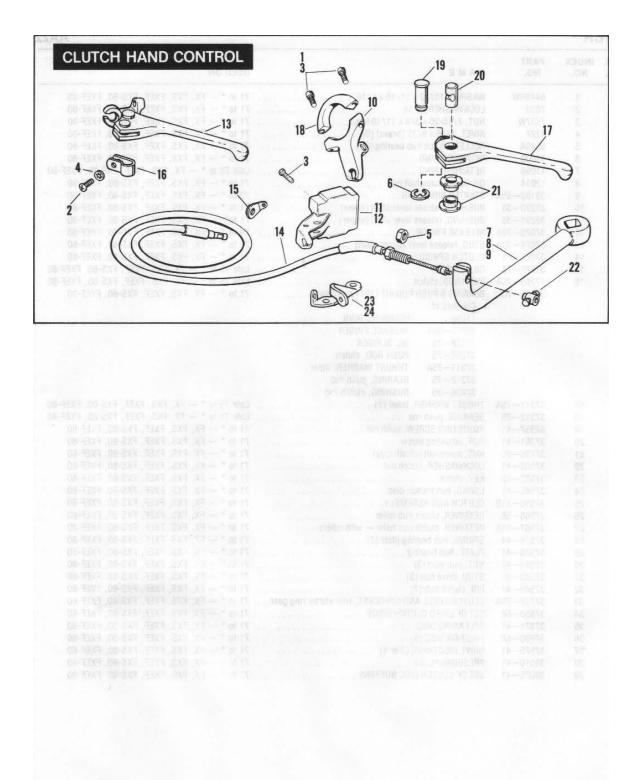


CLUTCH

RETAIL PRICE	INDEX NO.	PART NO.	N A M E	USED ON
	1	6443HW	WASHER, 13/32 x 11/16 x 1/16	71 to * - FX, FXS, FXEF, FXS-80, FXEF-80
	2	7039	LOCKWASHER, 7/16	71 to * - FX, FXS, FXEF, FXS-80, FXEF-80
	. 3	7837W	NUT, 7/16-20 x 3/8 x 11/16 hex	71 to * - FX, FXS, FXEF, FXS-80, FXEF-80
	4	8227	RIVET, 3/16 x 9/32 (brass) (9)	71 to * - FX, FXS, FXEF, FXS-80, FXEF-80
	5	9540A	ROLLER, clutch hub bearing (20)	71 to * - FX, FXS, FXEF, FXS-80, FXEF-80
	6	11000	RETAINING RING	71 to * - FX, FXS, FXEF, FXS-80, FXEF-80
	7	11096	RETAINING RING	Late 75 to * - FX, FXS, FXEF, FXS-80, FXEF-80
	8	12014	OIL SEAL, mainshaft nut	71 to * - FX, FXS, FXEF, FXS-80, FXEF-80
	9	33163-65A	STARTER RING GEAR	73 to * - FX, FXS, FXEF, FXS-80, FXEF-80
	10	33290-38	BUSHING, release lever shaft (lower)	71 to * - FX, FXS, FXEF, FXS-80, FXEF-80
	11	33291-36	BUSHING, release lever shaft (upper)	71 to * - FX, FXS, FXEF, FXS-80, FXEF-80
	12	37070-39A	RELEASE FINGER.	
	13	37074-38A	STUD, release lever (finger shaft)	
	14	37077-68	CLUTCH SPRING (10)	
	15	37228-75	OIL SLINGER	
	16	37285-75A	PUSH ROD, clutch	
		37305-70	BEARING & PUSH ROD KIT (1971 and later) Consists of:	
			11096 RETAINING RING	
			37070—39A RELEASE FINGER	
			37228-75 OIL SLINGER	
			37285-75 PUSH ROD, clutch 37311-75A THRUST WASHER, inner 37312-75 BEARING, push rod	
			37436—36 BUSHING, clutch rod	
	17	37311-75A	THRUST WASHER, inner (2)	Late 75 to * - FX, FXS, FXEF, FXS-80, FXEF-80
	18	37312-75	BEARING, push rod	Late 75 to * - FX, FXS, FXEF, FXS-80, FXEF-80
	19	37357-41	ADJUSTING SCREW, push rod	71 to * - FX, FXS, FXEF, FXS-80, FXEF-80
	20	37361-41	NUT, adjusting screw	71 to * - FX, FXS, FXEF, FXS-80, FXEF-80
	21	37496-65	NUT, mainshaft (clutch side)	
	22	37503-41	LOCKWASHER, clutch nut	71 to * - FX, FXS, FXEF, FXS-80, FXEF-80
	23	37523-15	KEY, clutch	71 to * - FX, FXS, FXEF, FXS-80, FXEF-80
	24	37549-41	LINING, hub friction disc	
	25	37550-41B	CLUTCH HUB ASSEMBLY	71 to * - FX, FXS, FXEF, FXS-80, FXEF-80
	26	37566-58	RETAINER, clutch hub roller	71 to * - FX, FXS, FXEF, FXS-80, FXEF-80
	27	37567-41A	RETAINER, clutch hub roller - with rollers	71 to * - FX, FXS, FXEF, FXS-80, FXEF-80
	28	37574-44	SPRING, hub bearing plate (2)	
	29	37576-41	PLATE, hub bearing	71 to * - FX, FXS, FXEF, FXS-80, FXEF-80
	30	37581-47	NUT, hub stud (3)	71 to * - FX, FXS, FXEF, FXS-80, FXEF-80
	31	37583-41	STUD, drive hub (3)	
	32	37585-41	PIN, clutch hub (7)	71 to * - FX, FXS, FXEF, FXS-80, FXEF-80
	33	37702-70A	CLUTCH SHELL AND SPROCKET, with starter ring gear	71 to * - FX, FXS, FXEF, FXS-80, FXEF-80
	34	37850-68	SET OF LINED CLUTCH DISCS	71 to * - FX, FXS, FXEF, FXS-80, FXEF-80
	35	37871-41	RELEASING DISC	71 to * - FX, FXS, FXEF, FXS-80, FXEF-80
	36	37930-68	FRICTION DISC (5).	71 to * - FX, FXS, FXEF, FXS-80, FXEF-80
	37	37975-41	DRIVE DISC (steel) (3 or 4)	71 to * - FX, FXS, FXEF, FXS-80, FXEF-80
	38	38010-41	PRESSURE PLATE	
	39	38025-41	SET OF CLUTCH DISC BUFFERS	71 to * - FX, FXS, FXEF, FXS-80, FXEF-80

NOTE: Asterisk (*) indicates part is used for latest model vear shown on cover.

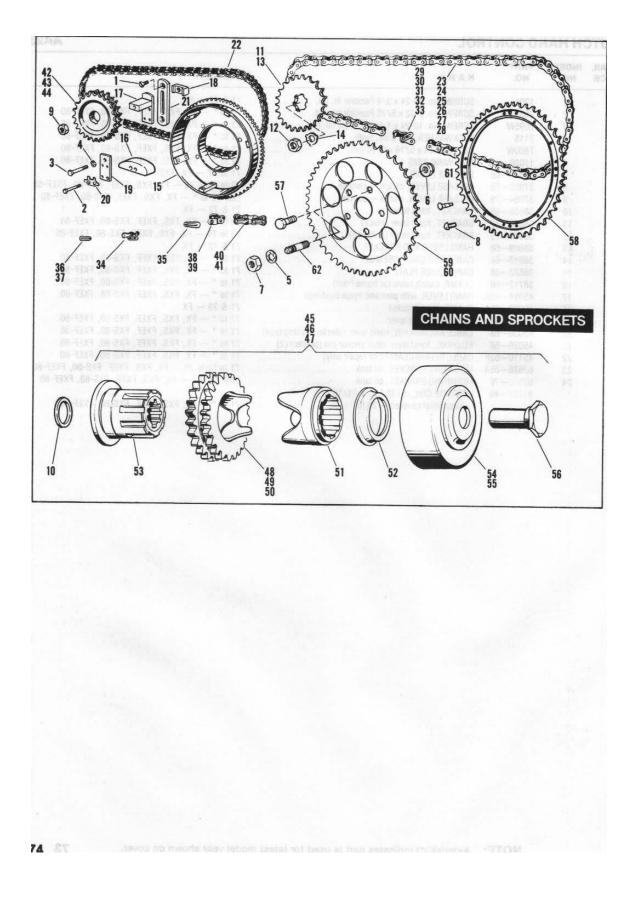
71



CLUTCH HAND CONTROL

RETAIL PRICE	INDEX NO.	PART NO.	NAME	USED ON
	4	1205	SCREW, No. 10-24 x 3/4 Pozidriv fil. hd	71 & 72 — FX
	2	2585	SCREW, No. 8-32 x 5/16 Pozidriv pan hd.	71 to * - FX, FXS, FXEF, FXS-80, FXEF-80
	3	2695W	SCREW, No. 10-24 x 1-1/8 Phillips hd. (4)	73 to * - FX, FXS, FXEF, FXS-80, FXEF-80
	4	7115	LOCKWASHER, No. 8 int. tooth	71 to * - FX, FXS, FXEF, FXS-80, FXEF-80
	5	7800W	NUT, 3/8-24 x 5/16 x 9/16 hex	71 to * - FX, FXS, FXEF, FXS-80, FXEF-80
	6	11036	RETAINING RING	71 to * - FX, FXS, FXEF, FXS-80, FXEF-80
	7	37053-68	RELEASE LEVER	71 to 77 - FX, FXS
	8	37053-78	RELEASE LEVER, clutch - chrome	78 to Early 79 - FX, FXS, FXEF, FXS-80, FXEF-80
	9	37054-79	RELEASE LEVER, clutch - painted	Late 79 to * - FX, FXS, FXEF, FXS-80, FXEF-80
	10	38608-68	BRACKET hand lever	71 & 72 — FX
	11	38608-72	BRACKET, hand lever (black)	80 to * - FX, FXS, FXEF, FXS-80, FXEF-80
	12	38608-73	BRACKET, hand lever (polished)	73 to 79 - FX, FXS, FXEF, FXS-80, FXEF-80
	13	38609-68	HAND LEVER AND BRACKET	71 & 72 — FX
	14	38618-68	CABLE AND COIL ASSEMBLY	71 to * - FX, FXS, FXEF, FXS-80, FXEF-80
	15	38623-68	CABLE GUIDE PLATE	71 to * - FX, FXS, FXEF, FXS-80, FXEF-80
	16	38712-68	CLAMP, clutch cable (at frame front)	71 to * - FX, FXS, FXEF, FXS-80, FXEF-80
	17	45024-65A	HAND LEVER, with pins and nylon bushings	71 to * - FX, FXS, FXEF, FXS-80, FXEF-80
	18	45030-65A	CLAMP, lever bracket	71 & 72 — FX
	19	45031-65	PIVOT PIN, hand lever	71 to * - FX, FXS, FXEF, FXS-80, FXEF-80
	20	45036-68	CABLE ANCHOR PIN, hand lever (plastic bushing type)	71 to * - FX, FXS, FXEF, FXS-80, FXEF-80
	21	45039-68	BUSHING, hand lever cable anchor pin (plastic) (2)	71 to * - FX, FXS, FXEF, FXS-80, FXEF-80
	22	45110-62P	CABLE REPAIR CLAMP (for repair only)	71 to * - FX, FXS, FXEF, FXS-80, FXEF-80
	23	62576-65A	MOUNTING BRACKET, oil tank	71 to Early 79 - FX, FXS, FXEF, FXS-80, FXEF-80
	24	62576-79	MOUNTING BRACKET, oil tank	Late 79 to * - FX, FXS, FXEF, FXS-80, FXEF-80
		91701-49	CONTROL COIL, 5/32 I.D. x 11/16 O.D.	
			black vinyl covered — 25 ft	71 to * - FX, FXS, FXEF, FXS-80, FXEF-80

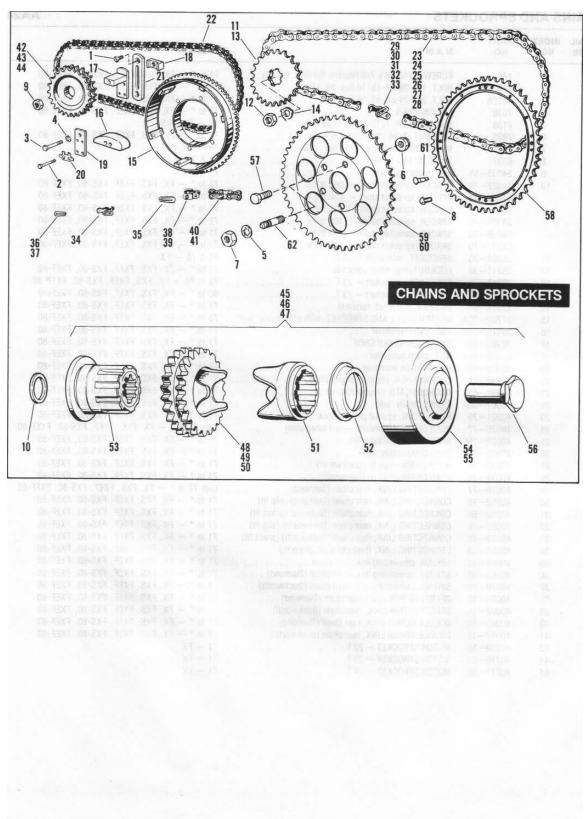
NOTE: Asterisk (*) indicates part is used for latest model year shown on cover. 73



CHAINS AND SPROCKETS

RETAIL	INDEX NO.	PART NO.	NAME	USED ON
_	1	1783	SCREW, 5/16-18 x 7/8 Pozidriv flat ctsk. hd. (2)	71 to * - FX, FXS, FXEF, FXS-80, FXEF-80
	2	3862B	BOLT, 1/4-28 x 1-15/16 hex, hd. (2)	71 to * - FX, FXS, FXEF, FXS-80, FXEF-80
	3	4422B	BOLT 3/8-24 x 2-13/16 hex. hd	71 to * - FX, FXS, FXEF, FXS-80, FXEF-80
	4	7038	LOCKWASHER, 3/8	71 to * - FX, FXS, FXEF, FXS-80, FXEF-80
	5	7136	LOCKWASHER, 7/16 internal tooth (5)	78 — FX, FXS
	6	7825	LOCKNUT, 7/16-20 x 7/16 x 5/8 hex. (5)	73 to * - FX, FXS, FXEF, FXS-80, FXEF-80
	7	7837W	NUT, 7/16-20 x 3/8 x 11/16 hex. (5)	78 - FX, FXS
	8	8532	RIVET, 3/16 x 1 (16)	71 & 72 - FX
	9	24003-55	NUT, motor sprocket	71 — FX
			SPACER, sprocket shaft — .060 thick	71 to * - FX FXS FXFF FXS-80 FXEF-80
	10	24032-70	SPACER, sprocket shaft090 thick	71 to * - FX FXS FXEF FXS-80 FXFF-80
		24033-70	SPACER, sprocket shaft120 thick	71 to * - FY FYS FYEF FYS-80 FYEF-80
		24034-70	SPACER, sprocket shaft150 thick	71 to * EV EVE EVE EVE-80 EVE-80
		24035-70	SPACER, sprocket shaft 150 thick	71 to * EV EVE EVE EVE 00 EVEE 80
		24036-70	SPACER, sprocket shaft180 thick	71 to * EV EVE EVE EVE 00 EVEE 80
		24037-70	SPACER, sprocket shaft210 thick	71 10 - FX, FXS, FXEF, FX3-00, FXEF-00
	11	35203-36	SPROCKET, mainshaft - 22 T	
	12	35211-36	LOCKNUT, mainshaft sprocket	/1 to * - FX, FXS, FXEF, FXS-80, FXEF-80
	13	35212-73	SPROCKET, mainshaft — 23 T.	73 to 79 - FX, FXS, FXEF, FXS-80, FXEF-80
		35212-80	SPROCKET, mainshaft - 23 T	80 to * - FX, FXS, FXEF, FXS-80, FXEF-80
	14	35216-36	WASHER, mainshaft sprocket	71 to * - FX, FXS, FXEF, FXS-80, FXEF-80
	15	37702-70A	CLUTCH SHELL AND SPROCKET, with starter ring gear	73 to * - FX, FXS, FXEF, FXS-80, FXEF-80
	16	39976-65B	PAD, chain tensioner	71 to * - FX, FXS, FXEF, FXS-80, FXEF-80
	17	39990-65	CHAIN TENSIONER SHOE	71 to * - FX, FXS, FXEF, FXS-80, FXEF-80
	18	39992-65A	NUT, chain tensioner	71 to * - FX, FXS, FXEF, FXS-80, FXEF-80
	19	39993-65	PLATE, chain tensioner	71 to * - FX, FXS, FXEF, FXS-80, FXEF-80
	20	39996-65	LOCKWASHER, chain tensioner plate	71 to * - FX, FXS, FXEF, FXS-80, FXEF-80
	21	39998-65	ANCHOR PLATE, chain tensioner	71 to * - FX, FXS, FXEF, FXS-80, FXEF-80
	22	40007-36A	FRONT CHAIN, solo	71 to * - FX, FXS, FXEF, FXS-80, FXEF-80
	23	40021-79	REAR CHAIN, special performance	71 to * - FX, FXS, FXEF, FXS-80, FXEF-80
	24	40025-77	REAR CHAIN, (Diamond) — self lubricating	Late 77 to * - FX, FXS, FXEF, FXS-80, FXEF-80
	25	40028-150	REAR CHAIN (Duckworth)	71 to * - FX, FXS, FXEF, FXS-80, FXEF-80
	26	40029-150	REAR CHAIN (Diamond)	71 to * - FX FXS FXFF FXS-80, FXEF-80
		40029-150	REAR CHAIN – 25 ft. (Duckworth)	71 to * - FX FXS FXFF FXS-80 FXFF-80
	27	40033-15	REAR CHAIN — 25 ft. (Diamond)	71 to * - FX FXS FXFF FXS-80 FXFF-80
	28		CONNECTING LINK, rear chain (Diamond)	Late 77 to * - FX FXS FXFF FXS-80 FXFF-80
	29	40026-77	CONNECTING LINK, rear chain (Diamond) (slip fit)	71 to $* - FX FXS FXFF FXS-80 FXFF-80$
	30	40052-15	CONNECTING LINK, rear chain (Diamond) (sip in)	71 to * - FX FXS FXFF FXS-80 FXFF-80
	31	40052-65	CONNECTING LINK, rear chain (Damond) (press in)	71 to * EV EVE EVE EVE.80 EVEE.80
	32	40053-15	CONNECTING LINK, rear chain (Duckworth) (slip in)	71 to * _ EY EYS EYEE EYS-80 EYEE-80
	33	40053-65	CONNECTING LINK, rear chain (Duckworth) (press iii)	71 to * EV EVE EVE EVE 00 EVEE 00
	. 34	40055-39	CONNECTING LINK, front chain (Duckworth)	71 to * FX FXC FXEF FXC 00 FXEF 00
	- 35	40066-12	SPRING, connecting link, rear chain	71 to * FX, FX3, FXEF, FX3-80, FXEF-80
	36	40069-30	SPRING, connecting link, front chain (Diamond)	71 10 - FX, FXS, FXEF, FXS-80, FXEF-80
	37	40070-28	SPRING, connecting link, front chain (Duckworth)	/1 TO FX, FXS, FXEF, FXS-80, FXEF-80
	38	40091-15	OFFSET REPAIR LINK, rear chain (Diamond)	/1 to - +X, +XS, +XEF, +XS-80, +XEF-80
	39	40092-15	OFFSET REPAIR LINK, rear chain (Duckworth)	71 to * - FX, FXS, FXEF, FXS-80, FXEF-80
	40	40093-15	DOUBLE REPAIR LINK, rear chain (Diamond)	71 to * - FX, FXS, FXEF, FXS-80, FXEF-80
	41	40094-15	DOUBLE REPAIR LINK, rear chain (Duckworth)	
	42	40209-55	MOTOR SPROCKET - 22 T.	
	43	40210-55	MOTOR SPROCKET — 23 T	71 — FX
	44	40211-55	MOTOR SPROCKET — 24 T	

NOTE: Asterisk (*) indicates part is used for latest model year shown on cover. 75



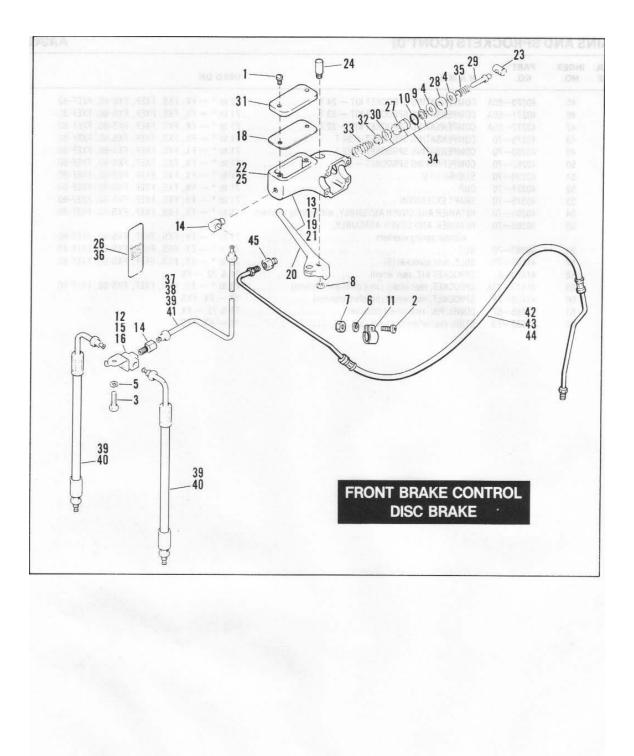


76 2V never no never

CHAINS AND SPROCKETS (CONT'D)

RETAIL	INDEX NO.	PART NO.	NAME	USED ON
	45	40270-65A	COMPENSATING SPROCKET KIT - 24 T.	71 to * - FX, FXS, FXEF, FXS-80, FXEF-80
1	46	40271-65A	COMPENSATING SPROCKET KIT - 23 T.	71 to * - FX, FXS, FXEF, FXS-80, FXEF-80
	47	40272-65A	COMPENSATING SPROCKET KIT - 22 T.	71 to * - FX, FXS, FXEF, FXS-80, FXEF-80
	48	40275-70	COMPENSATING SPROCKET - 24 T.	71 to * - FX, FXS, FXEF, FXS-80, FXEF-80
	49	40280-70	COMPENSATING SPROCKET - 22 T.	71 to * - FX, FXS, FXEF, FXS-80, FXEF-80
	50	40282-70	COMPENSATING SPROCKET - 23 T.	71 to * - FX, FXS, FXEF, FXS-80, FXEF-80
	51	40299-70	SLIDING CAM	71 to * - FX, FXS, FXEF, FXS-80, FXEF-80
	52	40324-70	CUP	71 to * - FX, FXS, FXEF, FXS-80, FXEF-80
	53	40375-70	SHAFT EXTENSION	71 to * - FX, FXS, FXEF, FXS-80, FXEF-80
	54	40384-70	RETAINER AND COVER ASSEMBLY, with spring washers .	71 to * - FX, FXS, FXEF, FXS-80, FXEF-80
	55	40385-70	RETAINER AND COVER ASSEMBLY,	
			without spring washers	71 to * - FX, FXS, FXEF, FXS-80, FXEF-80
	56	40392-70	NUT	71 to * - FX, FXS, FXEF, FXS-80, FXEF-80
	57	41197-73	BOLT, rear sprocket (5)	73 to * - FX, FXS, FXEF, FXS-80, FXEF-80
	58	41470-67	SPROCKET KIT, rear wheel	71 & 72 — FX
	59	41470-73A	SPROCKET, rear wheel (shot blast and chrome)	73 to * - FX, FXS, FXEF, FXS-80, FXEF-80
	60	41470-78	SPROCKET, rear wheel (polished chrome)	
	61	41485-67	DOWEL PIN, rear wheel sprocket	
	62	43532-73	STUD, rear wheel sprocket (5)	

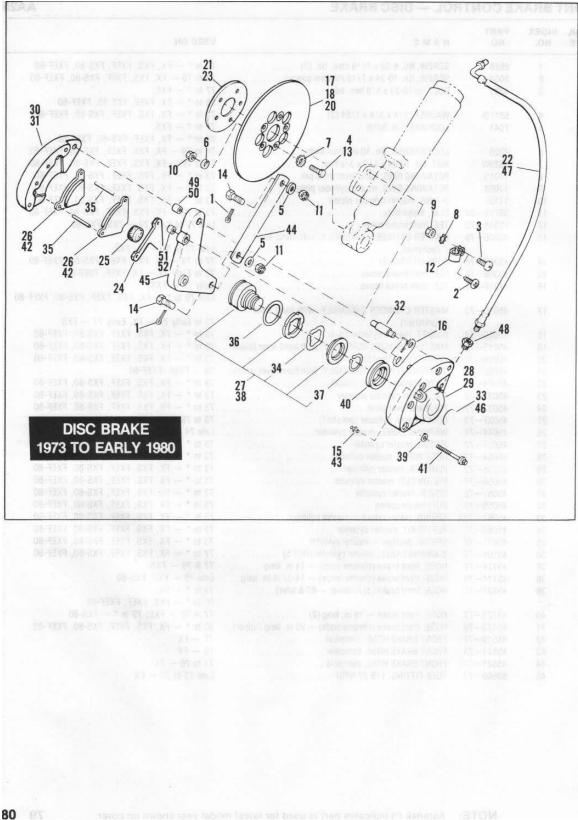
NOTE: Asterisk (*) indicates part is used for latest model year shown on cover. 77



FRONT BRAKE CONTROL — DISC BRAKE

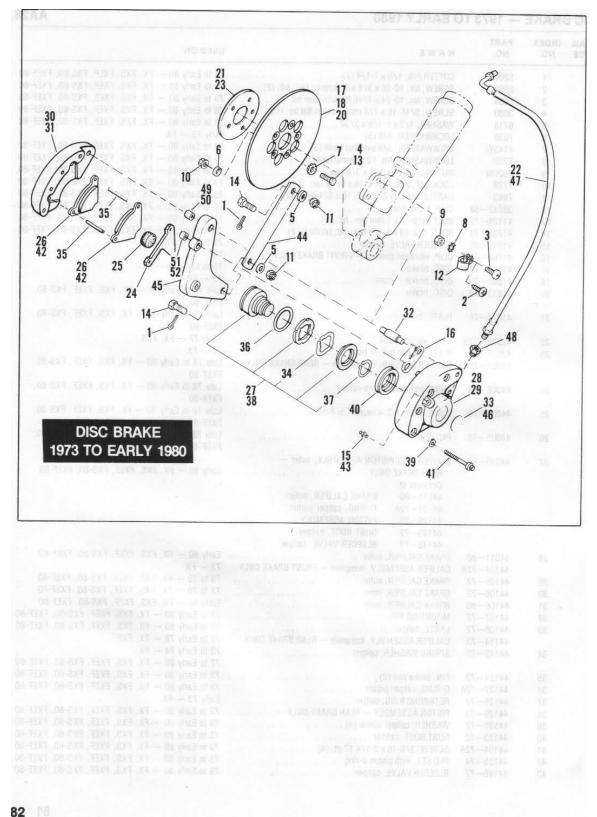
PRICE	INDEX NO.	PART NO.	NAME	USED ON
	1	2628	SCREW, No. 8-32 x 7/16 ctsk. hd. (2)	73 to * - FX, FXS, FXEF, FXS-80, FXEF-80
	2	2664	SCREW, No. 10-24 x 7/16 Pozidriv pan hd.	73 to 79 - FX, FXS, FXEF, FXS-80, FXEF-80
	3	4391	BOLT, 5/16-24 x 5/8 hex. hd	77 to * - FXS;
				78 to * - FX, FXEF, FXS-80, FXEF-80
	4	6811W	WASHER, 1/4 x 3/4 x 1/64 (2)	73 to * - FX, FXS, FXEF, FXS-80, FXEF-80
	5	7041	LOCKWASHER, 5/16	
				78 to * - FX, FXEF, FXS-80, FXEF-80
	6	7220	LOCKWASHER, No. 10 external tooth	74 to 79 - FX, FXS, FXEF, FXS-80, FXEF-80
	7	7620W	NUT, No. 10-24 x 1/8 x 3/8 hex.	73 to 79 - FX, FXS, FXEF, FXS-80, FXEF-80
	8	11015	RETAINING RING, hand lever pivot pin	
	9	11063	RETAINING RING, master cylinder piston	
	10	11137	O-RING, master cylinder piston	73 to * - FX, FXS, FXEF, FXS-80, FXEF-80
	11	38712-68	CLIP, brake hose	
	12	42318-72	TEE, front brake hoses	
	13	43306-78	MASTER CYLINDER ASSEMBLY, with hand lever	28 20 10 20
	10	10000 10	(polished)	Late 77 & 78 - FX, FXS
	14	43307-78	TUBE FITTING (2)	
	15	43308-78	TEE, front brake hoses	
	16	44310-77	TEE, front brake hoses	
	10	11010 17		Late 79 to * - FX, FXS, FXEF, FXS-80, FXEF-80
	17	45010-73	MASTER CYLINDER ASSEMBLY, with hand lever	
		45010 10	(polished)	73 to Early 77 - FX: Early 77 - FXS
	18	45012-72	GASKET, master cylinder cover	73 to * - FX, FXS, FXEF, FXS-80, FXEF-80
	19	45013-72	MASTER CYLINDER ASSEMBLY, with hand lever (black) .	
	20	45016-72	HAND LEVER, front brake	
	20	45020-79	MASTER CYLINDER ASSEMBLY, with hand lever (black) .	
	22	45024-72	BODY, master cylinder (black)	
	23	45031-72	PIN, master cylinder plunger	
	23	45032-72	PIN, hand lever pivot	
	24	45037-73	BODY, master cylinder (polished)	
	26	45044-74	WARNING LABEL, master cylinder	
	27	45053-72	PISTON, master cylinder	
	28	45054-72	DUST WIPER, master cylinder	
	20	45055-72	PLUNGER, master cylinder	
	30	45055-72	PISTON CUP, master cylinder	
	30	45057-72	COVER, master cylinder	
	32	45059-72	CUP, piston spring.	
	32	45059-72 45061-72A	SPRING, piston return — master cylinder	
	33		REPAIR KIT, master cylinder	
	34	45063-72	SPRING, plunger – master cylinder	
		45071-72	WARNING LABEL, master cylinder (DOT 5)	
	36	45105-77		
	37	45114-77	HOSE, front brake (chrome ends) – 14 in. long	
	38	45114-79	HOSE, front brake (chrome ends) – 14-3/16 in. long	
	39	45121-77	HOSE, front brake (3) (2 lower — 80 & later)	80 to * - FXS, FXEF, FXEF-80
	40	45123-77	HOSE, front brake — 19 in. long (2)	77 to 79 - FXS; 79 to * - FXS-80
	41	45123-79	HOSE, front brake (chrome ends) - 20 in. long (upper)	80 to * - FX, FXS, FXEF, FXS-80, FXEF-80
	42	45519-77	FRONT BRAKE HOSE, complete	
	43	45521-73	FRONT BRAKE HOSE, complete	
	44	45521-74A	FRONT BRAKE HOSE, complete	
			TUBE FITTING, 1/8-27 NPSF	

NOTE: Asterisk (*) indicates part is used for latest model year shown on cover.



DISC BRAKE - 1973 TO EARLY 1980

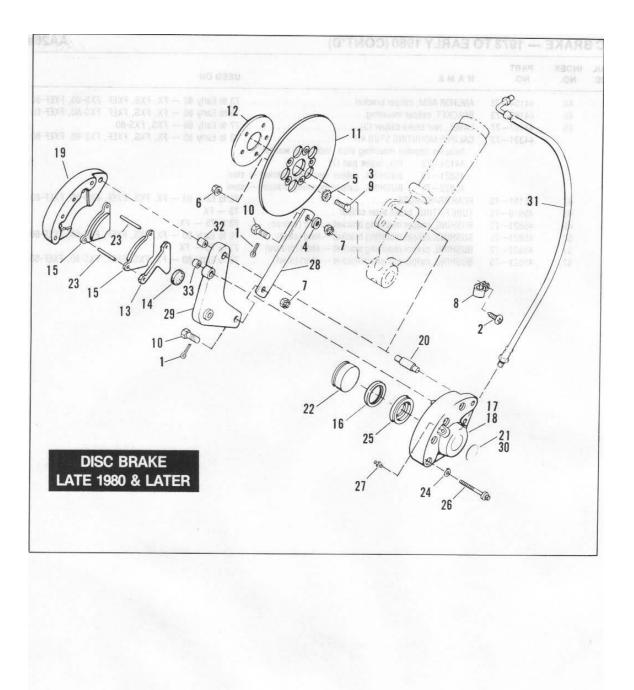
RETAIL PRICE	INDEX NO.	PART NO.	NAME	USED ON
_	1	520W	COTTER PIN, 1/8 x 1-1/4 (2)	73 to Early 80 - FX, FXS, FXEF, FXS-80, FXEF-80
	2	2652	SCREW, No. 10-16 x 3/8 self tapping hex. hd. (2)	73 to Early 80 - FX, FXS, FXEF, FXS-80, FXEF-80
	3	2664	SCREW, No. 10-24 x 7/16 Pozidriv pan hd.	73 to Early 80 - FX, FXS, FXEF, FXS-80, FXEF-80
	4	3680	SCREW, 5/16-18 x 7/8 ctsk. socket flat hd. (10)	78 to Early 80 - FX, FXS, FXEF, FXS-80, FXEF-80
	5	6718	WASHER, 1/2 x 1-1/6 x 3/32	73 to Early 80 - FX, FXS, FXEF, FXS-80, FXEF-80
	6	7039	LOCKWASHER, 3/8 (5)	Early 73 - FX
	7	7145W	LOCKWASHER, 3/8 external tooth (5)	73 to Early 80 - FX, FXS, FXEF, FXS-80, FXEF-80
	8	7220	LOCKWASHER, No. 10 external tooth	73 to Early 80 - FX, FXS, FXEF, FXS-80, FXEF-80
	9	7620W	NUT, No. 10-24 x 1/8 x 3/8 hex.	73 to Early 80 - FX, FXS, FXEF, FXS-80, FXEF-80
	10	7778	LOCKNUT, 3/8-16 x 7/16 x 9/16 hex. (5)	73 to Farly 80 - FX, FXS, FXEF, FXS-80, FXEF-80
	11	7843	CASTLE NUT, 1/2-13 x 7/16 x 3/4 hex. (2)	73 to Early 80 - FX, FXS, FXEF, FXS-80, FXEF-80
	12	38712-68	CLIP, brake hose	73 to Farly 80 - FX, FXS, FXEF, FXS-80, FXEF-80
	12	41198-73	BOLT, 3/8-16 x 1 thin hex. hd. (5)	73 to Early 80 - FX FXS FXFF FXS-80 FXFF-80
			BOLT, 1/2-13 x 1-1/8 hex. hd. (drilled) (2)	73 to Early 80 - FX FXS FXFF FXS-80 FXFF-80
	14	41734-73	BLEEDER VALVE, caliper	73 to 77 - FX FXS
	15	41749-58	CLIP, vibration damper — FRONT BRAKE ONLY	73 - FY
	16	41768-73	DISC, brake	
	17	41806-72B	DISC, brake — front.	
	18	41807-73		13 - FA
	20	41813-79	DISC, brake	
	21	41814-76		FXEF-80
	22	42328-73A	REAR BRAKE HOSE	73 to 77 - FX, FXS
	23	43557-73	PLATE, disc to hub - front	73 — FX
		44001-78A	CALIPER ASSEMBLY, complete — REAR BRAKE ONLY	Late 78 to Early 80 — FX, FXS, FXEF, FXS-80, FXEF-80
	24	44002-78	SHIM, piston side (anti-rattle)	Late 78 to Early 80 — FX, FXS, FXEF, FXS-80, FXEF-80
	25	44004-78	INSULATOR, 1-3/4 round x 5/8 thick	Late 78 to Early 80 — FX, FXS, FXEF, FXS-80, FXEF-80
	26	44005-78	PAD SET	
	27	44010-80	CALIPER AND PISTON ASSEMBLY, outer -	
	21	44010-00	REAR BRAKE ONLY	Early 80 - FX, FXS, FXEF, FXS-80, FXEF-80
			Consists of:	
			44011-80 BRAKE CALIPER, outer	
			44127-72A O-RING, caliper piston	
			44129-73 PISTON ASSEMBLY	
			44133-72 DUST BOOT, caliper	
			44146-77 BLEEDER VALVE, caliper	
	28	44011-80	BRAKE CALIPER, outer	Edity 00 - FA, FAS, FAEF, FAS-00, FAEF-80
	-	44104-72A	CALIPER ASSEMBLY, complete — FRONT BRAKE ONLY	13 - FA
	29	44105-72	BRAKE CALIPER, outer	13 10 19 - FX, FXS, FXEF, FXS-80, FXEF-80
	30	44106-72	BRAKE CALIPER, inner	13 10 /9 - FX, FX5, FXEF, FX5-80, FXEF-80
	31	44106-80	BRAKE CALIPER, inner	Early 80 - FX, FXS, FXEF, FXS-80, FXEF-80
	32	44107-72	MOUNTING PIN	73 TO Early 80 - FX, FXS, FXEF, FXS-80, FXEF-80
	33	44108-72	LABEL, caliper (3)	73 to Early 80 - FX, FXS, FXEF, FXS-80, FXEF-80
		44114-73	CALIPER ASSEMBLY, complete — REAR BRAKE ONLY	73 to Early 78 - FX, FXS
	34	44123-72	SPRING WASHER, caliper	73 to Early 74 — FX;
				77 to Early 80 - FX, FXS, FXEF, FXS-80, FXEF-80
	35	44124-72	PIN, brake pad (2)	73 to Early 80 - FX, FXS, FXEF, FXS-80, FXEF-80
	36	44127-72A	O-RING, caliper piston	73 to Early 80 - FX, FXS, FXEF, FXS-80, FXEF-80
	37	44128-72	RETAINING RING, caliper	Early 73 — FX
	38	44129-73	PISTON ASSEMBLY - REAR BRAKE ONLY	73 to Early 80 - FX, FXS, FXEF, FXS-80, FXEF-80
	39	44132-72	WASHER, caliper screw (4)	73 to Early 80 - FX, FXS, FXEF, FXS-80, FXEF-80
	40	44133-72	DUST BOOT, caliper	
	41	44134-72A	SCREW, 3/8-16 x 2-1/4 12 pt. (4)	73 to Early 80 - FX, FXS, FXEF, FXS-80, FXEF-80
				~ 2. 2. 2. 2. 2. 2. 2. 2. 2. 2. 2. 2. 2.
	42	44135-74	PAD SET, with piston o-ring	73 to Early 80 - FX, FXS, FXEF, FXS-80, FXEF-80



AA26a

DISC BRAKE — 1973 TO EARLY 1980 (CONT'D)

RETAIL PRICE	INDEX NO.	PART NO.	NAME	USED ON
	44	44154-73	ANCHOR ARM, caliper bracket	73 to Early 80 - FX, FXS, FXEF, FXS-80, FXEF-80
	45	44166-73	BRACKET, caliper mounting	73 to Early 80 - FX, FXS, FXEF, FXS-80, FXEF-80
	46	44197-77	LABEL, rear brake caliper (3)	77 to Early 80 - FXS, FXS-80
	1	44331—73	CALIPER MOUNTING STUD KIT Includes besides mounting stud, locknut & washer: 44124-72 PIN, brake pad (2) 45821-75 BUSHING, caliper mounting bracket 45822-75 BUSHING, caliper mounting bracket	
	47	45151-78	REAR BRAKE HOSE	
	48	45518-73	TUBE FITTING, brake outer caliper	73 — FX
	49	45821-72	BUSHING, caliper mounting bracket - long (bronze)	
	50	45821-75	BUSHING, caliper mounting bracket - long (steel)	76 to Early 80 - FX, FXS, FXEF, FXS-80, FXEF-80
	51	45822-72	BUSHING, caliper mounting bracket - short (bronze)	73 to 75 — FX
	52	45822-75	BUSHING, caliper mounting bracket - short (steel)	76 to Early 80 - FX, FXS, FXEF, FXS-80, FXEF-80




DISC BRAKE - LATE 1980 & LATER

AA26A

RETAIL PRICE	INDEX NO.	PART NO.	NAME	USED ON
	1	520W	COTTER PIN, 1/8 x 1-1/4 (2)	Late 80 to * - FX, FXS, FXEF, FXS-80, FXEF-80
1	2	2652	SCREW, No. 10-16 x 3/8 self tapping hex. hd. (2)	Late 80 to * - FX, FXS, FXEF, FXS-80, FXEF-80
	3	3680	SCREW, 5/16-18 x 7/8 ctsk. socket flat hd. (10)	Late 80 to * - FX, FXS, FXEF, FXS-80, FXEF-80
	4	6718	WASHER, 1/2 x 1-1/6 x 3/32	Late 80 to * - FX, FXS, FXEF, FXS-80, FXEF-80
	5	7145W	LOCKWASHER, 3/8 external tooth (5)	Late 80 to * - FX, FXS, FXEF, FXS-80, FXEF-80
	6	7778	LOCKNUT, 3/8-16 x 7/16 x 9/16 hex. (5)	Late 80 to * - FX, FXS, FXEF, FXS-80, FXEF-80
	7	7843	CASTLE NUT, 1/2-13 x 7/16 x 3/4 hex. (2)	
	8	38712-68	CLIP, brake hose	Late 80 to * - FX, FXS, FXEF, FXS-80, FXEF-80
	9	41198-73	BOLT, 3/8-16 x 1 thin hex. hd. (5)	Late 80 to * - FX, FXS, FXEF, FXS-80, FXEF-80
	10	41734-73	BOLT, 1/2-13 x 1-1/8 hex. hd. (drilled) (2)	Late 80 to * - FX, FXS, FXEF, FXS-80, FXEF-80
	11	41813-79	DISC, brake	Late 80 to * - FX, FXS, FXEF, FXS-80, FXEF-80
	12	41814-76	PLATE, brake disc (2)	Late 80 to * - FX, FXS, FXEF, FXS-80, FXEF-80
	12	44001-78B	CALIPER ASSEMBLY, complete — REAR BRAKE ONLY	
	13	44002-78	SHIM, piston side (anti-rattle)	Late 80 to * - FX, FXS, FXEF, FXS-80, FXEF-80
			INSULATOR, 1-3/4 round x 5/16 thick	
	14	44004-80		
	15	44005-78	PAD SET	
	16	44007-80	O-RING, caliper piston	Late 80 to - FX, FXS, FXEF, FXS-80, FXEF-60
	17	44008-80	CALIPER AND PISTON ASSEMBLY, outer -	
			REAR BRAKE ONLY	Late 80 to * - FX, FXS, FXEF, FXS-80, FXEF-80
			Consists of:	
			44007-80 0-RING, caliper piston	
			44009-80 BRAKE CALIPER, outer	
			44118—80 PISTON	
			44133-72 DUST BOOT, caliper	
			44146—77 BLEEDER VALVE, caliper	
	18	44009-80	BRAKE CALIPER, outer (black)	Late 80 to * - FX, FXS, FXEF, FXS-80, FXEF-80
	19	44106-80	BRAKE CALIPER, inner	Late 80 to * - FX, FXS, FXEF, FXS-80, FXEF-80
	20	44107-72	MOUNTING PIN	Late 80 to * - FX, FXS, FXEF, FXS-80, FXEF-80
	21	44108-72	LABEL, caliper (3)	Late 80 to * - FX, FXS, FXEF, FXS-80, FXEF-80
	22	44118-80	PISTON	Late 80 to * - FX, FXS, FXEF, FXS-80, FXEF-80
	23	44124-72	PIN, brake pad (2)	
	24	44132-72	WASHER, caliper screw (4)	Late 80 to * - FX, FXS, FXEF, FXS-80, FXEF-80
	25	44133-72	DUST BOOT, caliper	Late 80 to * - FX, FXS, FXEF, FXS-80, FXEF-80
	26	44134-72A	SCREW, 3/8-16 x 2-1/4 12 pt. (4)	
	20	44146-77	BLEEDER VALVE, caliper	
	28	44154-73	ANCHOR ARM, caliper bracket	이 같은 것 같은
	29	44166-73	BRACKET, caliper mounting	
	30	44197-77	LABEL, rear brake caliper (3)	
		44331—73	CALIPER MOUNTING STUD KIT Includes besides mounting stud, locknut & washer: 44124-72 PIN, brake pad (2) 45821-75 BUSHING, caliper mounting bracket -	steel
			45822-75 BUSHING, caliper mounting bracket -	
	31	45151-78	REAR BRAKE HOSE	
	32	45821-75	BUSHING, caliper mounting bracket - long (steel)	Late 80 to * - FX, FXS, FXEF, FXS-80, FXEF-80
	33	45822-75	BUSHING, caliper mounting bracket - short (steel)	Late 80 to * - FX, FXS, FXEF, FXS-80, FXEF-80

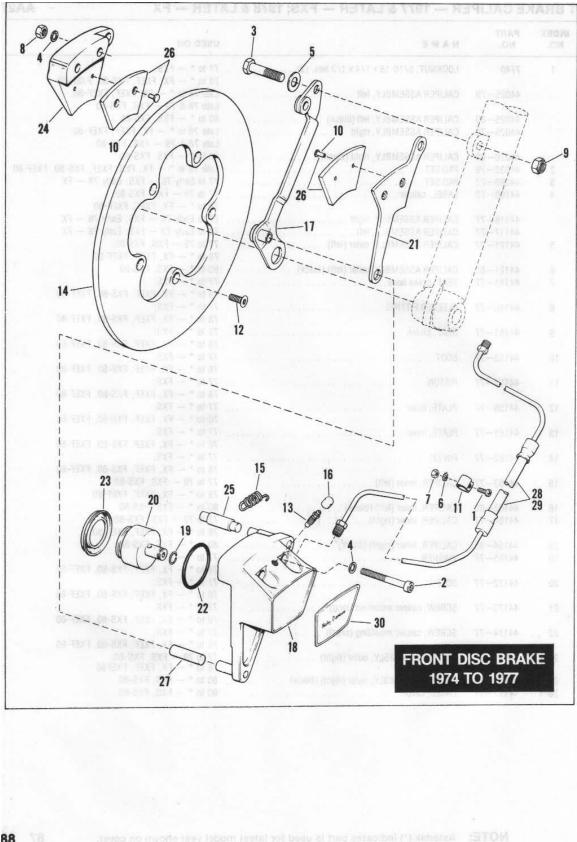
NOTE: Asterisk (*) indicates part is used for latest model year shown on cover.



FRONT BRAKE CALIPER — 1977 & LATER — FXS; 1978 & LATER — FX

RETAIL	INDEX NO.	PART NO.	NAME	USED ON
	1	7740	LOCKNUT, 5/16-18 x 1/4 x 1/2 hex. (2)	77 to * - FXS;
			0-A)	78 to * - FX, FXEF, FXS-80, FXEF-80
		44025-79	CALIPER ASSEMBLY, left	
		TER IL		Late 78 & 79 - FXS, FXS-80
		44025-80	CALIPER ASSEMBLY, left (black)	80 10 " - FX5, FX5-80
		44026-79	CALIPER ASSEMBLY, right	Late 78 to - FX, FXEF, FXEF-60,
				Late 78 & 79 - FXS, FXS-80
		44026-80	CALIPER ASSEMBLY, right (black)	80 10 - FAS, FAS-00
	2	44032-79	PAD SET	Late 78 10 - FA, FAS, FAEF, FAS-00, FAEF-00
	3	44098-77	PAD SET	
	4	44108-72	LABEL, caliper	77 to 79 - FX5, FX5-60,
		Noncommun and		78 to * — FX, FXEF, FXEF-80
		44116-77	CALIPER ASSEMBLY, right	77 to Early 78 - FXS; Early 78 - FX
		44117-77	CALIPER ASSEMBLY, left	77 to Early 78 - FXS; Early 78 - FX
	5	44121-77	CALIPER ASSEMBLY, outer (left)	// to /9 - FXS, FXS-80;
			+	78 to * - FX, FXEF, FXEF-80
	6	44121-80	CALIPER ASSEMBLY, outer (left) (black)	80 to * - FXS, FXS-80
	7	44141-77	SEAT, brake hose	
			BLEEDER FITTING	78 to * - FX, FXEF, FXS-80, FXEF-80
	8	44146-77	BLEEDER FITTING	
				78 to * - FX, FXEF, FXS-80, FXEF-80
	9	44151-77	SEAL, piston	
				78 to * - FX, FXEF, FXS-80, FXEF-80
	10	44153-77	BOOT	
				78 to * - FX, FXEF, FXS-80, FXEF-80
	11	44157-77	PISTON	
				78 to * - FX, FXEF, FXS-80, FXEF-80
	12	44158-77	PLATE, outer	
				78 to * - FX, FXEF, FXS-80, FXEF-80
	13	44161-77	PLATE, inner	
				78 to * - FX, FXEF, FXS-80, FXEF-80
	14	44162-77	PIN (2)	77 to * - FXS;
			15 IS	78 to * - FX, FXEF, FXS-80, FXEF-80
	15	44163-77	CALIPER, inner (left)	77 to 79 - FXS, FXS-80;
				78 to * - FX, FXEF, FXEF-80
	16	44163-80	CALIPER, inner (left) (black)	80 to * - FXS, FXS-80
	17	44164-77	CALIPER, inner (right)	77 to 79 - FXS, FXS-80;
				78 to * - FX, FXEF, FXEF-80
	18	44164-80	CALIPER, inner (right) (black)	80 to * - FXS, FXS-80
	19	44165-77	WASHER	
	1.10			78 to * - FX, FXEF, FXS-80, FXEF-80
	20	44172-77	BOLT	77 to * - FXS;
	20			78 to * - FX, FXEF, FXS-80, FXEF-80
	21	44173-77	SCREW, caliper mounting (long)	77 to * - FXS;
	- 1	11110 11		70 to * EV EVEE EVS.90 EVEE.90
	22	44174-77	SCREW, caliper mounting (short)	77 to * - FXS;
		11117 11	contraction of the second seco	78 to * - FX, FXEF, FXS-80, FXEF-80
	23	44195-77	CALIPER ASSEMBLY, outer (right)	
	20	1100 11		78 to $* - FX$, FXEF, FXEF80
	24	44195-80	CALIPER ASSEMBLY, outer (right) (black)	80 to * - FXS, FXS-80
	25	44197-77	LABEL, caliper	80 to * - FXS, FXS-80

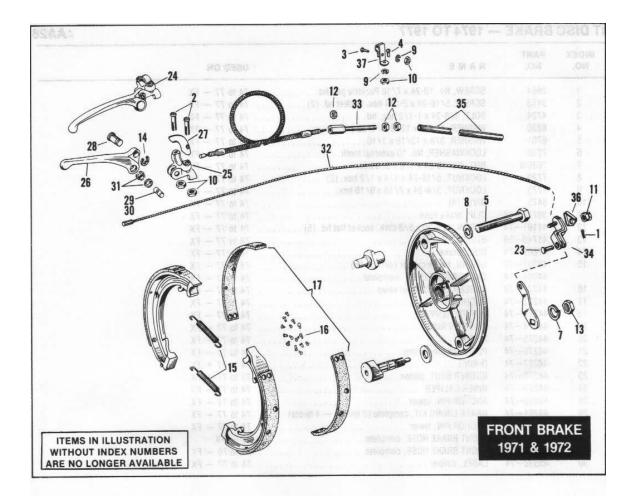
NOTE: Asterisk (*) indicates part is used for latest model year shown on cover.



FRONT DISC BRAKE - 1974 TO 1977

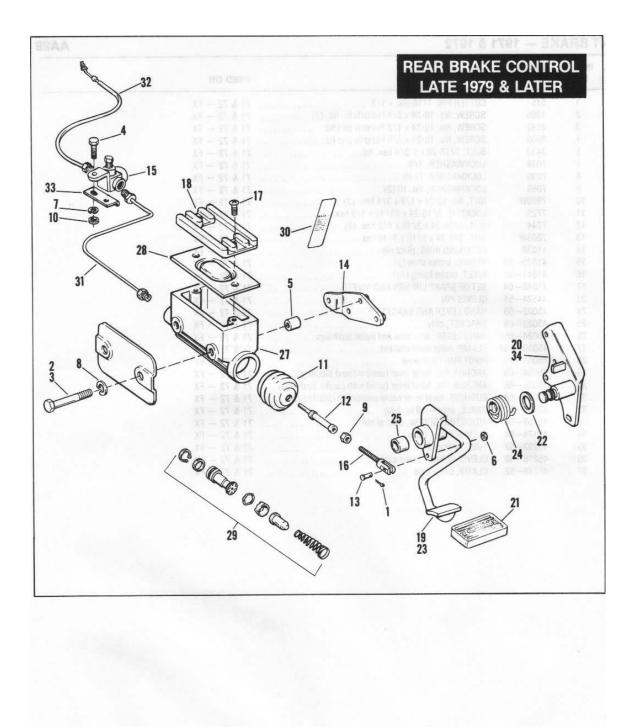
PRICE	INDEX NO.	PART NO.	NAME	USED ON	
	1	2664	SCREW, No. 10-24 x 7/16 Pozidriv pan hd.	74 to 77 - FX	
	2	3453	SCREW, 5/16-24 x 2-1/4 hex. socket hd. (2)	74 to 77 - FX	
	3	4724	BOLT, 3/8-24 x 1-1/2 hex. hd	74 to 77 - FX	
	4	6230	WASHER, 11/32 x 13/32 x 1/32 (4)	74 to 77 - FX	
	5	6701	WASHER, 3/8 x 13/16 x 1/16	74 to 77 - FX	
	6	7220	LOCKWASHER, No. 10 external tooth	74 to 77 - FX	
	7	7620W	NUT, No. 10-24 x 1/8 x 3/8 hex	74 to 77 - FX	
	8	7729	LOCKNUT, 5/16-24 x 1/4 x 1/2 hex. (2)	74 to 77 - FX	
	9	7775	LOCKNUT, 3/8-24 x 7/16 x 9/16 hex.		
	10	8475	RIVET (4)	74 to 77 - FX	
	11	38712-68	CLIP, brake hose	74 to 77 - FX	
	12	41191-74	SCREW, 1/4-20 x 5/8 ctsk. socket flat hd. (5)	74 to 77 - FX	
	13	41749-58	BLEEDER VALVE		
	14	41807-74	DISC, brake	74 to 77 - FX	
	15	43302-77	SPRING, brake caliper (service fix)	74 to 77 - FX	
		44089-74	CALIPER ASSEMBLY, complete	74 to 77 - FX	
	16	44271-74	RUBBER CAP, bleeder valve	74 to 77 - FX	
	17	44272-74	ANCHOR ARM	74 to 77 - FX	
	18	44273-74	OUTER CALIPER	74 to 77 - FX	
	19	44274-74	FRICTION RING	74 to 77 - FX	
- 1	20	44275-74	PISTON	74 to 77 - FX	
	21	44276-74	PLATE, floating lining	74 to 77 - FX	
	22	44277-74	0-RING	74 to 77 - FX	
	23	44278-74	RUBBER BOOT, piston	74 to 77 - FX	
	24	44279-74	INNER CALIPER		
	25	44280-74	ANCHOR PIN, upper	74 to 77 - FX	
	26	44281-74	BRAKE LINING KIT, complete (2 linings - 4 rivets)		
	27	44283-74	ANCHOR PIN, lower		
	28	45519-77	FRONT BRAKE HOSE, complete		
	29	45521-74A	FRONT BRAKE HOSE, complete	and the second second states and the second s	
	30	45532-74	LABEL, caliper		

89



FRONT BRAKE - 1971 & 1972

RETAIL	INDEX NO.	PART NO.	NAME	USED ON	
	a second	515			 <u></u>
	2	1205	COTTER PIN, 1/16 dia. x 1/2	71 & 72 — FX	
1	3	2592	SCREW, No. 10-24 x 3/4 Pozidriv fil. hd. (2)	71 & 72 — FX	
-	4	2660	SCREW, No. 10-24 x 1/2 Pozidriv pan hd.	71 & 72 — FX	
	5	3433	SCREW, No. 10-24 x 3/8 Pozidriv pan hd.	71 & 72 — FX	
	7	7038	BOLT, 7/16-20 x 2-3/4 hex. hd	71 & 72 — FX	
	8	7039	LOCKWASHER, 3/8	71 & 72 — FX	
	9	7069	LOCKWASHER, 7/16	71 & 72 — FX	
	10	7620W	LOCKWASHER, No. 10 (2)	71 & 72 — FX	
	11	7725	NUT, No. 10-24 x 1/8 x 3/8 hex. (2)	71 & 72 — FX	
	12	7744	LOCKNUT, 5/16-24 x 11/16 x 1/2 hex.	71 & 72 — FX	
	12		NUT, 5/16-24 x 3/16 x 1/2 hex. (2)	71 & 72 — FX	
	13	7800W	NUT, 3/8-24 x 5/16 x 9/16 hex.	71 & 72 - FX	
	0.00	11036	RETAINING RING, pivot pin	71 & 72 - FX	
	15	41835-69	SPRING, brake shoe (2)	71 & 72 - FX	
	16	41841-31	RIVET, brake lining (12)	71 & 72 - FX	
1	17	41848-64	SET OF BRAKE LININGS AND RIVETS	71 & 72 - FX	
	23	44524-51	CLEVIS PIN	71 & 72 - FX	
	24	45002-69	HAND LEVER AND BRACKET	71 & 72 - FX	
	25	45023-69	BRACKET, only	71 & 72 - FX	
	26	45024-65A	HAND LEVER, with pins and nylon bushings	71 & 72 - FX	
	27	45030-65A	CLAMP, hand lever bracket	71 & 72 - FX	
	28	45031-65	PIVOT PIN, hand lever	71 & 72 - FX	
	29	45034-68	ANCHOR PIN, hand lever (used without bushings)	71 & 72 - FX	
	30	45036-68	ANCHOR PIN, hand lever (used with plastic bushings)	71 & 72 - FX	
	31	45039-68	BUSHING, hand lever cable anchor pin (plastic) (2)	71 & 72 - FX	
	32	45137-51	CABLE, only - 59 in. long	71 & 72 - FX	
	33	45159-50	ADJUSTING SCREW, control coil	71 & 72 - FX	
	34	45174-64	CLEVIS, brake cable	71 & 72 - FX	
	35	45203-52	TUBE, brake cable	71 & 72 - FY	
/	36	45216-49	CLEVIS CLAMP, brake cable	71 & 72 - FX	
	37	45218-52	CLAMP, cable tube	71 & 72 - FY	

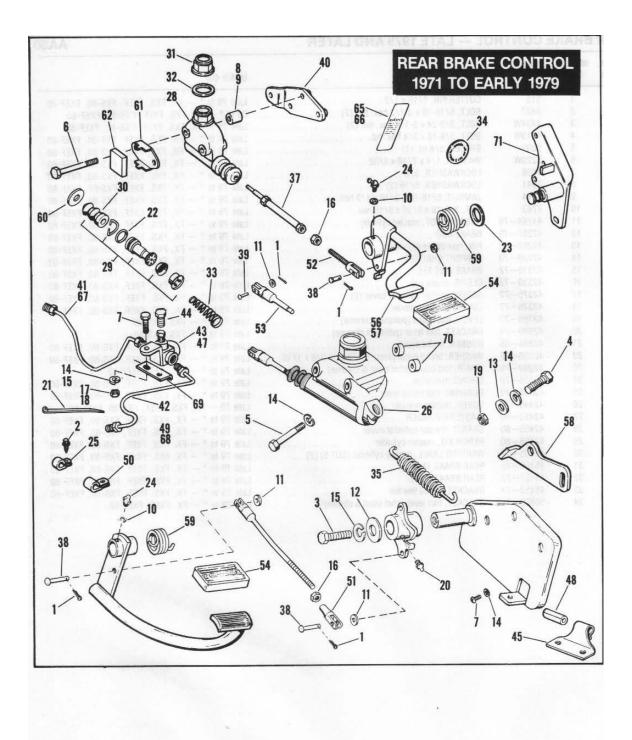


REAR BRAKE CONTROL — LATE 1979 AND LATER

PRICE	INDEX NO.	PART NO.	NAME	USED ON
	1	515	COTTER PIN, 1/16 x 1/2	Late 79 to * - FX, FXS, FXEF, FXS-80, FXEF-80
	2	3427	BOLT, 5/16-18 x 3-1/2 hex. hd. (2)	80 to * - FX, FXS, FXEF, FXS-80, FXEF-80
	3	4434W	BOLT, 3/8-24 x 3-1/4 hex. hd. (2)	Late 79 - FX, FXS, FXEF, FXS-80, FXEF-80
	4	4713W	BOLT, 3/8-16 x 3/4 hex. hd	Late 79 to * - FX, FXS, FXEF, FXS-80, FXEF-80
	5	5890	SPACER, 5/8 rd. (2)	Late 79 to * - FX, FXS, FXEF, FXS-80, FXEF-80
	6	6220W	WASHER, 1/4 x 7/16 x 1/32	Late 79 to * - FX, FXS, FXEF, FXS-80, FXEF-80
	7	7038	LOCKWASHER, 3/8	Late 79 to * - FX, FXS, FXEF, FXS-80, FXEF-80
	8	7041	LOCKWASHER, 5/16 (2)	Late 79 to * - FX, FXS, FXEF, FXS-80, FXFF-80
	9	7744	JAMNUT, 5/16-24 x 3/16 x 1/2 hex.	Late 79 to * - FX, FXS, FXEF, FXS-80, FXFF-80
	10	7783	NUT, 3/8-16 x 5/16 x 9/16 hex	Late 79 to * - FX, FXS, FXFF, FXS-80, FXFF-80
	11	41764-79	RUBBER BOOT, master cylinder	Late 79 to * - FX, FXS, FXEF, FXS-80, FXFF-80
	12	42257-79	BRAKE ROD	Late 79 to * - FX, FXS, FXFF, FXS-80, FXFF-80
	13	42269-30	PIN, rear brake rod clevis	Late 79 to * - FX, FXS, FXFF, FXS-80, FXFF-80
	14	42299-79	SUPPORT BRACKET	Late 79 to * - FX, FXS, FXEF, FXS-80, FXEF-80
	15	42318-72	BRAKE LINE TEE	Late 79 to * - FX, FXS, FXFF, FXS-80, FXFF-80
	16	42330-72	CLEVIS, brake rod	Late 79 to * - FX, FXS, FXFF, FXS-80, FXFF-80
	17	42375-77	SCREW, master cylinder cover (2)	Late 79 to * - FX, FXS, FXFF, FXS-80, FXFF-80
	18	42376-77	COVER, master cylinder	Late 79 to * - FX, FXS, FXFF, FXS-80, FXFF-80
	19	42388-79	LEVER, foot brake (polished chrome)	Late 79 to * - FXS. FXS-80
	20	42389-79	BRACKET, foot lever (polished chrome)	
	21	42394-65	RUBBER, brake pedal	
	22	42396-79	WASHER, brake pedal pivot, 1-1/64 x 1-3/8 x 1/16	Late 79 to * - FX, FXS, FXFF, FXS-80, FXFF-80
	23	42399-79	LEVER, foot brake (shot blast & chrome)	Late 79 to * - FX FXFF FXFF-80
	24	42425-79	SPRING, foot lever	Late 79 to * - FX, FXS, FXFF, FXS-80, FXFF-80
	25	42435-79	BUSHING, foot brake lever	Late 79 to * - FX, FXS, FXFF, FXS-80, FXFF-80
	26	42440-79	COVER, master cylinder	Late 79 - FX, FXS, FXEF, FXS-80, FXFF-80
	27	42453-80	MASTER CYLINDER	Late 79 to * - FX, FXS, FXEF, FXS-80, FXFF-80
	28	42455-80	GASKET, master cylinder cover	Late 79 to * - FX, FXS, FXFF, FXS-80, FXFF-80
	29	42456-80	REPAIR KIT, master cylinder	Late 79 to * - FX, FXS, FXEF, FXS-80, FXFF-80
	30	45105-77	WARNING LABEL, master cylinder (DOT 5) (2)	Late 79 to * - FX, FXS, FXEF, FXS-80, FXEF-80
	31	45150-79	REAR BRAKE TUBE	Late 79 to * - FX, FXS, FXEF, FXS-80, FXEF-80
	32	45151-78	REAR BRAKE HOSE	Late 79 to * - FX, FXS, FXFF, FXS-80, FXFF-80
	33	45152-78	BRACKET, brake line tee	Late 79 to * - FX, FXS, FXEF, FXS-80, FXEF-80
	34	50800-71B	BRACKET, foot lever (shot blast & chrome)	Late 79 to * - FX, FXEF, FXEF-80

NOTE: Asterisk (*) indicates part is used for latest model year shown on cover.

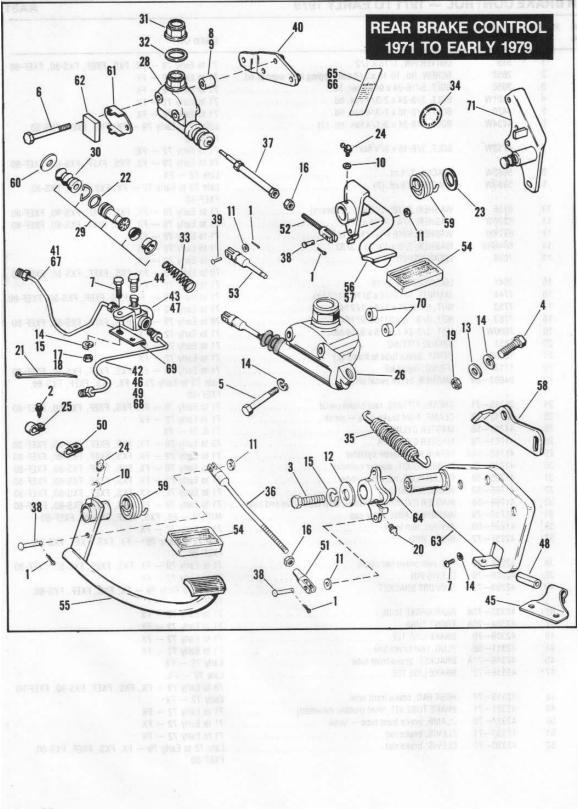
93



REAR BRAKE CONTROL - 1971 TO EARLY 1979

PRICE	INDEX NO.	PART NO.	NAME	USED ON
	1	515	COTTER PIN, 1/16 x 1/2	71 to Early 79 - FX, FXS, FXEF, FXS-80, FXEF-80
	2	2652	SCREW, No. 10-16 x 3/8 self tapping hex. washer hd	71 to Early 72 - FX
	3	3956	BOLT, 5/16-24 x 9/16 hex. hd.	71 to Early 72 - FX
	4	4401W	BOLT, 3/8-24 x 2-3/4 hex. hd	71 to Early 72 - FX
	5	4420	BOLT, 3/8-16 x 2-3/4 hex. hd.	71 to Early 72 - FY
	6	4434W	BOLT, 3/8-24 x 3-1/4 hex. hd. (2)	Late 72 to Early 70 - EV EVE EVE EVE O
			BOLT, 3/8-16 x 3/4 hex. hd	
	7	4713W	SPACER, 3/4 rd.	71 to Early 72 — FX; 78 to Early 79 — FX, FXS, FXEF, FXS-80, FXEF-80
	8	5982W	SPACER, 3/4 rd.	Late 72 - FX
	9	5983W	SPACER, 5/8 rd. (2)	Late 72 to Early 79 - FX, FXS, FXEF, FXS-80,
	10	6156	WASHER, 3/16 x 3/8 x 1/32 (brass)	71 to Farly 70 - FY FYS FYEE FYS. OD FYEE OD
	11	6220W	WASHER, 1/4 x 7/16 x 1/32	71 to Early 70 EV EVE EVE EVE 00 EVEF 00
	12	6229W	WASHER, 5/16 x 1-1/16 x 1/16	71 to Early 79 - FX, FXS, FXEF, FXS-80, FXEF-80
	13	6448HB	WASHER, 37 10 X 1-17 10 X 17 10	71 to Early 72 - FX
	14	7038	WASHER, 3/8 x 13/16 x 3/32	71 to Early 72 - FX
	14	1030	LOCKWASHER, 3/8	
	45	70.11	LOCKWASHER, 5/16	78 to Early 79 - FX, FXS, FXEF, FXS-80, FXEF-80
	15	7041	LUCKWASHER, 5/16	71 to Early 72 - FX
	16	7744	JAMNUT, 5/16-24 x 3/16 x 1/2 hex	71 to Early 79 - FX, FXS, FXEF, FXS-80, FXEF-80
	17	7753	NUT, 5/16-24 x 1/4 x 1/2 hex	71 to Early 72 - FX
	18	7783	NUT, 3/8-16 x 5/16 x 9/16 hex	78 to Early 79 - FX, FXS, FXEF, FXS-80, FXEF-80
	19	7800W	NUT, 3/8-24 x 5/16 x 9/16 hex	71 to Early 72 - FX
	20	9851	GREASE FITTING	71 to Early 72 - FX
	21	10006	STRAP, brake tube to frame (2)	71 to Early 72 - EX
	22	11137	O-RING, repair kit	71 to Early 70 - EV EVE EVEE EVE an EVEE on
	23	24692-54	WASHER, brake pedal pivot	Late 73 to Early 79 - FX, FXS, FXEF, FXS-80, FXEF-80, FXEF-80
	24	25715-71	CREASE EITTING roor brake padal	
	25	38712-68	GREASE FITTING, rear brake pedal	71 to Early 79 - FX, FXS, FXEF, FXS-80, FXEF-80
			CLAMP, front brake tube — small	71 to Early $72 - FX$
	26	41761-58	MASTER CYLINDER	71 & 72 — FX
	28	41761-78	MASTER CYLINDER	73 to Early 79 - FX, FXS, FXEF, FXS-80, FXEF-80
	29	41762—58A	REPAIR KIT, master cylinder	71 to Early 79 - FX, FXS, FXEF, FXS-80, FXEF-80
	30	41764-70	RUBBER BOOT, master cylinder	71 to Early 79 - FX, FXS, FXEF, FXS-80, FXEF-80
	31	41765-58	FILLER PLUG, master cylinder	71 to Early 79 - FX, FXS, FXEF, FXS-80, FXEF-80
	32	41766-58	WASHER, filler plug	71 to Early 79 - FX, FXS, FXFF, FXS-80, FXFF-80
	33	41769-58	MASTER CYLINDER SPRING, with cap, valve and seat	71 to Early 79 - FX, FXS, FXEF, FXS-80, FXEF-80
	34	41786-79	WARNING LABEL, filler cap	MID 79 - FX FXS FXFF FXS-80 FXFF-80
	35	41835-69	SPRING, foot lever	71 to Early 72 - EY
	37	42257-72	BRAKE ROD	Late 72 to Early 79 - FX, FXS, FXEF, FXS-80,
	38	42269-30	PIN, rear brake rod clevis	71 to Early 70 EV EVE EVE EVE ON EVER ON
	39	42269-70	CLEVIS PIN	71 to Cally 79 - FX, FXS, FXEF, FXS-80, FXEF-80
	40	42299-72	SUPPORT BRACKET	Late 72 to Early 79 - FX, FXS, FXEF, FXS-80,
		40000 701	REAR BRAKE TUBE	FXEF-80
	41	42303-70A	REAR BRAKE TUBE	/1 to Early 72 - FX
	42	42304-70A	FRONT TUBE	71 to Early 72 - FX
	43	42309-70	BRAKE LINE TEE	71 to Early 72 - FX
	44	42311-58	PLUG, rear brake line	71 to Early 72 - FX
	45	42314-71A	BRACKET, brake front tube	Early 72 - FX
	47	42318-72	BRAKE LINE TEE	Late 72 - FX;
	48	42319-72	HOSE PAD, brake front tube	78 to Early 79 - FX, FXS, FXEF, FXS-80, FXEF-80
	49	42321-71	RRAKE TILDE KIT front (rubber mounted)	Z1 to Forth Z0 EV
			BRAKE TUBE KIT, front (rubber mounted)	
	50	42327-70	CLAMP, brake front tube — large	/1 to Early 72 - FX
	51	42330-71	CLEVIS, brake rod	71 to Early 72 - FX
	52	42330-72	CLEVIS, brake rod	Late 72 to Early 79 — FX, FXS, FXEF, FXS-80, FXEF-80

95

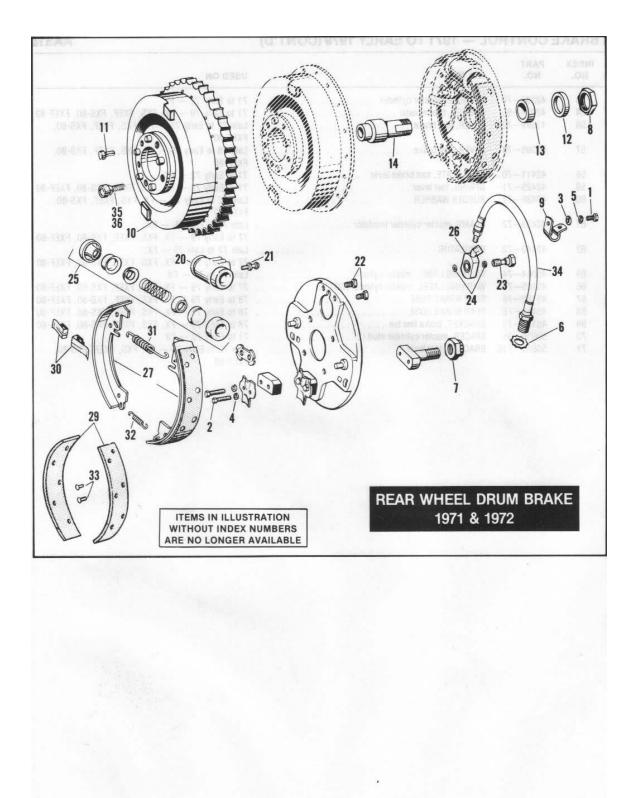


REAR BRAKE CONTROL — 1971 TO EARLY 1979 (CONT'D)

RETAIL PRICE	INDEX NO.	PART NO.	NAME	USED ON
	53	42333-70	PLUNGER, master cylinder	71 to Early 72 - FX
	54	42394-65	RUBBER, brake pedal	
-	56	42399—72A	LEVER, foot brake	
	57	42399—78	LEVER, foot brake	Late 78 to Early 79 — FX, FXS, FXEF, FXS-80, FXEF-80
	58	42411-70	STOP PLATE, foot brake lever	71 to Early 72 - FX
	59	42425-71	SPRING, foot lever	
	60	42436-72	RUBBER WASHER	Late 72 to Early 79 — FX, FXS, FXEF, FXS-80, FXEF-80
	61	42439-72	CLAMP, master cylinder insulator	Late 72 to Late 75 — FX; 77 to Early 79 — FX, FXS, FXEF, FXS-80, FXEF-80
	62	42440-72	INSULATOR	
	65	45044-74	WARNING LABEL, master cylinder	Late 74 to 76 - FX
	66	45105-77	WARNING LABEL, master cylinder (DOT 5)	77 to Early 79 - FX, FXS, FXEF, FXS-80, FXEF-80
2	67	45150-78	REAR BRAKE TUBE	
	68	45151-78	REAR BRAKE HOSE	78 to Early 79 - FX, FXS, FXEF, FXS-80, FXEF-80
	69	45152-78	BRACKET, brake line tee	78 to Early 79 - FX, FXS, FXEF, FXS-80, FXEF-80
	70	50668-35		
	71	50800-71B	BRACKET, foot lever	

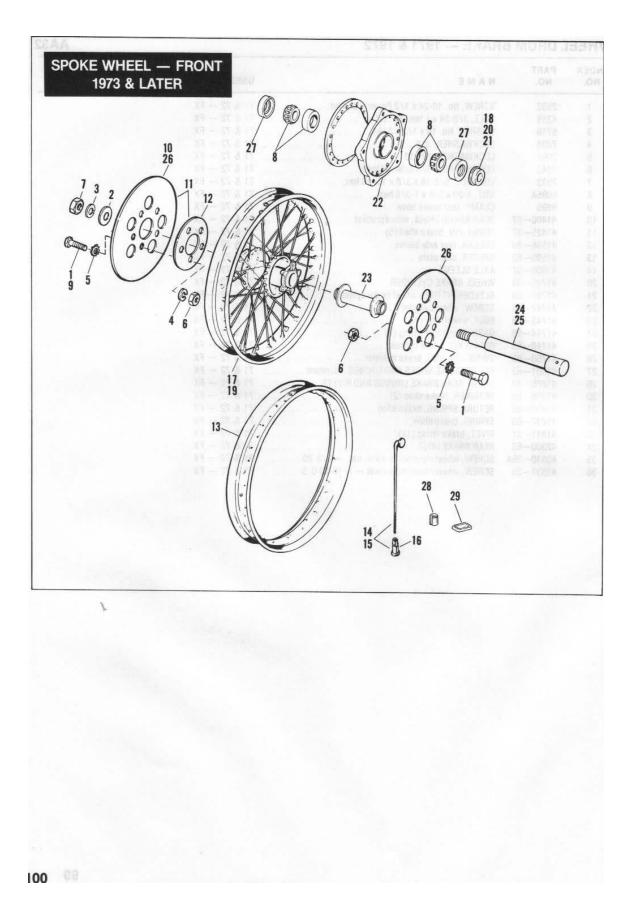
ETBERION VION TUCH TO BIOA NAVA JEDNOLI ON SE

FXEF-80



REAR WHEEL DRUM BRAKE - 1971 & 1972

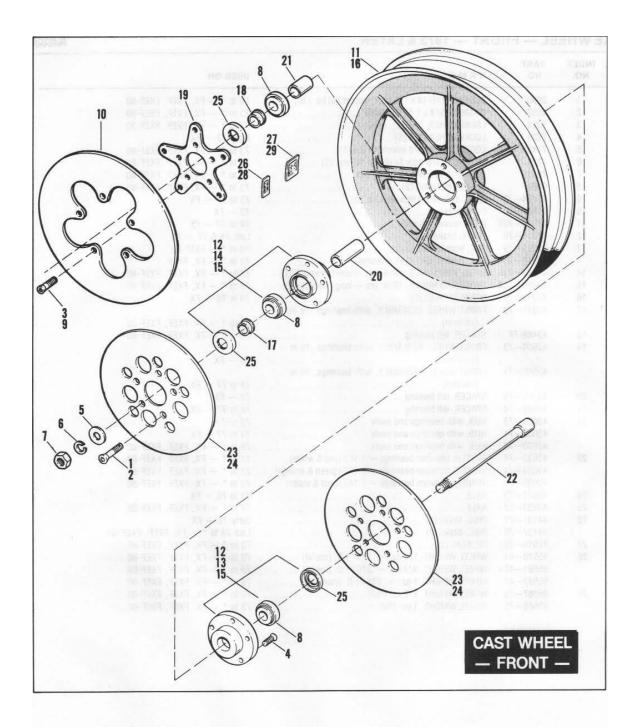
PRICE	INDEX NO.	PART NO.	NAME	USED ON
	1	2592	SCREW, No. 10-24 x 1/2 Pozidriv pan hd.	71 & 72 — FX
	2	4319	BOLT, 3/8-24 x 1 hex. hd. (2)	71 & 72 — FX
1	3	6716	WASHER, No. 10 x 1/2 x 3/64	71 & 72 — FX
	4	7038	LOCKWASHER, 3/8	71 & 72 — FX
	5	7069	LOCKWASHER, No. 10	71 & 72 — FX
	6	7242	LOCKWASHER, 5/8 external tooth	71 & 72 — FX
	7	7993	LOCKNUT, 5/8-18 x 3/8 x 15/16 hex.	71 & 72 — FX
	8	8095A	NUT, 1-20 x 3/8 x 1-3/8 hex	71 & 72 — FX
	9	9995	CLAMP, rear brake hose	71 & 72 — FX
	10	41400-67	REAR BRAKE DRUM, with sprocket	71 & 72 — FX
	11	41425-37	DOWEL PIN, brake shell (5)	71 & 72 — FX
	12	41596-30	COLLAR, rear axle sleeve	71 & 72 - FX
	13	41596-63	SPACER, side plate	71 & 72 — FX
	14	41600-67	AXLE SLEEVE	
	20	41740-63	WHEEL BRAKE CYLINDER	71 & 72 — FX
	21	41741-63	BLEEDER FITTING, wheel brake cylinder	71 & 72 — FX
	22	41742-58	SCREW, wheel cylinder	71 & 72 — FX
	23	41743-58	BOLT, wheel cylinder	
	24	41744-58	GASKET, cylinder fitting (2)	71 & 72 — FX
	25	41748-63	REPAIR KIT, wheel cylinder	
	26	41750-63	SWIVEL FITTING, brake cylinder	71 & 72 — FX
	27	41801-63	SET OF BRAKE SHOES AND LININGS, standard	71 & 72 — FX
	29	41808-63	SET OF REAR BRAKE LININGS AND RIVETS	71 & 72 — FX
	30	41835-58	RETAINER, brake shoe (2)	71 & 72 — FX
	31	41836-63	RETURN SPRING, brake shoe	71 & 72 — FX
	32	41837-63	SPRING, brake shoe	71 & 72 — FX
	33	41841-31	RIVET, brake lining (18)	71 & 72 - FX
	34	42300-63	REAR BRAKE HOSE	
	35	43530-35A	SCREW, wheel mounting socket, std 3/8-20	71 & 72 — FX
	36	43531-35	SCREW, wheel mounting socket - 7/16-20 0.S.	71 & 72 — FX



SPOKE WHEEL - FRONT - 1973 & LATER

PRICE	INDEX NO.	PART NO.	NAME	USED ON	
	1	3680	SCREW, 5/16-18 x 7/8 ctsk. socket flat hd. (10)	78 to * - FX, FXEF, FXEF-80	
	2	6653	WASHER, 5/8 x 1-5/16 x 3/32	73 to * - FX, FXEF, FXEF-80	
1	3	7022	LOCKWASHER, 5/8	73 to * - FX, FXEF, FXEF-80	
	4	7038	LOCKWASHER, 3/8 (5)		
	5	7145W	LOCKWASHER, 3/8 external tooth (5)		
	6	7778	LOCKNUT, 3/8-16 x 7/16 x 9/16 hex. (5)		
	7	7813	NUT, 5/8-18 x 9/16 x 15/16 hex	- A second se Second second s Second second se	
	8	9052	ROLLER BEARING (2)		0
	9	41198-73	BOLT, 3/8-16 x 1 thin hex. hd. (5)		
	10	41807-73	DISC, brake		
	11	41806-72B	DISC, brake with plate		
	12	41814-76	PLATE, brake disc		
	13	43001-79	RIM, front wheel, 19 in.		
	10	43018-73	RIM, front wheel, 19 in. (chrome)		
	14	43024-73A	SPOKE AND NIPPLE, 19 in. rim — short (metric) (20)		
	15	43025-73A	SPOKE AND NIPPLE, 19 in. rim — long (metric) (20)		
	16	43099-29	SPOKE NIPPLE (20)		
	17	43341-78	FRONT WHEEL ASSEMBLY, with bearings, 19 in.		
	1000	100.07.000.000.000.000	(chrome)		
	18 19	43488-77 43509—73	SPACER, left bearing FRONT WHEEL ASSEMBLY, with bearings, 19 in.	78 to * - FX, FXEF, FXEF-80	
		43509-74	(chrome) FRONT WHEEL ASSEMBLY, with bearings, 19 in.	73 — FX	
			(chrome)	74 to 77 - FX	
	20	43548-73	SPACER, left bearing	73 — FX	
	21	43548-74	SPACER, left bearing	74 to 77 - FX	
	22	43600-73	HUB, with bearings and seals	73 — FX	
		43600-74	HUB, with bearings and seals	74 to 77 - FX	
		43600-78	HUB, with bearings and seals	78 to * - FX, FXEF, FXEF-80	
	23	43633-74	SPACER, between bearings - 2.162 (red & white)	73 to * - FX, FXEF, FXEF-80	
		43634-74	SPACER, between bearings - 2.177 (green & orange)	73 to * - FX, FXEF, FXEF-80	
		43635-74	SPACER, between bearings - 2.148 (gold & violet)	73 to * - FX, FXEF, FXEF-80	
	24	43871-73	AXLE	73 to 76 - FX	
	25	43883-77	AXLE	77 to * - FX, FXEF, FXEF-80	
	26	44137-77	DISC, brake (2)		
		44137-79	DISC, brake (2)		80
	27	47519-72	OIL SEAL (2)		
	28	95578-41	WHEEL WEIGHT, 1/2 oz275" I.D. (round)		
	88	95581-47	WHEEL WEIGHT, 3/4 oz275"1.D. (round)		
		95582-47	WHEEL WEIGHT, 1 oz. — .275" I.D. (round)		
	29	95587-75	WHEEL WEIGHT, 1/2 oz. (flat)		
		95588-75	WHEEL WEIGHT, 1 oz. (flat)		

NOTE: Asterisk (*) indicates part is used for latest model year shown on cover. 101

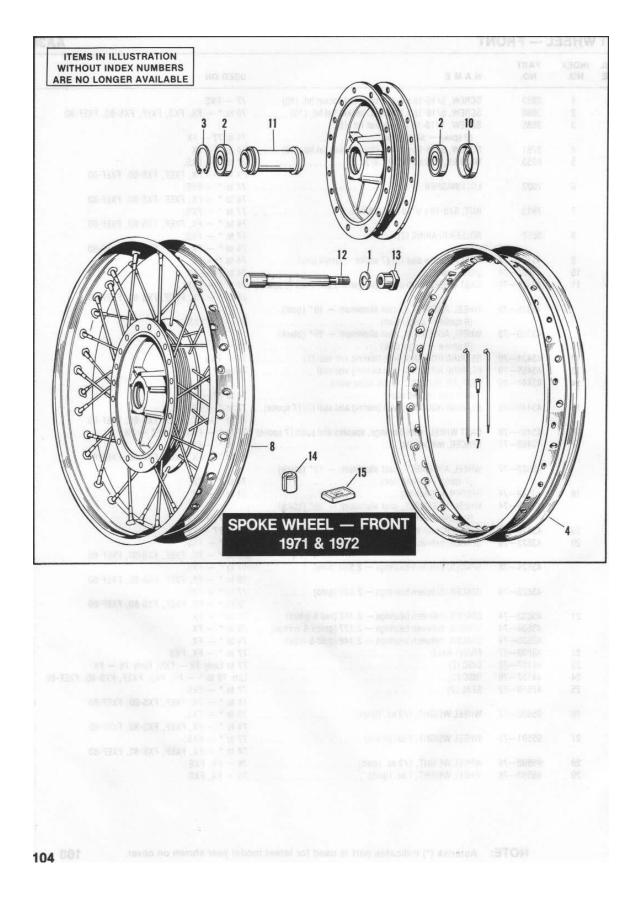


CAST WHEEL - FRONT

PRICE	INDEX NO.	PART NO.	NAME	
	1	2853	SCREW, 5/16-18 x 1-1/2 ctsk. flat socket hd. (10)	77 — FXS
	2	3680	SCREW, 5/16-18 x 7/8 ctsk. socket flat hd. (10)	
	3	3685	SCREW, 5/16-18 x 1 socket hd. (5)	
		0000	(9 spoke — single disc)	74 to 77 - FX
	4	3781	SCREW, 5/16-18 x 1-1/4 ctsk. socket flat hd. (10)	
	5	6653	WASHER, 5/8 x 1-5/16 x 3/32	
	Э	0055	WASHER, 5/6 X 1-5/ 10 X 5/ 52	
		7000		74 to * - FX, FXEF, FXS-80, FXEF-80
	6	7022	LOCKWASHER, 5/8	
				74 to * - FX, FXEF, FXS-80, FXEF-80
	7	7813	NUT, 5/8-18 x 9/16 x 15/16 hex	
				74 to * - FX, FXEF, FXS-80, FXEF-80
	8	9052	ROLLER BEARING (2)	77 to * - FXS;
			Careford and a set of the set	74 to * - FX, FXEF, FXS-80, FXEF-80
	9	41191-74	SCREW, brake disc (5) (7 spoke — single disc)	74 to * - FX
	10	41807-74	DISC, brake	
	11	43311-78	CAST WHEEL, with bearings, spacers and seals (9 spoke)	
				78 to * - FX, FXEF, FXS-80, FXEF-80
	1171	43315-78	WHEEL ASSEMBLY, cast aluminum — 19" (gold)	10 to 11X, TAEL, TAO 00, TAEL 00
		43313-70		70 EV EVC
		10000 70	(9 spoke — single disc)	78 — FX, FXS
		43320-78	WHEEL ASSEMBLY, cast aluminum - 19" (black)	70 54 540
	PH	11	(9 spoke — single disc)	
	12	43434-79	BEARING HOUSING, with bearing and seal (2)	
	13	43435-79	BEARING HOUSING, with bearing and seal	74 to 77 — FX
	14	43444-79	BEARING HOUSING — left (disc side)	
			with bearing and seal	74 to 77 - FX
	15	43445-79	BEARING HOUSING, with bearing and seal (2) (7 spoke)	77 to * - FXS;
1.15				78 to * - FX, FXEF, FXS-80, FXEF-80
	16	43461-78	CAST WHEEL, with bearings, spacers and seals (7 spoke)	
	17	43488-77	SPACER, left bearing	
		10100 11		78 to * - FX, FXEF, FXS-80, FXEF-80
		43522-77	WHEEL ASSEMBLY, cast aluminum - 19" (black)	10 10 11, 17, 17, 17, 00, 17, 11 00
		43322-11	(7 spoke — single disc)	74 40 * 54
	40	10510 71		
	18	43548-74	SPACER, left bearing	74 to FX
		43615-74	WHEEL ASSEMBLY, cast aluminum — 19" (black)	
			(9 spoke — single disc)	
	19	43618-74	ADAPTER, brake disc (9 spoke — single disc)	
	20	43623-78	SPACER, between bearings - 2.564 (violet)	77 to * - FXS;
				78 to * - FX, FXEF, FXS-80, FXEF-80
		43624-78	SPACER, between bearings - 2.550 (pink)	77 to * - FXS;
				78 to * - FX, FXEF, FXS-80, FXEF-80
		43625-78	SPACER, between bearings - 2.536 (gold)	
		10020 10		78 to * - FX, FXEF, FXS-80, FXEF-80
	21	43633-74	SPACER, between bearings - 2.162 (red & white)	
	21		SPACER, between bearings — 2.102 (red & write)	
		43634-74		
	00	43635-74	SPACER, between bearings — 2.148 (gold & violet)	
	22	43883-77	FRONT AXLE	
	23	44137-77	DISC (2)	
	24	44137-79	DISC (2)	
	25	47519-72	SEAL (2)	77 to * - FXS;
				74 to * - FX, FXEF, FXS-80, FXEF-80
	26	95590-77	WHEEL WEIGHT, 1/2 oz. (black)	77 to * - FXS;
				74 to * - FX, FXEF, FXS-80, FXEF-80
	27	95591-77	WHEEL WEIGHT, 1 oz. (black)	
	-1	00001 11		74 to * - FX, FXEF, FXS-80, FXEF-80
	28	95592-78	WHEEL WEIGHT, 1/2 oz. (gold)	and the second
	28			
	74	95593-78	WHEEL WEIGHT, 1 oz. (gold)	10 - FA, FAS

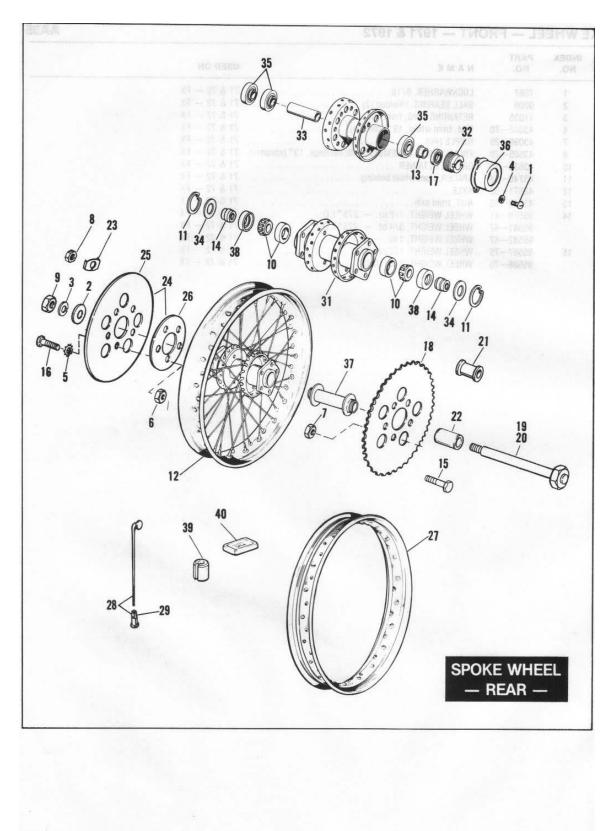
NOTE: Asterisk (*) indicates part is used for latest model year shown on cover. 103

~~



SPOKE WHEEL — FRONT — 1971 & 1972

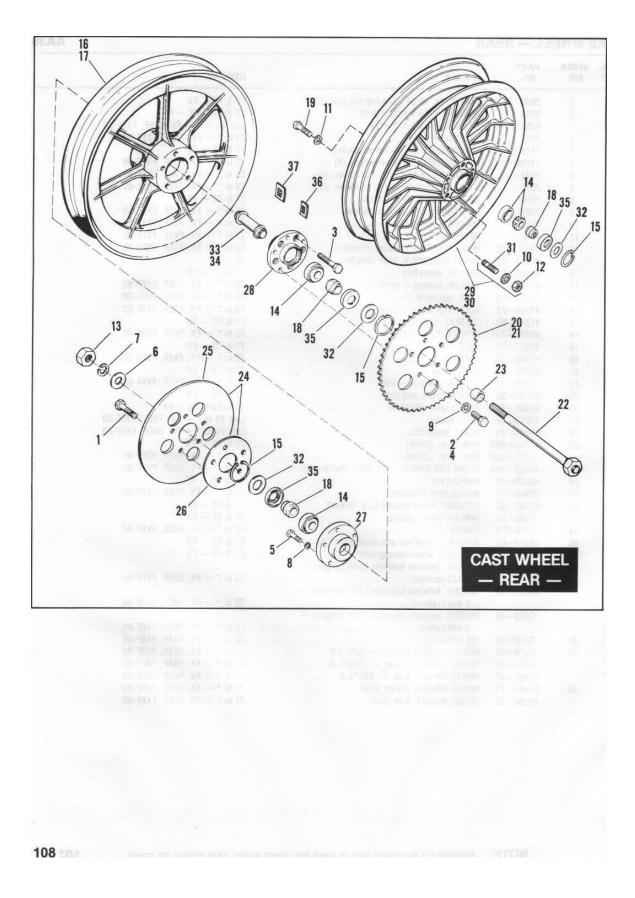
RETAIL	INDEX NO.	PART NO.	N A M E	USED ON		
	1	7067	LOCKWASHER, 9/16	71 & 72 — FX		
	2	9009	BALL BEARING, shielded (2)	71 & 72 — FX		
C	3	11035	RETAINING RING, front hub	71 & 72 — FX		
	4	43002-70	RIM, front wheel, 19" (chrome)	71 & 72 — FX		
	7	43099-29	NIPPLE (40)	71 & 72 — FX		
	8	43505-70	FRONT WHEEL ASSEMBLY, with bearings, 19" (chrome).	71 & 72 - FX		
	10	43636-52	GREASE RETAINER	71 & 72 — FX		
	11	43740-64	SPACER, front wheel bearing	71 & 72 — FX		
	12	43871-52	AXLE	71 & 72 — FX		
	13	43886-52	NUT, front axle	71 & 72 — FX		
	14	95578-41	WHEEL WEIGHT, 1/2 oz275" I.D.	71 & 72 - FX		
		95581-47	WHEEL WEIGHT, 3/4 oz275" I.D			
		95582-47	WHEEL WEIGHT, 1 oz275" I.D			
	15	95587-75	WHEEL WEIGHT, 1/2 oz. (flat)			
	15	95588-75	WHEEL WEIGHT, 1 oz. (flat)	71 & 72 - FX		



SPOKE WHEEL - REAR

RETAIL	INDEX NO.	PART NO.	NAME	USED ON	
19	1	2660	SCREW, No. 10-24 x 3/8 Pozidriv pan hd. (2)	71 & 72 — FX	
	2	6653	WASHER, 5/8 x 1-5/16 x 3/32	73 to Early 78 - FX	
		6655	WASHER, 5/8 x 1-1/2 x 1/8	Late 78 to * - FX, FXEF, FXEF-80	
	3	7022	LOCKWASHER, 5/8		
	4	7118	LOCKWASHER, No. 10 internal tooth (2)		
	5	7145W	LOCKWASHER, 3/8 external tooth (5)	73 to * - FX, FXEF, FXEF-80	
	6	7778	LOCKNUT, 3/8-16 x 7/16 x 9/16 hex. (5)	73 to * - FX, FXEF, FXEF-80	
	7	7825	LOCKNUT, 7/16-20 x 7/16 x 5/8 hex. (5)	73 to * - FX, FXEF, FXEF-80	
	8	7980	NUT, 5/8-18 x 7/16 x 7/8 hex.	71 & 72 - FX	
	9	7986	NUT, 5/8-18 x 7/16 x 1-1/16 hex.	73 to * - FX, FXEF, FXEF-80	
	10	9052	ROLLER BEARING (2)	73 to * - FX, FXEF, FXEF-80	
	11	11027	RETAINING RING (2)	73 to * - FX FXEF, FXEF-80	
	12	40968-73	WHEEL ASSEMBLY, 16 in. (chrome)	73 to * - FX, FXEF, FXEF-80	
	12	40981-73	WHEEL ASSEMBLY, 16 in. (black)	78 — FX	
	10	41196-55	SPACER, wheel hub	71 & 72 - FX	
	13 14	41196-73	SPACER, bearing — outer (2)	73 to * - FX FXFF FXFF-80	
			BOLT, rear sprocket (5)	73 to $* - EX EXEE EXEE-80$	
	15	41197-73	BOLT, 3/8-16 x 1 thin hex. hd. (5)	73 to * - FX FXFF FXFF-80	
	16	41198-73	OIL SEAL, wheel bearing	71 & 72 - FY	
	17	41210-55	SPROCKET, rear wheel	72 to * _ EV EVEE EVEE.80	
	18	41470-73A			
	19	41552-67	AXLE		
	20	41552-73	AXLE		
	21	41595-67	SPACE, axleSPACER, rear axle — left	71 & 72 - FA	
	22	41595-73	SPACER, rear axie — lett	73 10 - FA, FAEF, FAEF-00	
	23	41603-32	LOCKWASHER, axle nut	$71 \otimes 72 = FX$	
	24	41806-72B	DISC, brake, with plate	13 IU Edily 70 - FA	
	25	41813-79	DISC, brake	Late 70 to * FX FXEF, FXEF 00	
	26	41814-76	PLATE, brake disc		
	27	43006-40A	RIM, 16 in. (black)		
		43007-40A	RIM, 16 in. (chrome)	71 to - FX, FXEF, FXEF-80	
	28	43032-40A	SPOKE AND NIPPLE, 16 in. rim — metric (40)		
	29	43099-29	NIPPLE (40)	/1 to /b - FX	
	31	43540-73	WHEEL HUB, complete	73 to - FX, FXEF, FXEF-80	
	32	43542-67	LOCKNUT, wheel bearing (L.H. thread)		
	33	43549-67	SPACER, wheel bearing		
	34	43559-73	WASHER (2)	73 to * - FX, FXEF, FXEF-80	
	35	43577-67	BEARING, wheel hub and brake drum (3)		
	36	43592-70	RETAINER, wheel bearing locknut	71 & 72 — FX	
	37	43601-78	SPACER, between bearings (with flanges) -		
			4.420 (orange)	73 to * - FX, FXEF, FXEF-80	
		43602-78	SPACER, between bearings (with flanges) -		
			4.434 (yellow)	73 to * - FX, FXEF, FXEF-80	
		43603-78	SPACER, between bearings (with flanges) -		
			4.448 (white)	/3 10 FX, FXEF, FXEF-80	
	38	47519-58	OIL SEAL (2)	/3 ID - FX, FXEF, FXEF-80	
	39	95578-41	WHEEL WEIGHT, 1/2 oz275" I.D	/1 to +X, +XEF, +XEF-80	
		95581-47	WHEEL WEIGHT, 3/4 oz275" I.D	/1 to * - FX, FXEF, FXEF-80	
		95582-47	WHEEL WEIGHT, 1 oz275" 1.D	71 to * - FX, FXEF, FXEF-80	
	40	95587-75	WHEEL WEIGHT, 1/2 oz. (flat)	71 to * - FX, FXEF, FXEF-80	
		95588-75	WHEEL WEIGHT, 1 oz. (flat)	71 to * - FX, FXEF, FXEF-80	

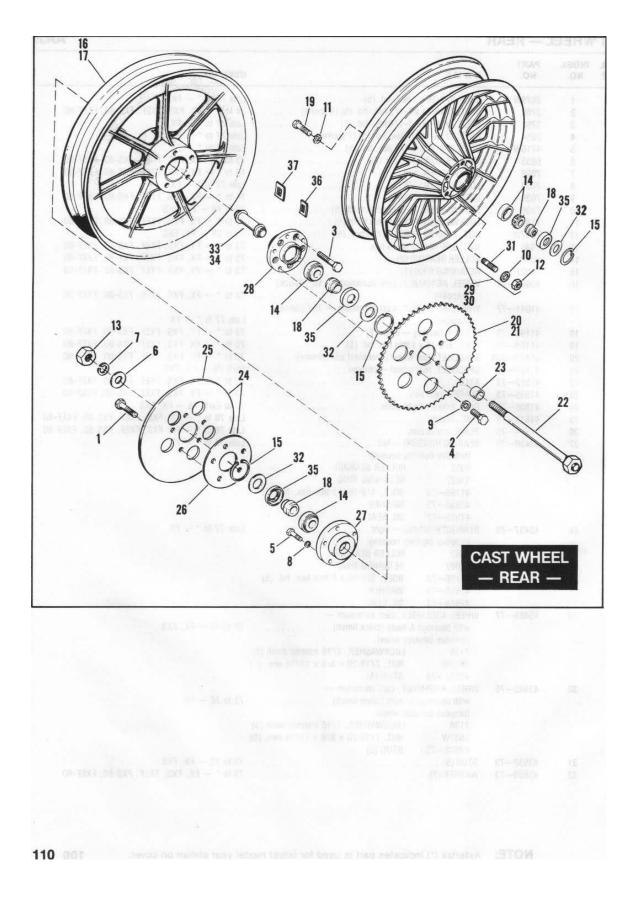
NOTE: Asterisk (*) indicates part is used for latest model year shown on cover. 107



CAST WHEEL - REAR

RETAIL PRICE	INDEX NO.	PART NO.	NAME	USED ON
	1	2879W	BOLT, 3/8-16 x 1 hex. hd. (5)	Late 77 to * - FX
	2	3769	BOLT, 7/16-14 x 1-1/2 hex. hd. (5) (9 spoke)	74 to * - FX, FXS, FXEF, FXS-80, FXEF-80
6.5	3	3782	BOLT, 7/16-14 x 1-1/4 hex. hd. (5)	Late 77 to * - FX
	4	3854	BOLT, 7/16-14 x 1 hex. hd. (5) (7 spoke)	Late 77 to * - FX
			BOLT, 3/8-16 x 1-1/4 hex. hd. (5)	Late 77 to * - FX
	5	4716W	WASHER, 5/8 x 1-1/2 x 1/8	73 to * - FY FYS FYFE FYS-80 FYFE-80
	6	6655	WASHER, 5/8 x 1-1/2 x 1/6	73 to * EX EVE EVE EVE EVE 00 EVEE 00
	7	7022	LOCKWASHER, 5/8	73 10 - FX, FX3, FXEF, FX3-00, FXEF-00
	8	7038	LOCKWASHER, 3/8 (5)	Late // to * - FX
	9	7039	LOCKWASHER, 7/16 (5)	74 to * - FX, FXS, FXEF, FXS-80, FXEF-80
	10	7136	LOCKWASHER, 7/16 internal tooth (5)	73 to 78 - FX, FXS
	8 11	7145W	LOCKWASHER, 3/8 external tooth (5)	73 to * - FX, FXS, FXEF, FXS-80, FXEF-80
	12	7837W	NUT, 7/16-20 x 3/8 x 11/16 hex. (5)	73 to 78 - FX, FXS
		7986	NUT, 5/8-18 x 7/16 x 1 hex.	73 to * - FX FXS FXFF FXS-80 FXFF-80
	13		ROLLER BEARING (2).	73 to * - EX EXS EXEE EXS-80 EXEE-80
	14	9052	RULLER BEARING (2)	73 to * FY EVE EVE EVE 00 EVEE 00
	15	11027	RETAINING RING (2)	73 10 - FX, FXS, FXEF, FXS-00, FXEF-00
	16	40986-74	WHEEL ASSEMBLY, cast aluminum - 16" (black)	
			(9 spoke)	74 to * - FX, FXS, FXEF, FXS-80, FXEF-80
	17	41041-77	WHEEL ASSEMBLY, cast aluminum - 16" (black)	
			(7 spoke)	Late 77 to * - FX
	18	41196-73	SPACER, bearing - outer (2)	73 to * - FX, FXS, FXEF, FXS-80, FXEF-80
		41198-73	BOLT, 3/8-16 x 1 thin hex. hd. (5)	73 to * - FX FXS FXFF FXS-80 FXFF-80
	19		BULI, 5/6-10 X T (IIIII HeX. IIU. (5)	73 to * EV EVE EVE EVE EVE 80 EVEE 80
	20	41470-73A	SPROCKET, rear wheel (shot blast and chrome)	73 10 - FA, FAS, FAEF, FAS-00, FAEF-00
	21	41470-78	SPROCKET, rear wheel — chrome	
	22	41552-73	AXLE	
	23	41595-73	SPACER, rear axle	73 to * - FX, FXS, FXEF, FXS-80, FXEF-80
	24	41806-72B	DISC, brake — with plate	73 to Early 78 - FX, FXS
			DISC, brake	Late 78 to * - FX FXS FXFE FXS-80 FXFE-8
	25	41813-79	PLATE, brake disc	Late 76 to * - EV EVS EVEE EVS-80 EVEE
	26	41814-76	PLATE, Drake disc	Late 70 to - 1X, 1X3, 1XL1, 1X3-00, 1XL1 C
	27	43436-79	BEARING HOUSING - left	
			Includes besides housing:	
			9052 ROLLER BEARING	
			11027 RETAINING RING	
			41196-73 BOLT, 3/8-16 x 1 thin hex. hd. (5)	
			43559—73 WASHER	
	22		47519-72 OIL SEAL	Lata 77 to t EV
	28	43437-79	BEARING HOUSING — right	Late $7710^{\circ} - FX$
			Includes besides housing:	
			9052 ROLLER BEARING	
			11027 RETAINING RING	
			41196-73 BOLT, 3/8-16 x 1 thin hex. hd. (5)	
			43559-73 WASHER	
			47519-72 OIL SEAL	
	29	43483-77	WHEEL ASSEMBLY, cast aluminum -	70 to 70 EV EV0
			with bearings & seals (black finish)	/3 to /8 - FX, FX5
			Includes besides wheel:	
			7136 LOCKWASHER, 7/16 internal tooth (5)	
			7837W NUT, 7/16-20 x 3/8 x 11/16 hex. (5)	
			43532-73 STUD (5)	
	20	40405 75		
	30	43485-75	WHEEL ASSEMBLY, cast aluminum —	72 to 78 - EY
			with bearings & seals (silver finish)	13 10 10 - FA
			Includes besides wheel:	
			7136 LOCKWASHER, 7/16 internal tooth (5)	
			7837W NUT, 7/16-20 x 3/8 x 11/16 hex. (5)	
			43532-73 STUD (5)	
			STUD (5)	72 to 78 - EV EVS
	31 32	43532-73 43559-73	WASHER (2).	73 to * EV EVE EVE EVE 00 EVE 00

NOTE: Asterisk (*) indicates part is used for latest model year shown on cover. 109

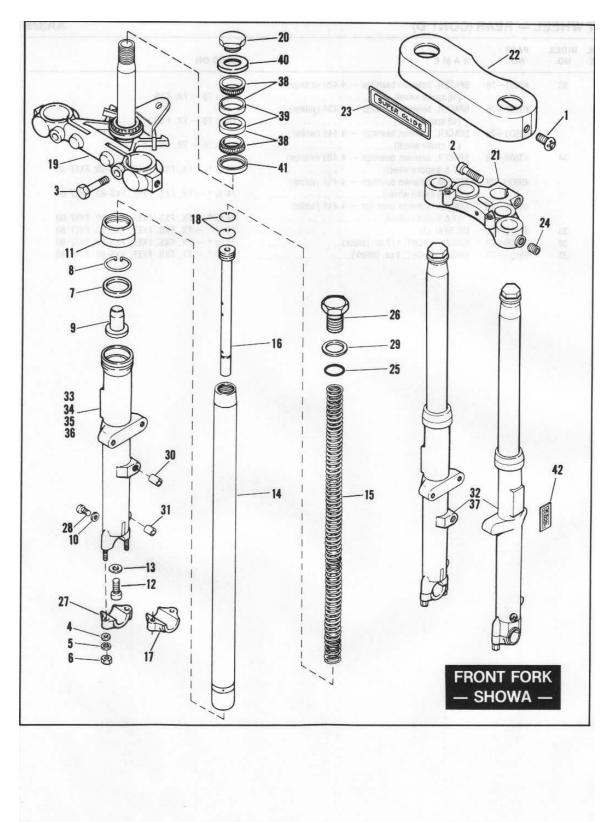


CAST WHEEL - REAR (CONT'D)

RETAIL PRICE	INDEX NO.	PART NO.	N A M E USED ON
-	33	43601-78	SPACER, between bearings — 4.420 (orange) (16 spoke wheel)
1		43602-78	SPACER, between bearings - 4.434 (yellow)
		40000 70	(16 spoke wheel)
		43603-78	(16 spoke wheel)
	34	43604-78	SPACER, between bearings — 4.420 (orange) (7 & 9 spoke wheel)
		43605-78	SPACER, between bearings - 4.434 (yellow)
			(7 & 9 spoke wheel)
		43606-78	SPACER, between bearings — 4.448 (white) (7 & 9 spoke wheel)
	35	47519-72	0IL SEAL (2)
	36 37	95590-77 95591-77	WHEEL WEIGHT, 1/2 oz. (black). 73 to * - FX, FXS, FXEF, FXS-80, FXEF-80 WHEEL WEIGHT, 1 oz. (black). 73 to * - FX, FXS, FXEF, FXS-80, FXEF-80
	01	00001 11	
	Ren I		

AA37a

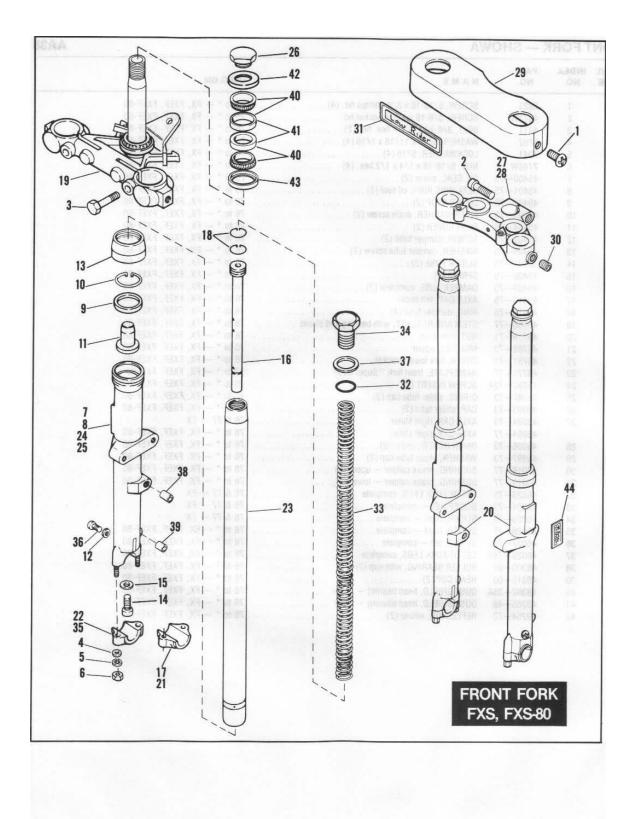
NOTE: Asterisk (*) indicates part is used for latest model year shown on cover. 111



FRONT FORK - SHOWA

RETAIL PRICE	INDEX NO.	PART NO.	NAME	USED ON
	1	2823	SCREW, 5/16-18 x 3/8 Phillips hd. (4)	76 to * - FX, FXEF, FXEF-80
	2	4371W	SCREW, 3/8-16 x 1-5/8 socket hd.	76 to * - FX, FXEF, FXEF-80
	3	4411	BOLT, 3/8-24 x 1-3/4 hex. hd. (2)	76 to * - FX, FXEF, FXEF-80
	4	6702	WASHER, 5/16 x 11/16 x 1/16 (4)	76 to * - FX, FXEF, FXEF-80
	5	7041	LOCKWASHER, 5/16 (4)	76 to * - FX, FXEF, FXEF-80
	6	7748W	NUT, 5/16-18 x 1/4 x 1/2 hex. (4)	76 to * - FX, FXEF, FXEF-80
	7	45400-75	OIL SEAL, slider (2)	76 to * - FX, FXEF, FXEF-80
	8	45401-75	RETAINING RING, oil seal (2)	76 to * - FX, FXEF, FXEF-80
	9	45402-75	LOWER STOP (2)	76 to * - FX, FXEF, FXEF-80
	10	45403-75	FIBER WASHER, drain screw (2)	
	11	45404-75	DUST COVER (2)	
	12	45405-75	SCREW, damper tube (2)	76 to * - FX, FXEF, FXEF-80
	13	45406-75	WASHER, damper tube screw (2)	
	14	45407-75	SLIDER TUBE (2)	
	15	45408-75	SPRING (2)	
	16	45409-75	DAMPER TUBE, complete (2)	
	17	45410-75	AXLE CAP, left slider	
	18	45412-75	RING, damper tube (4)	
	19	45608-77	STEM AND BRACKET, with bearing and shield	
	20	45718-71	NUT, fork stem	
	21	45738-73	BRACKET, upper	
	22	45751-71	COVER, fork lower bracket.	
	23	45774-77	NAMEPLATE, front fork ''Super Glide''	
	24	45782-72A	SCREW INSERT (2)	76 to * - FX FXFF FXFF-80
	25	45982-73	0-RING, slider tube cap (2)	
	26	45993-73	CAP, slider tube (2)	
	20	45994-73	AXLE CAP, right slider	
	21	45994-77	AXLE CAP, right slider	
	00	45994-77	DRAIN SCREW, slider (2)	
	28 29	45996-73	WASHER, slider tube cap (2)	
			BUSHING, brake caliper — upper (2)	70 to * EV EVEE EVEE 90
	30	46018-77		
	31	46019-77	BUSHING, brake caliper — lower (2)	76 10 - FA, FAEF, FAEF-60
	32	46023-75	SET OF FORK LEGS, complete	
	33	46024-75	SLIDER, left - complete	
	34	46025-75	SLIDER, right - complete	
	35	46026-77	SLIDER, right - complete	
	36	46027-77	SLIDER, left - complete	
	37	46028-78A	SET OF FORK LEGS, complete	
	38	48300-60	ROLLER BEARING, with cup (2)	
	39	48315-60	HEAD CUP (2)	
	40	48362-38A	DUST SHIELD, head bearing - upper	
	41	48365-48	DUST SHIELD, head bearing - lower	
	42	59254-72	REFLECTOR, amber (2)	76 to * - FX, FXEF, FXEF-80

NOTE: Asterisk (*) indicates part is used for latest model year shown on cover. 113

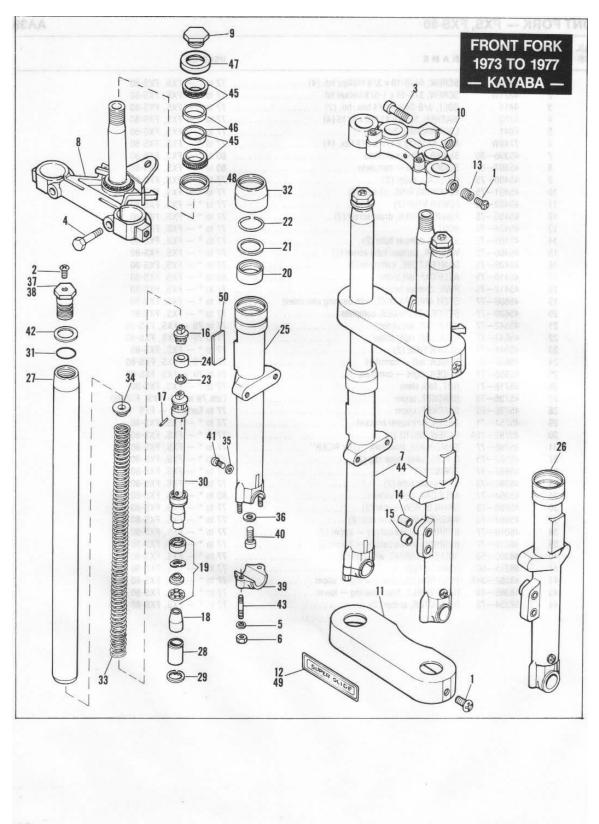


FRONT FORK - FXS, FXS-80

RETAIL PRICE	INDEX NO.	PART NO.	NAME	USED ON
_	1	2823	SCREW, 5/16-18 x 3/8 Phillips hd. (4)	77 to * - FXS, FXS-80
	2	4371W	SCREW, 3/8-16 x 1-5/8 socket hd.	77 to * - FXS, FXS-80
	3	4411	BOLT, 3/8-24 x 1-3/4 hex. hd. (2)	77 to * - FXS, FXS-80
	4	6702	WASHER, 5/16 x 11/16 x 1/16 (4)	77 to * - FXS, FXS-80
	5	7041	LOCKWASHER, 5/16 (4)	
	6	7748W	NUT, 5/16-18 x 1/4 x 1/2 hex. (4)	
	7	45396-80	SLIDER, left - complete	
	8	45397-80	SLIDER, right - complete	
	9	45400-75	OIL SEAL, slider (2)	77 to * - FXS, FXS-80
	10	45401-75	RETAINING RING, oil seal (2)	
	11	45402-75	LOWER STOP (2)	77 to * - FXS, FXS-80
	12	45403-75	FIBER WASHER, drain screw (2)	77 to * - FXS, FXS-80
	13	45404-75	B00T (2)	
	14	45405-75	SCREW, damper tube (2)	
	15	45406-75	WASHER, damper tube screw (2)	
	16	45409-75	DAMPER TUBE, complete (2)	
	17	45410-75	AXLE CAP, left slider	
	18	45412-75	RING, damper tube (4).	
	19	45608-77	STEM AND BRACKET, with bearing and shield	
	20	45620-77	SET OF FORK SIDES, complete	
	20	45642-77	AXLE CAP, left slider	
	22	45643-77	AXLE CAP, right slider	
	23	45644-77	SLIDER TUBE (2)	
	24	45657-77	SLIDER, left — complete	
	25	45658-77	SLIDER, right - complete	
	26	45718-71	NUT, fork stem	
	20	45736-78	BRACKET, upper	Late 78 to * - FXS, FXS-80
	28	45738-73	BRACKET, upper	
	28	45751-71	COVER, fork lower bracket	
	30	45782-72A	SCREW INSERT (2)	
	30	45788—77	NAMEPLATE, front fork "LOW RIDER"	77 to * - FYS FYS-80
	32	45982-73	0-RING, slider tube cap (2)	
	32	45987-77	SPRING (2)	
	33	45993-73	CAP, slider tube (2)	
	34	45994-77	AXLE CAP, right slider	80 to * - FXS FXS-80
	36	45996-73	DRAIN SCREW, slider (2)	
		45997-73	WASHER, slider tube cap (2)	
	37 38	46018-77	BUSHING, brake caliper — upper (2)	
	30	46019-77	BUSHING, brake caliper — lower (2)	77 to * - FXS FXS-80
			ROLLER BEARING, with cup (2)	
	40	48300-60	HEAD CUP (2)	
	41	48315-60 48362-38A	DUST SHIELD, head bearing — upper	77 to * - FYS FYS-80
	42		DUST SHIELD, head bearing — lower	77 to * _ EVS_EVS_80
	43	48365-48	REFLECTOR, amber (2)	77 to * - FYS FYS-80
	44	59254-72	MEFLECTON, amber (2)	11 W - 173, 173-00

NOTE: Asterisk (*) indicates part is used for latest model year shown on cover.

115

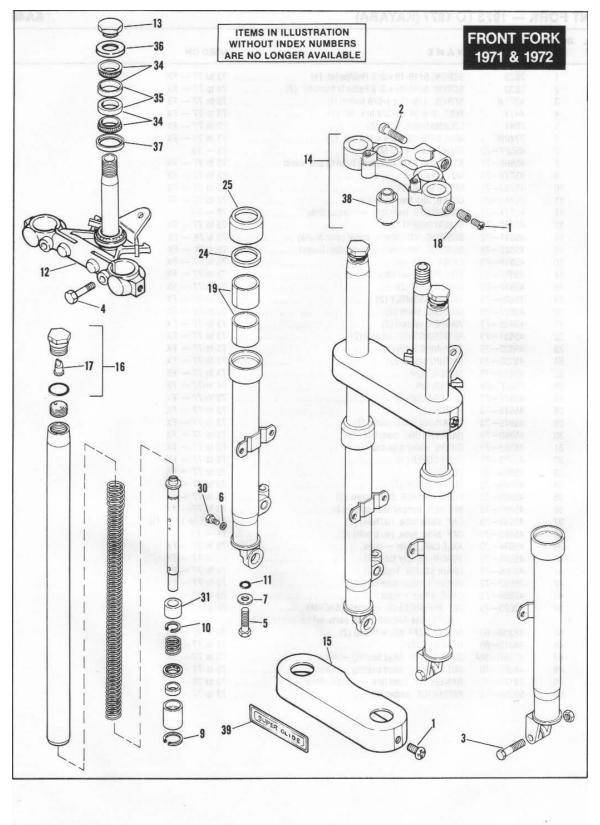


16 3EE seven on metric value and the later later to the base of the seven of the se

FRONT FORK — 1973 TO 1977 (KAYABA)

PRICE	INDEX NO.	PART NO.		USED ON
2	1	2823	SCREW, 5/16-18 x 3/8 Phillips hd. (4)	73 to 77 - FX
	2	2830	SCREW, 5/16-24 x 3/8 Pozidriv truss hd. (2)	
	3	4371W	SCREW, 3/8-16 x 1-5/8 socket hd.	73 to 77 - FX
	4	4411	BOLT, 3/8-24 x 1-3/4 hex. hd. (2)	
	5	7041	LOCKWASHER, 5/16 (2)	
	6	7748W	NUT, 5/16-18 x 1/4 x 1/2 hex. (2)	
	7	45527-73	FRONT FORK ASSEMBLY	
	8	45608-77	STEM AND BRACKET, with bearing and shield	
	9	45718-71	NUT, fork stem	
	10	45738-73	UPPER BRACKET	
	11	45751-71	COVER, fork lower bracket.	
	12	45774-77	NAMEPLATE, front fork — ''Super Glide''	
	13	45782-72A	SCREW-INSERT (2)	
	13	45782-724	BUSHING, left slider — upper (disc brake)	
			BUSHING, left slider — lower (disc brake)	
	15	45822-72		
	16	45916-73	UPPER STOP (2).	
	17	45917-73	ROLL PIN, upper stop (2)	
	18	45918-73	LOWER STOP (2)	
	19	45926-73	VALVE ASSEMBLY (2)	
	20	45927-73	OIL SEAL, slider (2)	
	21	45928-73	WASHER, oil seal (2)	
	22	45931-73	RETAINING RING, oil seal (2)	
	23	45932-73	RETAINING RING (2)	
	24	45933-73	PISTON, upper (2)	
	25	45974-73	SLIDER, right	
	26	45976-74	SLIDER, left	
	27	45977-73	SLIDER TUBE (2)	73 to 77 — FX
	28	45978-73	PISTON (2)	73 to 77 - FX
	29	45979-73	RETAINING RING, piston (2)	73 to 77 - FX
	30	45980-73	DAMPER TUBE, complete (2)	
	31	45982-73	O-RING, slider tube cap (2)	73 to 77 — FX
	32	45983-73	DUST COVER (2)	73 to 77 — FX
	33	45984-73	SPRING (2)	
	34	45985-73	SPRING GUIDE (2)	73 to 77 - FX
	35	45986-73	FIBER WASHER, drain screw (2)	
	36	45992-73	WASHER, damper tube screw (2)	
	37	45993-73	CAP, slider tube, (w/hole) (2)	
	38	45993-74	CAP, slider tube, (w/o hole) (2)	
	39	45994-73	AXLE CAP, slider — right	
	40	45995-73	SCREW, damper tube (2)	
	41	45996-73	DRAIN SCREW, slider (2)	
	42	45997-73	WASHER, slider tube cap (2)	
	43	45998-73	STUD, slider — right (2)	
	43	45998-75	SET OF FORK LEGS, complete (SHOWA)	
			NOTE: See SHOWA FORK parts list for internal parts	
	45	48300-60	ROLLER BEARING, with cup (2)	
	46	48315-60	HEAD CUP (2)	
	47	48362-38A	DUST SHIELD, head bearing - upper	
	48	48365-48	DUST SHIELD, head bearing - lower	73 to 77 - FX
	49	59176-72	NAMEPLATE, front fork — "Super Glide"	
	50	59254-72	REFLECTOR, amber (2)	

AA40

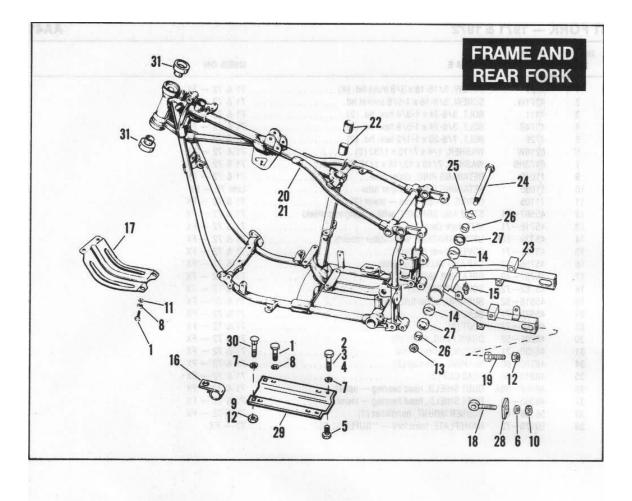




FRONT FORK - 1971 & 1972

PRICE	INDEX NO.	PART NO.	NAME	USED ON
	1	2823	SCREW, 5/16-18 x 3/8 truss hd. (4)	71 & 72 — FX
	2	4371W	SCREW, 3/8-16 x 1-5/8 socket hd.	71 & 72 - FX
	3	4411	BOLT, 3/8-24 x 1-3/4 hex, hd. (2)	71 & 72 — FX
	4	4374B	BOLT, 3/8-24 x 1-5/8 hex. hd. (2)	71 & 72 — FX
	5	4726	BOLT, 7/8-20 x 1-1/2 hex. hd. (2)	71 & 72 - FX
	6	6218W	WASHER, 1/4 x 7/16 x 1/32 (2)	
	7	6473HB	WASHER, 7/16 x 13/16 x 1/16 (2)	71 & 72 — FX
	9	11048	RETAINING RING, slider tube	71 & 72 — FX
	10	11065	RETAINING RING, damper tube	Late 72 - FX
	11	11105	O-RING, damper tube - lower (2)	71 & 72 — FX
	12	45567-71	STEM AND BRACKET, with bearing and shield	
	13	45718-71	NUT, fork stem	71 & 72 — FX
	14	45739-62B	UPPER BRACKET, with rubber mounts	71 & 72 — FX
	15	45751-71	COVER, lower bracket	71 & 72 - FX
	16	45756-59	CAP AND VALVE, complete	71 & 72 — FX
	17	45757-49	BREATHER VALVE (2)	
	18	45782-72A	SCREW INSERT (2)	71 & 72 — FX
	19	45818-52	BUSHING, slider tube (2)	
	24	45975-71	SEAL (2)	71 & 72 - FX
	25	46001-71	BOOT (2)	71 & 72 - FX
	30	46201-52	DRAIN PLUG, slider (2)	71 & 72 — FX
	31	46230-71	PISTON, damper valve	71 & 72 — FX
	34	48300-60	BEARING, with cup (2)	71 & 72 — FX
	35	48315-60	HEAD CUP (2)	
	36	48362-38A	DUST SHIELD, head bearing - upper	
	37	48365-48	DUST SHIELD, head bearing - lower	
	38	56158-49	RUBBER MOUNT, handlebar (2)	71 & 72 - FX
	39	59176-72	NAMEPLATE, front fork — "SUPER GLIDE"	

119 001

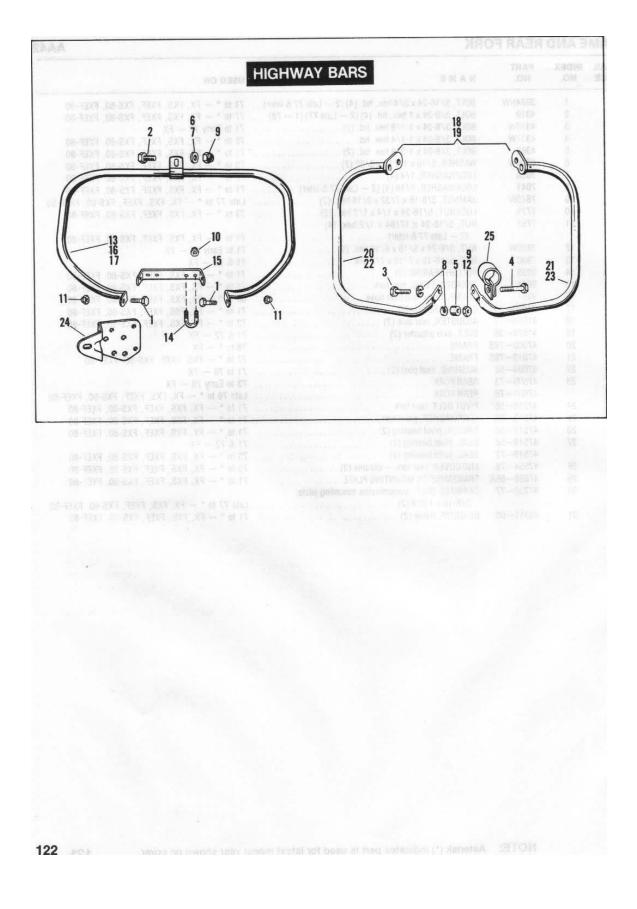


FRAME AND REAR FORK

RETAIL PRICE	INDEX NO.	PART NO.	NAME	USED ON
	1	3974HW	BOLT, 5/16-24 x 3/4 hex. hd. (4) (2 - Late 77 & later)	71 to * - FX, FXS, FXEF, FXS-80, FXEF-80
1	2	4319	BOLT, 3/8-24 x 1 hex. hd. (4) (2 - Late 77) (1 - 78)	77 to * - FX, FXS, FXEF, FXS-80, FXEF-80
e	3	4336W	BOLT, 3/8-24 x 1-1/8 hex. hd. (2)	71 to Early 77 - FX
	4	4337W	BOLT, 3/8-24 x 1-1/4 hex. hd	78 to * - FX, FXS, FXEF, FXS-80, FXEF-80
	5	4362	BOLT, 3/8-24 x 1-3/8 hex. hd. (2)	71 to * - FX, FXS, FXEF, FXS-80, FXEF-80
	6	6324W	WASHER, 5/16 x 11/16 x 3/32 (2)	73 to * - FX, FXS, FXEF, FXS-80, FXEF-80
	7	7038	LOCKWASHER, 1/4 (4)	77 to * - FX, FXS, FXEF, FXS-80, FXEF-80
	8	7041	LOCKWASHER, 5/16 (4) (2 - Late 77 & later)	71 to * - FX, FXS, FXEF, FXS-80, FXEF-80
	9	7643W	JAMNUT, 3/8-16 x 7/32 x 9/16 hex. (2)	Late 77 to * - FX, FXS, FXEF, FXS-80, FXEF-80
	10	7725	LOCKNUT, 5/16-24 x 1/4 x 1/2 hex. (2)	73 to * - FX, FXS, FXEF, FXS-80, FXFF-80
	11	7753	NUT, 5/16-24 x 17/64 x 1/2 hex. (4)	
			(2 - Late 77 & later)	71 to * - FX, FXS, FXEF, FXS-80, FXEF-80
	12	7800W	NUT, 3/8-24 x 5/16 x 9/16 hex. (2)	71 to Early 77 - FX
	13	7980	NUT, 5/16-18 x 7/16 x 7/8 hex	
	14	9033	ROLLER BEARING (2)	71 to * - FX, FXS, FXEF, FXS-80, FXFF-80
	15	9851	GREASE FITTING, rear fork	71 to * - FX, FXS, FXFF, FXS-80, FXFF-80
	16	9951	CLAMP, rear chain oiler hose	80 to * - FX, FXS, FXEF, FXS-80, FXFF-80
	17	24490-36	CRANKCASE GUARD	71 to * - FX, FXS, FXFF, FXS-80, FXFF-80
	18	41570-77	ADJUSTER, rear axle (2)	73 to * - FX, FXS, FXEF, FXS-80, FXEF-80
	19	41576-36	BOLT, axle adjuster (2)	71 & 72 - FX
	20	47000-78B	FRAME	
	21	47013-78B	FRAME	
	22	47094-58	BUSHING, seat post (2)	71 to 78 — FX
	23	47500-73	REAR FORK	73 to Early 78 - FX
		47500-78	REAR FORK	Late 78 to * - FX FXS FXFF FXS-80 FXFF-80
	24	47510-58	PIVOT BOLT, rear fork	71 to * - FX, FXS, FXFF, FXS-80, FXFF-80
	25	47513-58	LOCKWASHER, pivot bolt	71 to * - FX, FXS, FXFF, FXS-80, FXFF-80
	26	47517-58	SPACER, pivot bearing (2)	71 to * - FX FXS FXFF FXS-80 FXFF-80
	27	47519-58	SEAL, pivot bearing (2)	71 & 72 - FX
		47519-72	SEAL, pivot bearing (2)	73 to * - FX FXS FXFF FXS-80 FXFF-80
	28	47554-78	END COVER, rear fork - chrome (2)	73 to * - FX, FXS FXFF FXS-80 FXFF-80
	29	47698-65A	TRANSMISSION MOUNTING PLATE	71 to * - FX, FXS, FXFF, FXS-80, FXFF-80
	30	47730-77	CARRIAGE BOLT, transmission mounting plate,	
			3/8-16 x 1-3/8 (2)	Late 77 to * - FX FXS FXFF FXS-80 FYFF-80
	31	48311-60	HEADCUP, frame (2)	71 to * - FX, FXS, FXEF, FXS-80, FXEF-80

NOTE: Asterisk (*) indicates part is used for latest model year shown on cover.

121

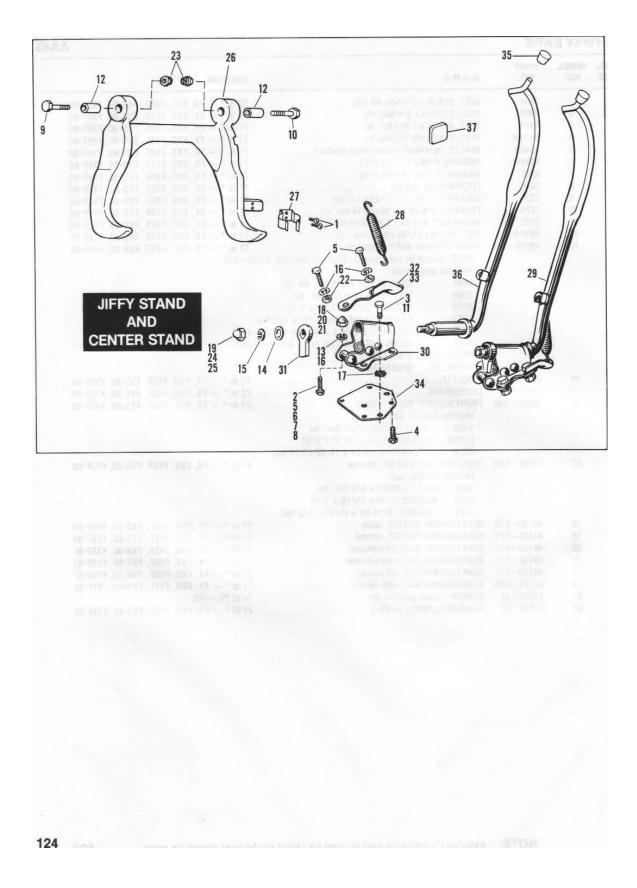


HIGHWAY BARS

RETAIL PRICE	INDEX NO.	PART NO.	NAME	USED ON
	01	2889	BOLT, 3/8-24 x 3/4 hex. hd. (2)	72 to * - FX, FXS, FXEF, FXS-80, FXEF-80
	2	3996	BOLT, 5/16-24 x 3/4 hex. hd.	71 to * - FX, FXS, FXEF, FXS-80, FXEF-80
6	3	4411	BOLT, 3/8-24 x 1-3/4 hex. hd	71 to * - FX, FXS, FXEF, FXS-80, FXEF-80
	4	4434W	BOLT, 3/8-24 x 3-1/4 hex. hd	71 to * - FX, FXS, FXEF, FXS-80, FXEF-80
	5	5942B	SPACER, right lower mount (single muffler)	71 to * - FX, FXS, FXEF, FXS-80, FXFF-80
	6	6324W	WASHER, 5/16 x 11/16 x 3/32	71 to * - FX, FXS, FXFF, FXS-80, FXFF-80
	7	6702	WASHER, 5/16 x 11/16 x 1/16	71 to * - FX, FXS, FXFF, FXS-80, FXFF-80
	8	7038	LOCKWASHER, 3/8 (2)	71 to * - FX FXS FXFF FXS-80 FXFF-80
	9	7725	LOCKNUT, 5/16-24 x 11/32 x 1/2 hex.	71 to * - FX FXS FXFF FXS-80 FXFF-80
	10	7775	LOCKNUT, 3/8-24 x 7/16 x 9/16 hex. (4)	72 to * - FX FXS FXEF FXS-80 FXEF-80
	11	7787	ACORN NUT, 3/8-24 x 5/8 x 9/16 hex. (2)	72 to * - FX FXS FXEF FXS-80 FXEF-80
	12	7800W	NUT, 3/8-24 x 21/64 x 9/16 hex. (2)	71 to * - FY FYS FYEE FYS-80 FYEE 80
	13	49016-72B	FRONT HIGHWAY BAR KIT, chrome	72 to * - FX FXS FXEF FXS-80 FXEF-80
	14 15 16	49033—77 49034—77 49037—58B	NOTE: Cannot be used with Oil Filter Kit (Part No. 637 Includes besides bar: 2889 BOLT, 3/8-24 x 3/4 hex. hd. (2) 3996 BOLT, 5/16-24 x 7/8 hex. hd. 6702 WASHER, 5/16 x 11/16 x 1/16 7725 LOCKNUT, 5/16-24 x 11/32 x 1/2 hex. 7775 LOCKNUT, 3/8-24 x 5/8 x 9/16 hex. 7787 ACORN NUT, 3/8-24 x 5/8 x 9/16 hex. 49033-77 U-BOLT (2) 49034-77 CROSSBRACE FRONT HIGHWAY BAR KIT, black Includes besides bar: 3996 BOLT, 5/16-24 x 3/4 hex. hd. 6324W WASHER, 5/16 x 11/16 x 3/32	94-77) (4) (2) 72 to * - FX, FXS, FXEF, FXS-80, FXEF-80 72 to * - FX, FXS, FXEF, FXS-80, FXEF-80
	17	49038—58B	7725 LOCKNUT, 5/16-24 x 11/32 x 1/2 hex. FRONT HIGHWAY BAR KIT, chrome	71 to \star — FX, FXS, FXEF, FXS-80, FXEF-80
			7725 LOCKNUT, 5/16-24 x 11/32 x 1/2 hex.	
	18	49135-67B	REAR HIGHWAY BAR KIT, black	71 to * - EV EVE EVEE EVE OD EVEF DO
	19	49137—67B	REAR HIGHWAY BAR KIT, chrome	71 to * _ EV EVE EVEE EVE 00 EVEC 00
	20	49168—67A	REAR HIGHWAY BAR, left (chrome)	71 to * _ EV EVE EVE EVE 00 EVEC 00
	21	49169-67B	REAR HIGHWAY BAR, right (chrome)	71 to * _ EV EVE EVE EVE ON EVER ON
	22	49170-67A	REAR HIGHWAY BAR, left (black)	71 to * _ EV EVE EVEE EVE OD EVER CO
	23	49171-67B	REAR HICHWAY BAR, ICIT (Didok)	71 to t FX FXS, FXEF, FXS-80, FXEF-80
	23	49032-74	REAR HIGHWAY BAR, right (black)	
	24	65276-62	SUPPORT, safety guard — left	
	20	03210-02	MUFFLER CLAMP (2 in. dia.)	/1 10 FX, FXS, FXEF, FXS-80, FXEF-80

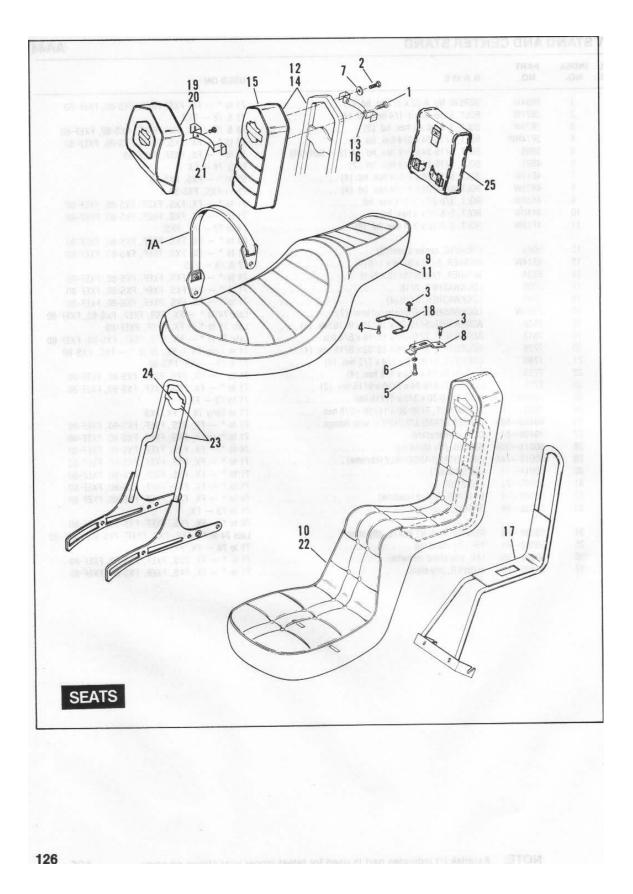
NOTE: Asterisk (*) indicates part is used for latest model year shown on cover.

123



JIFFY STAND AND CENTER STAND

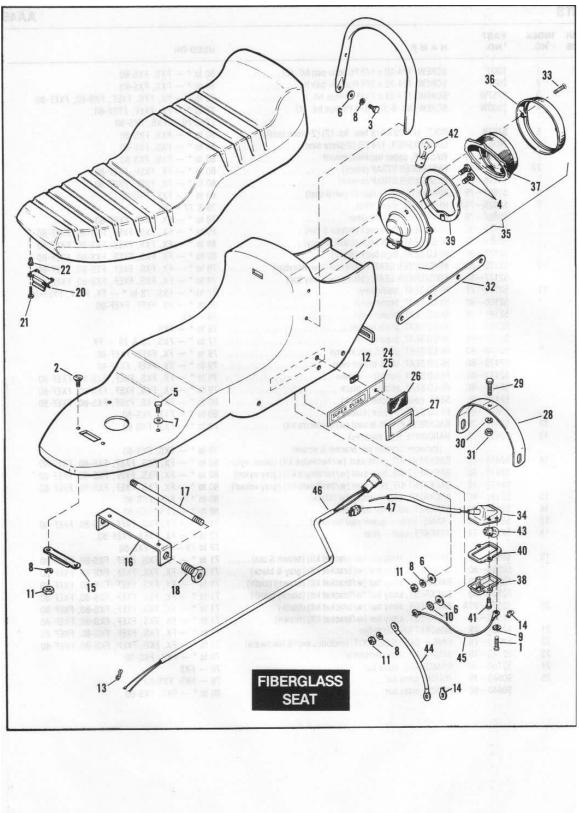
RETAIL	INDEX NO.	PART NO.	NAME	USED ON
	1	2634W	SCDEW No. 9.22 1/2 rd bd (0)	5-1 10
	2	2034W 2871W	SCREW, No. 8-32 x 1/2 rd. hd. (2)	71 to * - FX, FXS, FXEF, FXS-80, FXEF-80
100	3	2879W	BOLT, 5/16-18 x 1-1/4 hex. hd. (4)	77 & 78 - FXS
	4	3974HW	BOLT, 3/8-16 x 1 hex. hd. (3)	78 & 79 - FX, FXS, FXEF, FXS-80, FXEF-80
	5	3996	BOLT, 5/16-24 x 3/4 hex. hd. (2)	74 to - FX, FXS, FXEF, FXS-80, FXEF-80
	6	4391	BOLT, 5/16-24 x 7/8 hex. hd. (4) (2 - Early 74)	71 to FX, FXEF, FXEF-80
	7	4014W	BOLT, 5/16-24 x 5/8 hex. hd. (2)	Early 74 - FX
	8	4401W	BOLT, 5/16-24 x 1-1/4 hex. hd. (4)	80 to * - FXS, FXS-80
	9	4401W	BOLT, 5/16-24 x 1-1/4 hex. hd. (4)	79 — FXS, FXS-80
	10	4434W	BOLT, 3/8-24 x 3-1/4 hex. hd.	71 to * - FX, FXS, FXEF, FXS-80, FXEF-80
	10	4440W 4713W	BOLT, 3/8-24 x 4 hex. hd.	71 to * - FX, FXS, FXEF, FXS-80, FXEF-80
		471300	BOLT, 3/8-16 x 3/4 hex. hd. (3)	
	10	5005	DUCUING	80 to * - FX, FXS, FXEF, FXS-80, FXEF-80
	12	5905	BUSHING, center stand (2)	71 to * - FX, FXS, FXEF, FXS-80, FXEF-80
	13	6314W	WASHER, 5/16 x 9/16 x 1/8 (4)	77 & 78 — FXS
	14	6334	WASHER, 7/16 x 15/16 x 1/16.	71 to * - FX, FXS, FXEF, FXS-80, FXEF-80
	15	7039	LOCKWASHER, 7/16	71 to * - FX, FXS, FXEF, FXS-80, FXEF-80
	16	7041	LOCKWASHER, 5/16 (4)	71 to * - FX, FXS, FXEF, FXS-80, FXEF-80
	17	7145W	LOCKWASHER, 3/8 external tooth (3)	Late 74 to * - FX, FXS, FXEF, FXS-80, FXEF-80
	18	7508	ACORN NUT, 5/16-24 x 19/32 x 9/16 hex. (4)	Late 78 to * - FX, FXEF, FXEF-80
	19	7513	ACORN NUT, 7/16-20 x 11/16 x 5/8 hex.	Late 78 to * - FX, FXS, FXEF, FXS-80, FXEF-80
	20	7736	ACORN NUT, 5/16-24 x 19/32 x 9/16 hex. (4)	71 to Early 78 - FX; 79 to * - FXS, FXS-80
	21	7740	LOCKNUT, 5/16-18 x 1/4 x 1/2 hex. (4)	77 & 78 - FXS, FXS-80
	22	7753	NUT, 5/16-24 x 1/4 x 1/2 hex. (4)	71 to * - FX, FXS, FXEF, FXS-80, FXEF-80
	23	7775	LOCKNUT, 3/8-24 x 7/16 x 9/16 hex. (2)	71 to * - FX, FXS, FXEF, FXS-80, FXEF-80
	24	7837W	NUT, 7/16-20 x 3/8 x 11/16 hex	71 to 73 - FX
	25	7873	ACORN NUT, 7/16-20 x 11/16 x 5/8 hex.	71 to Early 78 - FX, FXS
	26	49400-59A	CENTER STAND ASSEMBLY, with fittings	71 to * - FX, FXS, FXEF, FXS-80, FXFF-80
	27	49404-61	CLIP, center stand	71 to * - FX, FXS, FXEF, FXS-80, FXEF-80
	28	50011-30A	SPRING, jiffy stand leg	74 to * - FX, FXS, FXEF, FXS-80, FXFF-80
	29	50013-74A	JIFFY STAND ASSEMBLY (chrome)	71 to * - FX, FXS, FXEF, FXS-80, FXFF-80
	30	50014-74	LEG BRACKET	71 to * - FX, FXS, FXEF, FXS-80 FXFF-80
	31	50015-74	LEG STOP	71 to * - FX FXS FXFF FXS-80 FXFF-80
	32	50028-74	BRACKET, spring (chrome)	74 to * - FX FXS FXFF FXS-80 FXFF-80
	33	50036-36	BRACKET, spring	71 to 73 - FX
				70 to t EVE EVE EVEE EVE OD EVEE OD
	34	50036-74	REINFORCEMENT PLATE, jiffy stand	late 74 to * - FX FXS FXFE FXS-80 EVEL 90
	35	50052-70	TIP, jiffy stand leg	71 to 78 - FX FXS
	36	50061-36E	LEG, jiffy stand (chrome)	71 to * - FX FXS FXFF FXS-80 FYFF 00
	37	50100-70	BUMPER, jiffy stand	71 to * _ EV EVE EVE EVE ON EVER ON



SEATS

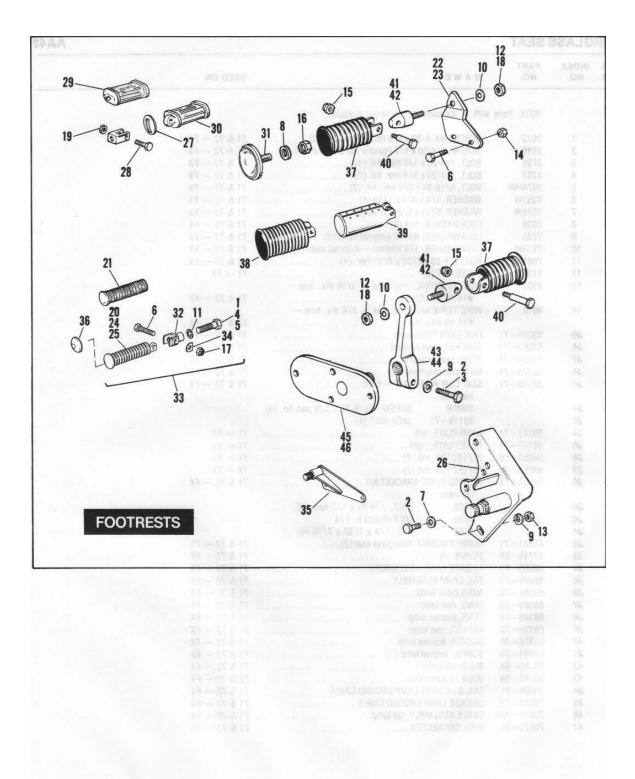
RICE	NO.	NO.	NAME	USED ON
	1	1000	SCREW, 1/4-20 x 1/2 Pozidriv pan hd. (2)	80 to * - FXS, FXS-80
	2	2607	SCREW, 1/4-20 x 3/4 Pozidriv pan hd	80 to * - FXS, FXS-80
	3	2757W	SCREW, 1/4-28 x 7/16 Phillips hd	72 to * - FX FXS FXFF FXS-80 FXFF-80
	4	2802W	SCREW, No. 6-32 x 3/4 Phillips hd. (4)	72 to * - FX FXFF FXFF-80
				77 to 79 — FXS, FXS-80
	5	3767B	BOLT, 1/4-20 x 5/8 hex. hd. (2) (2-piece seat)	80 to * - EYS EYS-80
	6	7036	LOCKWASHER, 1/4 (2) (2-piece seat)	90 to * EVC EVC 00
	7	33258-71	WASHED upper backrost mount	80 to - FXS, FXS-80
	7A	51195-80	WASHER, upper backrest mount	80 10 - FXS, FXS-80
	16		PASSENGER STRAP (black)	80 to - FX, FXEF, FXEF-80
	0	51196-80	PASSENGER STRAP (brown)	80 to " - FX, FXEF, FXEF-80
	8	51651-79	BRACKET, seat - rear (2-piece seat)	
	9	52025-75A	HI-LO SEAT, black vinyl	
		52064-78	HI-LO SEAT, black leather	78 to * - FX, FXEF, FXEF-80
		52173-80	HI-LO SEAT, high back (brown & tan)	80 to * - FX, FXS, FXEF, FXS-80, FXEF-80
		52174-80	HI-LO SEAT, high back (black & gray)	80 to * - FX, FXS, FXEF, FXS-80, FXEF-80
		52175-80	HI-LO SEAT, high back (black)	80 to * - FX, FXS, FXEF, FXS-80, FXEF-80
	10	52176-80	KING/QUEEN SEAT, (black) (w/low sissybar)	79 to * - FX, FXS, FXEF, FXS-80, FXFF-80
		52177-80	KING/QUEEN SEAT, (black) (w/sissy bar)	79 to * - FX, FXS, FXFF, FXS-80, FXFF-80
	11	52178-77	HI-LO SEAT, black vinyl	77 to * - FXS: 78 to * - FX EXEE EXEE-80
		52180-80	HI-LO SEAT, brown vinyl	80 to * - FX FXFE FXFE-80
		52181-78	HI-LO SEAT, brown vinyl	
		52182-78	HI-LO SEAT, black leather	
		52183-79	HI-LO SEAT, brown vinyl	
		52428-80	HI-LO SEAT, gray & black vinyl	70 to * _ FX 5, 70 & 79 - FX
		52429-80	HILLO SEAT ton & brown vinul	79 to - FX, FXEF, FXEF-80
		52433-80	HI-LO SEAT, tan & brown vinyl	79 to FX, FXEF, FXEF-80
			HI-LO SEAT, (cloth) - brown	79 to * - FX, FXS, FXEF, FXS-80, FXEF-80
		52434-80	HI-LO SEAT, (cloth) – black	79 to * - FX, FXS, FXEF, FXS-80, FXEF-80
		52496-80	SEAT, double bucket (black)	
	10	52499-80	HI-LO SEAT, 2 piece (black)	80 to * - FXS, FXS-80
	12	52412-79	BACKREST KIT, hi-lo seat (w/hardware kit)	79 to * - FXS, FXS-80
	13	52413-79	HARDWARE KIT, backrest	
			(includes bracket kit, bracket & screw)	79 to * - FXS, FXS-80
	14	52415-80	BACKREST KIT, hi-lo seat (w/hardware kit) (black nylon)	80 to * - FX, FXS, FXEF, FXS-80, FXEF-80
		52416-80	BACKREST KIT, hi-lo seat (w/hardware kit) (gray nylon) .	80 to * - FX, FXS, FXEF, FXS-80, FXEF-80
		52417-80	BACKREST KIT, hi-lo seat (w/hardware kit) (gray velour) .	80 to * - FX, FXS, FXEF, FXS-80, FXFF-80
	15	52491-80	BACKREST, only — sissy bar (black)	80 to * - FXS, FXS-80
	16	52492-80	BRACKET, sissy bar backrest	80 to * - FXS, FXS-80
	17	52512-78	FRAME, king - queen seat backrest	71 to * - FX FXS FXFF FXS-80 FYFF-80
	18	52538-72	BRACKET, seat - rear	72 to * - FX FXFF FXFF-80
				77 to 79 - FXS, FXS-80
	19	52587-80	BACKREST, sissy bar (w/bracket kit) (brown & tan)	71 to * _ EV EVE EVE EVE 00 EVEL 00
		52588-80	BACKREST, sissy bar (w/bracket kit) (gray & black)	71 to * EV EVE EVEF EVE 00 EVEF 00
		52589-80	BACKDEST, sissy bar (w/bracket kit) (gray & black)	71 to - FX, FXS, FXEF, FXS-80, FXEF-80
		52594-80	BACKREST, sissy bar (w/bracket kit) (brown) (cloth)	71 10 - FX, FXS, FXEF, FXS-80, FXEF-80
	20		BACKREST, sissy bar (w/bracket kit) (black) (cloth)	71 10 - FX, FXS, FXEF, FXS-80, FXEF-80
	20	52572-77A	BACKREST, sissy bar (w/bracket kit) (black)	11 TO - FX, FXS, FXEF, FXS-80, FXEF-80
	01	52585-77	BACKREST, sissy bar (w/bracket kit) (brown)	/1 to * - FX, FXS, FXEF, FXS-80, FXEF-80
	21	52597-78	BRACKET KIT, sissy bar	71 to * - FX, FXS, FXEF, FXS-80, FXEF-80
	22	52599-78	KING - QUEEN SEAT KIT, (includes seat & hardware)	71 to * - FX, FXS, FXEF, FXS-80, FXEF-80
	23	52743-79	SISSY BAR, with nameplate	79 to * - FXS, FXS-80
	24	52756-79	NAMEPLATE, sissy bar	
	25	90840-79	POUCH, sissy bar	79 - FXS, FXS-80
		90840-80	POUCH, sissy bar	

NOTE: Asterisk (*) indicates part is used for latest model year shown on cover. 127



TE: Alleriak (") Individual that is taked for takent (") variation (ET

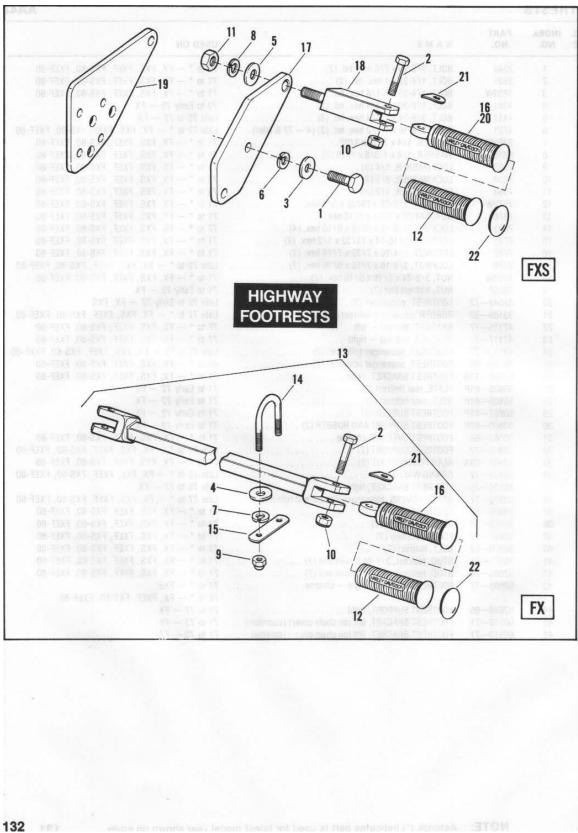
1 2 3 4 5 6 7 8 9	NOTE: Parts 9 2625 2816 3728 3787 3974HW 6253W 6316W	with r are obsolete, no longer available SCREW, No. 8-32 x 5/8 Pozidriv pan hd. (2) SCREW, 1/4-20 x 1/2 Pozidriv flat ctsk. hd. (2) BOLT, 1/4-20 x 1/2 hex. hd. (4) BOLT, 1/4-20 x 3/4 hex. hd. (2) BOLT, 5/16-24 x 3/4 hex. hd. (2) WASHER, 1/4 x 3/4 x 1/16 (4)	71 & 72 - FX 71 & 72 - FX	* 0P	91
2 3 4 5 6 7 8 9	2625 2816 3728 3787 3974HW 6253W	SCREW, No. 8-32 x 5/8 Pozidriv pan hd. (2). SCREW, 1/4-20 x 1/2 Pozidriv flat ctsk. hd. (2). BOLT, 1/4-20 x 1/2 hex. hd. (4). BOLT, 1/4-20 x 3/4 hex. hd. (2). BOLT, 5/16-24 x 3/4 hex. hd. (2).	71 & 72 — FX 71 & 72 — FX 71 & 72 — FX 71 & 72 — FX	* 0P	
2 3 4 5 6 7 8 9	2816 3728 3787 3974HW 6253W	SCREW, 1/4-20 x 1/2 Pozidriv flat ctsk. hd. (2) BOLT, 1/4-20 x 1/2 hex. hd. (4) BOLT, 1/4-20 x 3/4 hex. hd. (2) BOLT, 5/16-24 x 3/4 hex. hd. (2)	71 & 72 — FX 71 & 72 — FX 71 & 72 — FX 71 & 72 — FX	* 0P	
2 3 4 5 6 7 8 9	2816 3728 3787 3974HW 6253W	SCREW, 1/4-20 x 1/2 Pozidriv flat ctsk. hd. (2) BOLT, 1/4-20 x 1/2 hex. hd. (4) BOLT, 1/4-20 x 3/4 hex. hd. (2) BOLT, 5/16-24 x 3/4 hex. hd. (2)	71 & 72 — FX 71 & 72 — FX 71 & 72 — FX 71 & 72 — FX	* 0P	
3 4 5 6 7 8 9	3728 3787 3974HW 6253W	BOLT, 1/4-20 x 1/2 hex. hd. (4) BOLT, 1/4-20 x 3/4 hex. hd. (2) BOLT, 5/16-24 x 3/4 hex. hd. (2)	71 & 72 - FX 71 & 72 - FX		
4 5 6 7 8 9	3787 3974HW 6253W	BOLT, 1/4-20 x 3/4 hex. hd. (2)	71 & 72 - FX		
5 6 7 8 9	3974HW 6253W	BOLT, 5/16-24 x 3/4 hex. hd. (2)			
6 7 8 9	6253W				
7 8 9		$W/ASHER 1/A \times 3/A \times 1/16(A)$			
8 9	6316W				
9		WASHER, 5/16 x 5/8 x 1/16 (2)			
	7036	LOCKWASHER, 1/4 (6)			
	7220	LOCKWASHER, No. 10 external tooth (2)			
10	7229W	LOCKWASHER, 1/4 internal — external tooth (2)			
11	7688	NUT, 1/4-20 x 7/32 x 7/16 hex. (4)	71 & 72 - FX		
12	8133W	SPEED NUT (2)	71 — FX		
13	9902	WIRE TERMINAL, ring type - 3/16 dia. hole -			
		#14-16 wire (2)	71 & 72 - FX		
14	9918	WIRE TERMINAL, ring type - 1/4 dia. hole -			
		#14-16 wire (4)	71 & 72 - FX		
15	52039-71	FASTENER TUBE, seat			
16	52061-71	BRACKET, seat support			
1-7	52074-71	STUD, seat support			
18	52076-71	NUT, seat mounting (2)			
20	52110-71	SEAT CLIP REPAIR KIT — front			
EU	52110 11	Includes:	IT GIL IN		
21		2805W SCREW, No. 6-32 x 5/8 pan hd. (4)			
22		52119-71 JACK-NUT (4)			
24	59171-71	NAMEPLATE, left	71 _ EV		
25	59172-71	NAMEPLATE, right			
26	59253-69	REFLECTOR, red (2)			
27	59255-72	REFLECTOR, red (2)			
28	59989-71	LICENSE PLATE BRACKET KIT	/1 & /2 - FX		
		Includes:			
29		3728 BOLT, 1/4-20 x 1/2 hex. hd.			
30		7036 LOCKWASHER, 1/4			
31	1.1.1	7688 NUT, 1/4 x 7/32 x 7/16 hex.			
32	65331-71	RUBBER MOUNT, fiberglass seat (2)			
33	67715-59	SCREW (2)			
34	68005-70	LICENSE LAMP ASSEMBLY			
35	68009-70	TAIL LAMP ASSEMBLY	71 & 72 — FX		
36	68088-70	MOULDING RING	71 & 72 - FX		
37	68089-70	LENS, rear lamp	71 & 72 - FX		
38	68108-70	LENS, license lamp	71 & 72 - FX		
39	68125-70	GASKET, rear lamp	71 & 72 - FX		
40	68128-70	GASKET, license lamp	71 & 72 - FX		
41	68131-70				
42					
46					
37 38 39 40 41 42 43 44 45		68089—70 68108—70 68125—70 68128—70	68089-70 LENS, rear lamp. 68108-70 LENS, license lamp 68125-70 GASKET, rear lamp 68128-70 GASKET, license lamp 68131-70 SCREW, license lamp 68165-64 BULB, tail lamp 68166-64 BULB, license lamp 70009-71 TAIL & LICENSE LAMP GROUND CABLE 70012-70 LICENSE LAMP GROUND CABLE 70017-70A CABLE ASSEMBLY, tail lamp	68089-70 LENS, rear lamp. 71 & 72 - FX 68108-70 LENS, license lamp 71 & 72 - FX 68125-70 GASKET, rear lamp 71 & 72 - FX 68128-70 GASKET, license lamp 71 & 72 - FX 68128-70 GASKET, license lamp 71 & 72 - FX 68131-70 SCREW, license lamp (2) 71 & 72 - FX 68165-64 BULB, tail lamp 71 & 72 - FX 68166-64 BULB, license lamp . 71 & 72 - FX 68166-64 BULB, license lamp . 71 & 72 - FX 70009-71 TAIL & LICENSE LAMP GROUND CABLE 71 & 72 - FX 70012-70 LICENSE LAMP GROUND CABLE 71 & 72 - FX 70017-70A CABLE ASSEMBLY, tail lamp 71 & 72 - FX	68089-70 LENS, rear lamp. 71 & 72 - FX 68108-70 LENS, license lamp 71 & 72 - FX 68125-70 GASKET, rear lamp 71 & 72 - FX 68128-70 GASKET, license lamp 71 & 72 - FX 68131-70 SCREW, license lamp 71 & 72 - FX 68165-64 BULB, tail lamp 71 & 72 - FX 68166-64 BULB, license lamp 71 & 72 - FX 70009-71 TAIL & LICENSE LAMP GROUND CABLE 71 & 72 - FX 70012-70 LICENSE LAMP GROUND CABLE 71 & 72 - FX 70017-70A CABLE ASSEMBLY, tail lamp 71 & 72 - FX



FOOTRESTS

RETAIL PRICE	INDEX NO.	PART NO.	NAME	USED ON
1	1	2348	BOLT, 1/2-20 x 7/8 hex. hd. (2)	77 to * - FX, FXS, FXEF, FXS-80, FXEF-80
	2	3825	BOLT, 1/4-28 x 1 hex. hd. (2)	71 to * - FX, FXS, FXEF, FXS-80, FXEF-80
	3	3839W	BOLT, 1/4-28 x 1-1/8 hex. hd	71 to * - FX, FXS, FXEF, FXS-80, FXEF-80
	4	4081	BOLT, 1/2-20 x 1-3/4 hex. hd. (2)	73 to Early 75 - FX
	5	4411	BOLT, 3/8-24 x 1-3/4 hex. hd. (3)	Late 75 to 77 - FX
	6	4721	BOLT, 3/8-16 x 1-1/2 hex. hd. (2) (4 - 77 & later)	Late 72 to * - FX, FXS, FXEF, FXS-80, FXEF-80
	7	6220W	WASHER, 1/4 x 7/16 x 1/32	71 to * - FX, FXS, FXEF, FXS-80, FXEF-80
	8	6235	WASHER, 1/4 x 1-3/8 x 1/16 (2)	71 to * - FX, FXS, FXEF, FXS-80, FXEF-80
	9	7036	LOCKWASHER, 1/4 (2)	71 to * - FX, FXS, FXEF, FXS-80, FXEF-80
	10	7038	LOCKWASHER, 3/8 (2)	73 to * - FX, FXS, FXEF, FXS-80, FXEF-80
	11	7068	LOCKWASHER, 1/2 (2)	73 to * - FX, FXS, FXEF, FXS-80, FXEF-80
	12	7572W	LOCKNUT, 1/2-20 x 19/32 x 3/4 hex	71 to * - FX, FXS, FXEF, FXS-80, FXEF-80
	13	7676	NUT. 1/4-28 x 7/32 x 7/16 hex	71 to * - FX, FXS, FXEF, FXS-80, FXEF-80
	14	7633	LOCKNUT, 3/8-16 x 5/16 x 9/16 hex. (4)	77 to * - FX, FXS, FXEF, FXS-80, FXEF-80
	15	7725	LOCKNUT, 5/16-24 x 11/32 x 1/2 hex. (2)	
	16	7742	LOCKNUT, 1/4-20 x 7/32 x 7/16 hex. (2)	71 to * - FX, FXS, FXEF, FXS-80, FXEF-80
	17	7778	LOCKNUT, 3/8-16 x 7/16 x 9/16 hex. (2)	
	18	7800W	NUT, 3/8-24 x 5/16 x 9/16 hex. (2)	71 to * - FX, FXS, FXEF, FXS-80, FXEF-80
	19	7805P	NUT, footrest bolt (2)	
	20	33048-72	FOOTREST, passenger (2)	Late 72 to Early 77 - FX, FXS
	21	33189-63	RUBBER, passenger footrest (2)	
	22	47116-77	BRACKET, footrest - left	
	23	47117-77	BRACKET, footrest - right	
	24	49117-77	FOOTREST, passenger (chrome) (2)	Late 77 to 79 - FX, FXS, FXEF, FXS-80, FXEF-80
	25	49140-80	FOOTREST, passenger (chrome) (2)	80 to * - FX, FXS, FXEF, FXS-80, FXEF-80
	26	50800-71B	FOOTREST BRACKET, right	
	27	50805-61P	PLATE, rear footrest (2)	71 to Early 72 - FX
	28	50806-61P	BOLT, rear footrest (2)	71 to Early 72 - FX
	29	50807-61P	FOOTREST RUBBER (2)	
	30	50809-62P	FOOTREST SUPPORT AND RUBBER (2)	
	31	50880-69	FOOTPEG COVER KIT, chrome	
	32	50900-72	FOOTREST SUPPORT (2)	
	33	50907-69A	REAR FOOTREST KIT (2)	71 to * - FX, FXS, FXEF, FXS-80, FXEF-80
	34	50912-72	SPRING WASHER (2)	Late 72 to * - FX, FXS, FXEF, FXS-80, FXEF-80
	35	50930-75	FOOTREST BRACKET, right	
	36	50936-77	SET OF COVERS, passenger footrest end (chrome)	
	37	50939-52	FOOTREST (2)	
	38	50940-52	RUBBER, footrest (2)	71 to * - FX, FXS, FXEF, FXS-80, FXEF-80
	39	50946-52	FOOTREST, only (2)	
	40	50970-52	BOLT, footrest (2)	
	41	50973-65	STUD, footrest, 3/8-24 thread end (2)	
	42	52683-74	STUD, footrest, 1/2-20 thread end (2)	
	43	52695-77	FOOTREST SUPPORT, right - chrome	77 to * - FXS;
				78 to * - FX, FXEF, FXS-80, FXEF-80
	44	52698-65	FOOTREST SUPPORT, right	
	45	60512-71	FOOTREST BRACKET, left (on chain cover) (cadmium)	
	46	60513-71	FOOTREST BRACKET, left (on chain cover) (chrome)	71 to 73 - FX

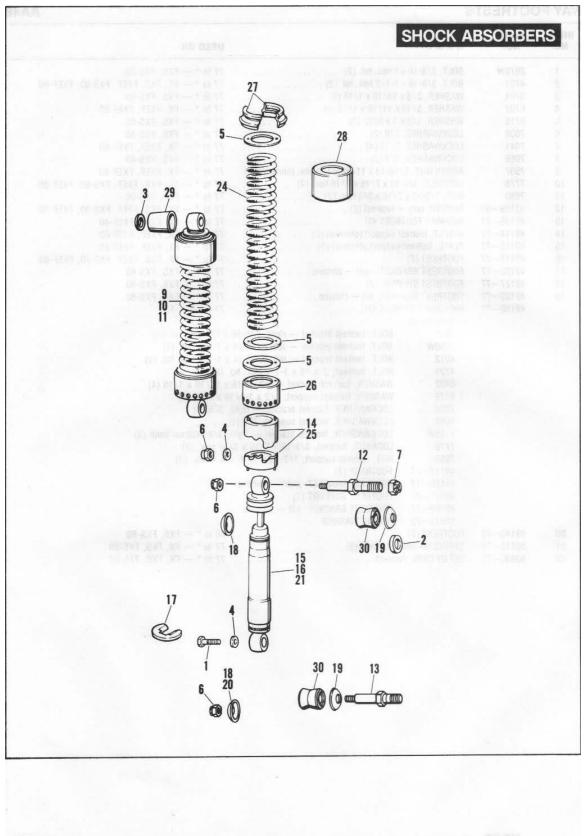
NOTE: Asterisk (*) indicates part is used for latest model year shown on cover.





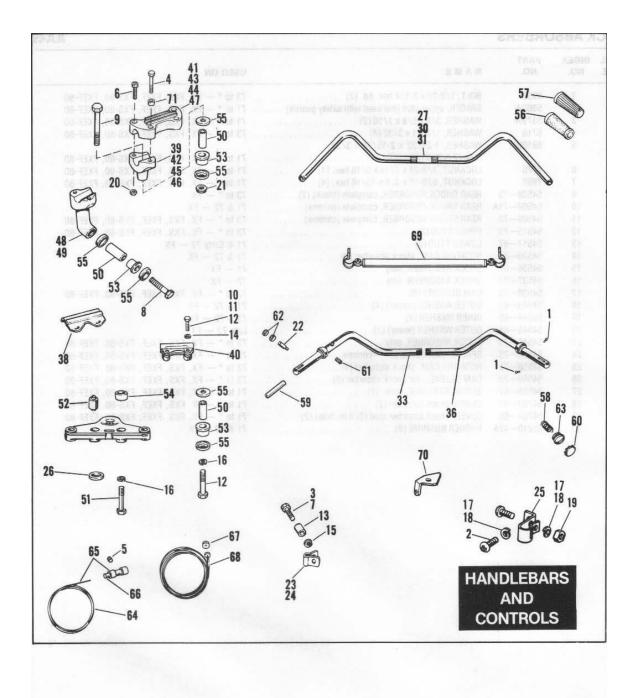
HIGHWAY FOOTRESTS

PRICE	INDEX NO.	PART NO.	NAME	USED ON
	1	2879W	BOLT, 3/8-16 x 1 hex. hd. (2)	77 to * - FXS, FXS-80
	2	4721	BOLT, 3/8-16 x 1-1/2 hex. hd. (2)	77 to * - FX, FXS, FXEF, FXS-80, FXEF-80
1	3	6701	WASHER, 3/8 x 13/16 x 1/16 (2)	77 to * - FXS, FXS-80
	4	6702	WASHER, 5/16 x 11/16 x 1/16 (4)	77 to * - FX, FXEF, FXEF-80
	5	6718	WASHER, 1/2 x 1 x 3/32 (2)	
	6	7038	LOCKWASHER, 3/8 (2)	77 to * - FXS. FXS-80
	7	7041	LOCKWASHER, 5/16 (4)	
	8	7068	LOCKWASHER, 1/2 (2)	
	9	7507	ACORN NUT, 5/16-18 x 11/16 x 1/2 hex. (chrome) (4)	
	10	7778	LOCKNUT, 3/8-16 x 7/16 x 9/16 hex. (2)	- Million Fill Annual Control of Control (Control (Contro) (Control (Contro) (Con
	11	7880	NUT, 1/2-13 x 7/16 x 3/4 hex. (2)	
	12	33189-63	RUBBER, only – footrest (2)	
	13	49108-77	HIGHWAY FOOTREST KIT	
	14	49114-77	U-BOLT, footrest support (chrome) (2)	
	15	49115-77	PLATE, footrest support (chrome) (2)	
	16	49117-77	FOOTREST (2)	
	17	49126-77	FOOTREST BRACKET, right — chrome	
	18	49127-77	FOOTREST SUPPORT (2)	
	19	49129-77	FOOTREST BRACKET, left — chrome	
	15	49130-77	HIGHWAY FOOTREST KIT	
	20	49140-80	2851 BOLT, footrest bracket — right, 3/8-16 : 3960W BOLT, footrest bracket — left, 5/16-24 : 4012 BOLT, footrest bracket — left, 5/16-24 : 4721 BOLT, footrest bracket — left, 5/16-24 : 4721 BOLT, footrest bracket — left, 5/16-24 : 4721 BOLT, footrest bracket — left, 5/16-24 : 6702 WASHER, footrest bracket — left, 5/16 6718 WASHER, footrest bracket — left, 5/16 7038 LOCKWASHER, footrest bracket — right, 7068 LOCKWASHER, footrest support, 1/2 (2) 7145W LOCKNUT, footrest, 3/8-16 x 7/16 x 9/ 7778 LOCKNUT, footrest support, 1/2-13 x 7/16 x 49117—77 FOOTREST (2) 49126—77 FOOTREST SUPPORT (2) 49129—77 FOOTREST BRACKET, right — chrome 50912—72 SPRING WASHER FOOTREST (2) SPRING WASHER	x 1 hex. hd. (2) x 1-1/8 hex. hd. (2) (2) x 11/16 x 1/16 (4) 5 x 3/32 (2) 3/8 (2) 3/8 external tooth (3) 16 hex. (2) 3/4 hex. (2)
	21 22	50912-72 50936-77	SPRING WASHER, footrest (2)	



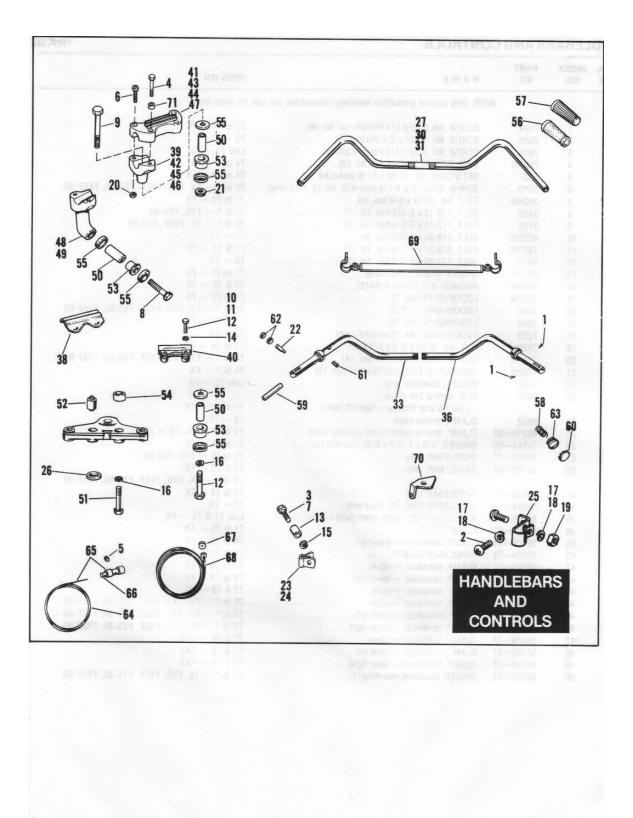
SHOCK ABSORBERS

RETAIL PRICE	INDEX NO.	PART NO.	NAME	USED ON
	1	3958	BOLT, 1/2-20 x 2-1/4 hex. hd. (2)	73 to * - FX, FXS, FXEF, FXS-80, FXEF-80
	2	5960W	SPACER, upper stud (not used with safety guards)	71 to * - FX, FXS, FXEF, FXS-80, FXEF-80
1	3	6379W	WASHER, 3/8 x 5/8 x 1/16 (2)	71 to * - FX, FXS, FXEF, FXS-80, FXEF-80
	4	6718	WASHER, 1/2 x 1 x 3/32 (4)	73 to * - FX, FXS, FXEF, FXS-80, FXEF-80
	5	6910W	WASHER, 1-21/32 x 2-15/32 x 3/32 (w/2 drilled holes) (3)	71 to * - FX, FXS, FXEF, FXS-80, FXEF-80
	6	7775	LOCKNUT, 3/8-24 x 7/16 x 9/16 hex. (4)	
	7	7993	LOCKNUT, 5/8-18 x 3/8 x 15/16 hex. (4)	
	9	54508-73	REAR SHOCK ABSORBER, complete (black) (2)	
	10	54509-71A	REAR SHOCK ABSORBER, complete (chrome)	71 & 72 - FX
	11	54509-73	REAR SHOCK ABSORBER, complete (chrome)	73 to * - FX, FXS, FXEF, FXS-80, FXEF-80
	12	54515-73	UPPER STUD (2)	73 to * - FX, FXS, FXEF, FXS-80, FXEF-80
	13	54517-67	LOWER STUD (2)	71 & Early 72 - FX
	14	54530-67	ROTATING CAM, shock absorber (2)	71 & 72 — FX
	15	54536-67	SHOCK ABSORBER, only	71 — FX
	16	54537-72	SHOCK ABSORBER, only	72 — FX
	17	54538-73	CAM SUPPORT (2)	
	18	54543-65	OUTER WASHER (upper) (4)	71 & 72 — FX
	19	54544-65	INNER WASHER (4)	71 & 72 — FX
	20	54545-65	OUTER WASHER (lower) (2)	Late 72 - FX
	21	54546-73	SHOCK ABSORBER, only	73 to * - FX, FXS, FXEF, FXS-80, FXEF-80
	24	54555-73	SPRING, shock absorber — chrome	73 to * - FX, FXS, FXEF, FXS-80, FXEF-80
	25	54558-73	ROTATING CAM, shock absorber (4)	73 to * - FX, FXS, FXEF, FXS-80, FXEF-80
	26	54559-73	CAM SLEEVE, rear shock absorber (2)	73 to * - FX, FXS, FXEF, FXS-80, FXEF-80
	27	54635-67	SPRING RETAINER, upper (2)	71 to * - FX, FXS, FXEF, FXS-80, FXEF-80
	28	54700-67	COVER, shock absorber (2)	71 to * - FX, FXS, FXEF, FXS-80, FXEF-80
	29	54704-65	COVER, shock absorber stud (3/8 in. hole) (2)	71 to * - FX, FXS, FXEF, FXS-80, FXEF-80
	30	85210-42A	RUBBER BUSHING (2)	71 & 72 — FX



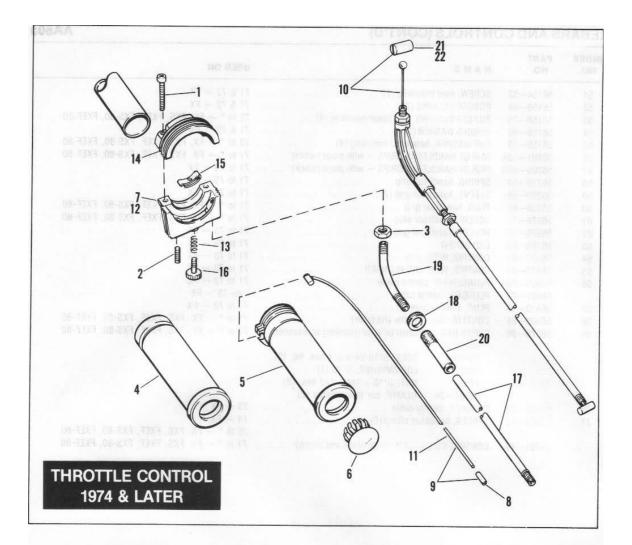
HANDLEBARS AND CONTROLS

RETAIL PRICE	INDEX NO.	PART NO.	NAME	USED ON
	Ro	N	OTE: Only current production handlebar assemblies are sold	for parts order.
1				and a final of the
	1	2594	SCREW, No. 8-32 x 1/4 Pozidriv pan hd. (4)	
	2	2660	SCREW, No. 10-24 x 3/8 Pozidriv hd	
	3	2808	SCREW, No. 8-32 x 3/8 Pozidriv pan hd.	Late 73 – FX
	4	2887W	BOLT, 5/16-18 x 1-3/4 hex. hd. (2)	74 to * - FX
	5	3207	SET SCREW, No. 10-32 x 3/16 socket hd	71 to 73 - FX
	6	3210	SCREW, 5/16-18 x 1-1/4 socket fil. hd. (2 - FX only)	74 to * - FX, FXS, FXEF, FXS-80, FXEF-80
	7	3425W	BOLT. No. 12-24 x 3/4 hex. hd.	71 to 74 - FX
	8	3450	BOLT. 1/2-13 x 2-1/2 hex. hd. (2)	77 to * - FXS, FXS-80
	9	3778	BOLT, 1/2-13 x 3-3/4 hex. hd. (2)	74 to * - FX, FXEF, FXS-80
	10	4336W	BOLT, 3/8-24 x 1-1/8 hex. hd.	71 — FX
	11	4337W	BOLT, 3/8-24 x 1-1/4 hex. hd. (2)	72 8 73 - FY
	12	4414	BOLT, 1/2-20 x 2-1/2 hex. hd. (2)	73 — FX
	13	5915B	SPACER, throttle cable clamp	71 to 74 - FX
	14	6379W	WASHER, 3/8 x 5/8 x 3/64 (2)	71 & 72 - FX
	15	7030W	LOCKWASHER, No. 12.	71 to 74 - FX
	16	7050	LOCKWASHER, 1/2 (2)	71 to * - FX FXS FXFF FXS-80 FXEF-80
	17	7069	LOCKWASHER, No. 10	
			LOCKWASHER, No. 10 external tooth	73 — FX
	18	7220	NUT, No. 10-24 x 1/8 x 3/8 hex.	71 to 74 - FX
	19	7620W	NUT, 5/16-18 x 1/4 x 1/2 hex. (4)	74 to * - FY FYS FYFE FYS-80 FYFE-80
	20	7748W	NUT, 5/ 10-10 X 1/4 X 1/2 HEX. (4)	74 to * _ EV
	21	7768W	LOCKNUT, 1/2-13 x 19/32 x 3/4 hex. (2)	Late 73 – FX
	22	9260	ROLLER, handlebar grip.	
	23	9957	CLIP, control coil (timer) (1971 & later throttle — beneath tank)	74 4- 70 54
			(1971 & later throttle — beneath tank)	71 t0 76 - FX
	24	9982	CLAMP, throttle cable	73 - FX
	25	45218-52	CLAMP, throttle cable (frame steering head)	71 & 72 - FX; 74 - FX
	26	54544-65	WASHER, 5/8 x 1-1/2 x 3/32 (curved) (2)	71 to 75 - FX
	27	55963-77	HANDLEBAR, only	77 to 79 - FXS, FXS-80
	30	56083-74	HANDLEBAR, only	
				79 to * - FX, FXS, FXEF, FXS-80, FXEF-80
	31	56083-77	HANDLEBAR, only	
	33	56084-73	HANDLEBAR SIDE, left, buckhorn	
	36	56088-69A	HANDLEBAR SIDE, right, sport (with cut-out switch)	Late 71 & 72 - FX
	38	56101-52	CLAMP COVER	71 to 73 - FX
	39	56103-74A	CLAMP, handlebar - lower left	74 to 78 - FX
	40	56104-73	HANDLEBAR CLAMP	
	41	56104-74	CLAMP, handlebar — upper	74 to 76 - FX
	42	56106-74A		74 to 78 - FX
	43	56115-77	CLAMP, handlebar — upper	77 & 78 - FX
	44	56115-79	CLAMP, handlebar — upper	79 to * - FX, FXS, FXEF, FXS-80, FXEF-80
	45	56116-77	CLAMP, handlebar - lower left	79 to * - FX, FXS, FXEF, FXS-80, FXEF-80
	46	56117-77	CLAMP, handlebar — lower right.	79 to * - FX, FXS, FXEF, FXS-80, FXEF-80
	40	56119-77	CLAMP, handlebar — upper	77 & 78 — FXS
	47	56122-77	CLAMP, handlebar — lower left	77 & 78 - FXS
	40	56122-77	CLAMP, handlebar — lower right	77 & 78 - FXS
	49	30124-11	SPACER, handlebar mounting (2)	



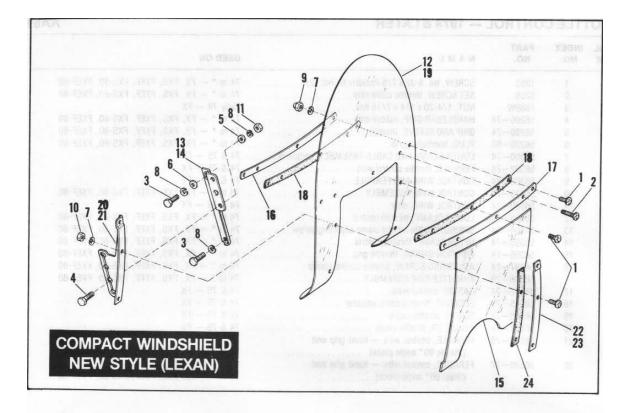
HANDLEBARS AND CONTROLS (CONT'D)

RETAIL PRICE	INDEX NO.	PART NO.	NAME	USED ON
	51	56154-52	SCREW, riser mounting (2)	71 & 72 - FX
	52	56158-49	RUBBER BUSHING (2)	71 & 72 — FX
	53	56158-73	RUBBER BUSHING, handlebar mounting (4)	73 to * - FX, FXS, FXEF, FXS-80, FXEF-80
	54	56159-49	RUBBER WASHER (2)	71 & 72 — FX
	55	56159-73	CUP WASHER, handlebar mounting (4)	73 to * - FX, FXS, FXEF, FXS-80, FXEF-80
	56	56201-62A	PAIR OF HANDLEBAR GRIPS — with plugs (white)	71 to * - FX, FXS, FXEF, FXS-80, FXEF-80
	57	56205-62A	PAIR OF HANDLEBAR GRIPS - with plugs (black)	
	58	56216-53	SPRING, handlebar grip	71 to 73 - FX
	59	56220-58	SLEEVE, handlebar grip (2)	71 to 73 - FX
	60	56238-62	PLUG, handlebar grip	71 to * - FX, FXS, FXEF, FXS-80, FXEF-80
	61	56276-31	SCREW, handlebar plug	71 to * - FX, FXS, FXEF, FXS-80, FXEF-80
	62	56278-10	ROLLER, handlebar grip	71 to 73 - FX
	63	56288-53	END SCREW	71 to 79 - FX
	64	56377-65	CONTROL WIRE, only	
	65	56378-65	CONTROL WIRE AND PLUNGER	71 to 73 - FX
	66	56400-53A	PLUNGER KIT, control cable	71 to 73 - FX
		56401-73	PLUNGER, control cable	Late 73 - FX
	67	56410-53	PLUG, control cable (2)	71 to 73 - FX
	68	56503-65	CONTROL COIL (throttle and timer)	71 to * - FX, FXS, FXEF, FXS-80, FXEF-80
	69	56575—26	CROSS BAR, handlebar (use for mounting accessories) Includes: 3974HW BOLT, 5/16-24 x 3/4 hex. hd. (2) 7041 LOCKWASHER, 5/16 (2) 7753 NUT, 5/16 x 1/4 x 1/2 hex. (2)	71 to * - FX, FXS, FXEF, FXS-80, FXEF-80
			56581-26 CLAMP, bar to handlebar (2)	
	70	61138-73	BRACKET, throttle cable	
	71	67009-72	SPACER, handlebar clamp (2)	
				76 to * - FX, FXS, FXEF, FXS-80, FXEF-80
		91701-49	CONTROL COIL — 25 ft. (front brake and clutch)	71 to * - FX, FXS, FXEF, FXS-80, FXEF-80



THROTTLE CONTROL — 1974 & LATER

RETAIL PRICE	INDEX NO.	PART NO.	ΝΑΜΕ	USED ON
	1	1203	SCREW, No. 8-32 x 7/8 Pozidriv fil. hd. (2)	74 to * - FX, FXS, FXEF, FXS-80, FXEF-80
	2	3208	SET SCREW, throttle cable stop	74 to * - FX, FXS, FXEF, FXS-80, FXEF-80
	3	7689W	NUT, 1/4-20 x 1/4 x 7/16 hex	Early 74 — FX
	4	56206-74	HANDLEBAR GRIP, rubber only	74 to * - FX, FXS, FXEF, FXS-80, FXEF-80
	5	56220-74	GRIP AND SLEEVE, throttle	74 to * - FX, FXS, FXEF, FXS-80, FXEF-80
	6	56238-62	PLUG, handlebar grip	74 to * - FX, FXS, FXEF, FXS-80, FXEF-80
	7	56300-74	LOWER CLAMP AND CABLE ASSEMBLY, complete	74 & 75 — FX
	8	56302-74	FERRULE, throttle control wire	
	9	56303-74	CONTROL WIRE AND FERRULE	
	10	56313-76	CONTROL WIRE ASSEMBLY	
	11	56389-74	CONTROL WIRE, only	
	12	56393-74A		74 to * - FX, FXS, FXEF, FXS-80, FXEF-80
	13	56394-74	SPRING, throttle control clamp adjusting screw	
	14	56395-74	UPPER CLAMP, throttle control	74 to * - FX, FXS, FXEF, FXS-80, FXEF-80
	15	56396-74	FRICTION SPRING, throttle grip	74 to * - FX, FXS, FXEF, FXS-80, FXEF-80
	16	56397-74	ADJUSTING SCREW, throttle control clamp	74 to * - FX, FXS, FXEF, FXS-80, FXEF-80
		56500-79	THROTTLE GRIP ASSEMBLY	74 to * - FX, FXS, FXEF, FXS-80, FXEF-80
	17	56502-74	CASING, control wire	74 & 75 — FX
	18	56505-74	LOCKNUT, throttle cable adjuster	
	19	56506-74	ELBOW, throttle cable	74 & 75 — FX
	20	56507-74	ADJUSTER, throttle cable	74 & 75 — FX
	21	56508-76	FERRULE, control wire - hand grip end	
			(Plastic 90 ° angle piece)	76 to * - FX, FXS, FXEF, FXS-80, FXEF-80
	22	56520-77	FERRULE, control wire — hand grip end	
			(Steel 90 ° angle piece)	76 to * - FX, FXS, FXEF, FXS-80, FXEF-80



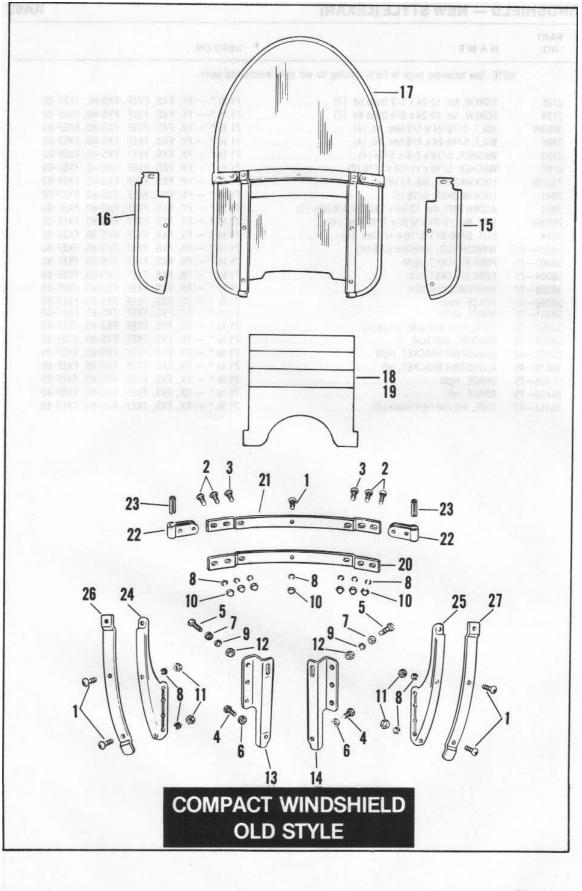
COMPACT WINDSHIELD - NEW STYLE (LEXAN)

PRICE	INDEX NO.	PART NO.	N A M E	USED ON
		NO	TE: See following page in Parts Catalog for old style winds	hield parts.
	1	2725	SCREW, No. 12-24 x 1/2 truss hd. (7)	71 to'* - FX FXS FXFF FXS-80 FXFF-80
	2	2728	SCREW, No. 12-24 x 3/4 truss hd. (2)	
	3	3953W	BOLT, 5/16-24 x 1/2 hex. hd. (4)	
	4	3996	BOLT, 5/16-24 x 7/8 hex. hd. (4)	
	5	6333	WASHER, 5/16 x 7/8 x 5/64 (4)	
	6	6702	WASHER, 5/16 x 11/16 x 1/16 (2)	
	7	7030W	LOCKWASHER, No. 12 (9)	
	8	7041	LOCKWASHER, 5/16 (8)	
	9	7651	ACORN NUT, No. 12-24 x 13/32 x 3/8 hex. (5)	
	10	7654W	NUT, No. 12-24-x 5/32 x 7/16 hex. (4)	
	11	7744	NUT, 5/16-24 x 3/16 x 1/2 hex. (4)	
	12	58001-71C	WINDSHIELD, complete (LEXAN)	
	13	58003-71	FORK BRACKET, right	
	14	58004-71	FORK BRACKET, left	71 to * - FX, FXS, FXEF, FXS-80, FXEF-80
	15	58026-77	WINDOW, adjustable	71 to * - FX, FXS, FXEF, FXS-80, FXEF-80
	16 17	58050-78 58051-78	BRACE, inner BRACE, outer	
	18	58052-78	TAPE, inner and outer brace (2)	
	19	58053-78	WINDOW, with tape	
	20	58078-49	ADJUSTING BRACKET, right	
	21	58079-49	ADJUSTING BRACKET, left	
	22	58406-75	BRACE, right	
	23	58408-75	BRACE, left	
	24	58417-77	TAPE, left and right brace (2)	



NOTE: Asterisk (*) indicates part is used for latest model year shown on cover. 143

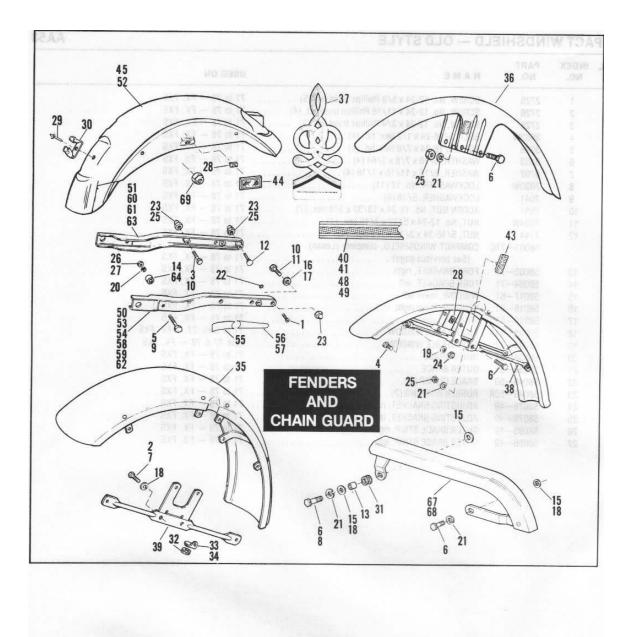
AA52



NOTE: Astonex (1) Indicates part is used for latest model year shown on cover. 142 AAT

COMPACT WINDSHIELD - OLD STYLE

RETAIL PRICE	INDEX NO.	PART NO.	NAME	USED ON	
	1	2725	SCREW, No. 12-24 x 5/8 Phillips truss hd. (5)	71 to 78 - FX, FXS	
	2	2726	SCREW, No. 12-24 x 11/16 Phillips truss hd. (4)	71 to 78 - FX, FXS	
	3	2728	SCREW, No. 12-24 x 3/4 Phillips truss hd. (2)	71 to 78 - FX, FXS	
	4	3953W	BOLT, 5/16-24 x 1/2 hex. hd. (4)	71 to 78 - FX, FXS	
	5	3996	BOLT, 5/16-24 x 7/8 hex. hd. (4)	71 to 78 - FX, FXS	
	6	6333	WASHER, 5/16 x 7/8 x 5/64 (4)	71 to 78 - FX, FXS	
	7	6702	WASHER, 5/16 x 11/16 x 1/16 (4)	71 to 78 - FX, FXS	
	8	7030W	LOCKWASHER, No. 12 (11)	71 to 78 - FX, FXS	
	9	7041	LOCKWASHER, 5/16 (8)	71 to 78 - FX, FXS	
	10	7651	ACORN NUT, No. 12-24 x 13/32 x 3/8 hex. (7)	71 to 78 - FX, FXS	
	11	7654W	NUT. No. 12-24 x 5/32 x 7/16 hex. (4)	71 to 78 - FX, FXS	
	12	7744	NUT, 5/16-24 x 3/16 x 1/2 hex. (4)	71 to 78 - FX, FXS	
		58001-71C	COMPACT WINDSHIELD, complete (Lexan)		
			(See previous page)	71 to 78 - FX, FXS	
	13	58003-71	FORK BRACKET, right	71 to 78 — FX, FXS	
	14	58004-71	FORK BRACKET, left	71 to 78 - FX, FXS	
	15	58017-61	WINDOW, lower left	71 to 78 - FX, FXS	
	16	58018-61	WINDOW, lower right	71 to 78 - FX, FXS	
	17	58020-61	WINDOW, upper	71 to 78 — FX, FXS	
	18	58025-61A	ADJUSTABLE WINDOW	71 to Early 77 — FX, FXS	
	19	58026-77	ADJUSTABLE WINDOW	Late 77 & 78 - FX, FXS	
	20	58038-61	INNER BRACE	71 to 78 - FX, FXS	
	21	58039-61	OUTER BRACE	71 to 78 - FX, FXS	
	22	58048-50	BRACE CLAMP (2)	71 to 78 - FX, FXS	
	23	58049-50A	RUBBER BUSHING (2)	71 to 78 - FX, FXS	
	24	58078-49	ADJUSTING BRACKET, right	71 to 78 - FX, FXS	
	25	58079-49	ADJUSTING BRACKET, left	71 to 78 - FX, FXS	
	26	58085-49	OUTER BRACE STRIP, right	71 to 78 - FX, FXS	
	27	58086-49	OUTER BRACE STRIP, left	71 to 78 - FX, FXS	

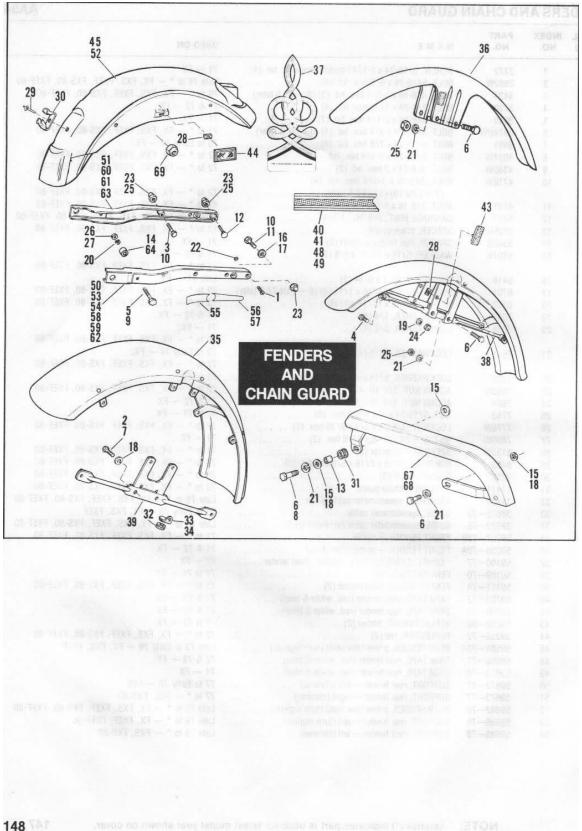




FENDERS AND CHAIN GUARD

NO.		NAME	USED ON
1	2272	SCREW, 5/16-24 x 1-1/4 Pozidriv oval ctsk. hd. (4)	71 — FX
2	2882W	BOLT. 5/16-18 x 5/8 hex. hd. (4)	Late 74 to * - FX, FXS, FXEF, FXS-80, FXEF-80
3	3434	BOLT, 3/8-16 x 1-3/8 hex. hd. (3) (2 - 80 & later)	79 to * - FX, FXS, FXEF, FXS-80, FXEF-80
4	3720	BOLT, 1/4-28 x 7/16 hex. hd. (4)	71 & 72 - FX
5	3945	BOIT 3/8-24 x 2-1/4 hex. hd. (2)	71 — FX
6	3974HW	BOLT, 5/16-24 x 3/4 hex. hd. (4) (3 - 77 & later)	71 to * - FX, FXS, FXEF, FXS-80, FXEF-80
7	3991	BOLT, 5/16-24 x 7/8 hex. hd. (4)	73 to Early 74 - FX
8	4014W	BOLT, 5/16-24 x 1-1/4 hex. hd.	77 to * - FX, FXS, FXEF, FXS-80, FXEF-80
9	4380W	BOLT, 3/8-24 x 2 hex. hd. (2)	72 to * - FX FXS FXFF, FXS-80, FXEF-80
10	4716W	BOLT, 3/8-16 x 1-1/4 hex. hd. (4)	
10	47 1044	(3 – Late 78) (1 – 80 & later)	72 to * - FX FXS FXFF FXS-80 FXFF-80
	4704	BOLT, 3/8-16 x 1-1/2 hex. hd.	80 to * - FX FXS FXEF FXS-80 FXFF-80
11	4721	CARRIAGE BOLT, 3/8-16 x 1-1/4	Late 78 to * - EX EXS EXEE EXS-80 EXEE-80
12	5423	SPACER, chain guard	72 to * _ EV EVE EVE EVE EVE 80 EVEE 80
13	5926B	SPACER, chain guaro	73 10 - FX, FX3, FXEF, TX3-00, TXEF-00
14	5942B	SPACER, rear fender support (2)	
15	6107B	WASHER, 5/16 x 11/16 x 1/8 (2)	
			77 to * - FX, FXS, FXEF, FXS-80, FXEF-80
16	6416	WASHER, 3/8 x 1 x 5/64 (2)	
17	6701	WASHER, 3/8 x 13/16 x 1/16 (4) (6 - Late 78 & later)	72 to * - FX, FXS, FXEF, FXS-80, FXEF-80
18	6702	WASHER, 5/16 x 11/16 x 1/16	73 to * - FX, FXS, FXEF, FXS-80, FXEF-80
19	7036	LOCKWASHER, 1/4 (4)	71 & 72 — FX
20	7038	LOCKWASHER, 3/8 (2)	71 — FX;
			80 to * - FX, FXS, FXEF, FXS-80, FXEF-80
21	7041	LOCKWASHER, 5/16 (4)	73 to Early 74 - FX;
			77 to * - FX, FXS, FXEF, FXS-80, FXEF-80
22	7232	LOCKWASHER, 5/16 external tooth (6)	71 — FX
23	7680W	ACORN NUT, 3/8-16 (4)	72 to * - FX, FXS, FXEF, FXS-80, FXEF-80
24	7684	ACORN NUT, 1/4-28 x 3/16 x 3/8 hex. (4)	71 & 72 - FX
25	7753	NUT, 5/16-24 x 1/4 x 1/2 hex. (6)	71 to 74 - FX
26	7776W	LOCKNUT, 3/8-24 x 3/4 x 9/16 hex. (2)	72 to * - FX, FXS, FXEF, FXS-80, FXEF-80
27	7800W	NUT, 3/8-24 x 5/16 x 9/16 hex. (2)	71 — FX
28	8133W	SPEED NUT, reflector (2)	71 to * - FX FXS FXFF FXS-80 FXFF-80
	8483	POP RIVET. 3/16 x 7/16 x 5/8 dia. hd. (3)	
29		FLASHER CLIP (3)	
30	9952	GROMMET, chain guard	70 to * _ EV EVS EVEE EVS-80 EVEE-80
31	11411	GRUMMET, chain guard	10 - 17, 170, 1761, 170-00, 1761-00
32	11431	GROMMET, speedometer cable guide	Late 70 to - FA, FAS, FAEF, FAS-00, FALT-00
33	38622-73	GUIDE, speedometer cable	13 TO Edily 10 - FA, FAS, FAEF
34	38622-78	GUIDE, speedometer cable (grommet type)	Late /8 to FX, FXS, FXEF, FXS-80, FXEF-60
35	59007-73B	FRONT FENDER — prime	
36	59028-70A	FRONT FENDER — prime (fiberglass)	
37	59100-77	"CONFEDERATE EDITION" DECAL, front fender	
38	59109-70	FENDER BRACE (2)	71 to 74 - FX
39	59111-74	FENDER BRACE, front fender (2)	75 to * - FX, FXS, FXEF, FXS-80, FXEF-80
40	59208-72	TRIM TAPE, front fender (red, white & blue)	72 & 73 — FX
41	59208-74	TRIM TAPE, rear fender (red, white & blue)	74 & 75 — FX
43	59252-69	REFLECTOR KIT, amber (2)	71 & 72 — FX
44	59255-72	REFLECTOR, red (2)	72 to * - FX, FXS, FXEF, FXS-80, FXEF-80
45	59584-73A	REAR FENDER, prime (low seat) (turn signals)	Late 73 to Early 78 - FX, FXS, FXEF
48	59650-72	TRIM TAPE, rear fender (red, white & blue)	
49	59650-74	TRIM TAPE, rear fender (red, white & blue)	74 — FX
50	59672-77	SUPPORT, rear fender — left (chrome)	77 to Early 78 - FXS
51	59673-77	SUPPORT, rear fender — right (chrome)	77 to * - FXS, FXS-80
52	59682-78	REAR FENDER, prime (low seat) (turn signals)	Late 78 to * - FX, FXS FXFF, FXS-80, FXFF-80
		SUPPORT, rear fender — left (turn signals)	Late 78 to * - FX FXFF FXFF-80
53 54	59686—78 59688—78	SUPPORT, rear fender — left (chrome)	Late 78 to * - EXS_EXS-80

NOTE: Asterisk (*) indicates part is used for latest model year shown on cover. 147

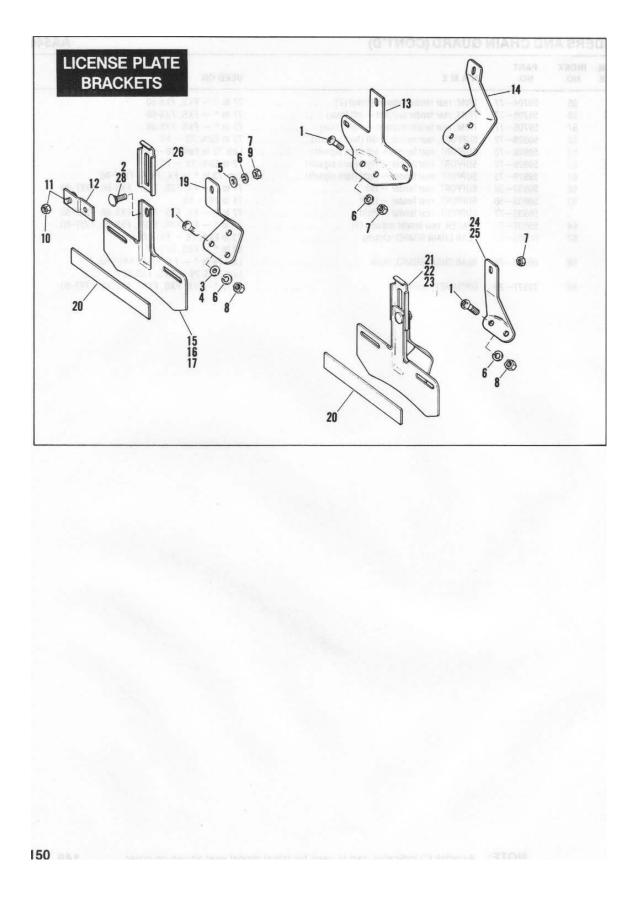




FENDERS AND CHAIN GUARD (CONT'D)

RETAIL PRICE	INDEX NO.	PART NO.	NAME	USED ON
	55	59704-77	TRIM, rear fender support (front) (2)	77 to * - FXS, FXS-80
	56	59705-77	TRIM, rear fender support - left (rear)	77 to * - FXS, FXS-80
	57	59706-77	TRIM, rear fender support - right (rear)	77 to * - FXS, FXS-80
	58	59928-72	SUPPORT, rear fender - left (turn signals)	
	59	59928-73	SUPPORT, rear fender — left (turn signals)	Late 73 to Early 78 - FX
	60	59929-72	SUPPORT, rear fender - right (turn signals)	72 to Early 73 - FX
	61	59929-73	SUPPORT, rear fender - right (turn signals)	Late 73 to * - FX, FXEF, FXEF-80
	62	59932-58	SUPPORT, rear fender - left	71 to * - FX, FXS, FXEF, FXS-80, FXEF-80
	63	59933-58	SUPPORT, rear fender — right	
		59933-77	SUPPORT, rear fender - right	77 to * - FX, FXS, FXEF, FXS-80, FXEF-80
	64	59938-72	SPACER, rear fender support (2)	72 to * - FX, FXS, FXEF, FXS-80, FXEF-80
	67	60302-73	REAR CHAIN GUARD, chrome	
	68	60302-78	REAR CHAIN GUARD, black	Late 78 to * — FX, FXEF, FXEF-80; Late 78 & 79 — FXS, FXS-80
	69	70577-26	GROMMET, rear fender	72 to * - FX, FXS, FXEF, FXS-80, FXEF-80

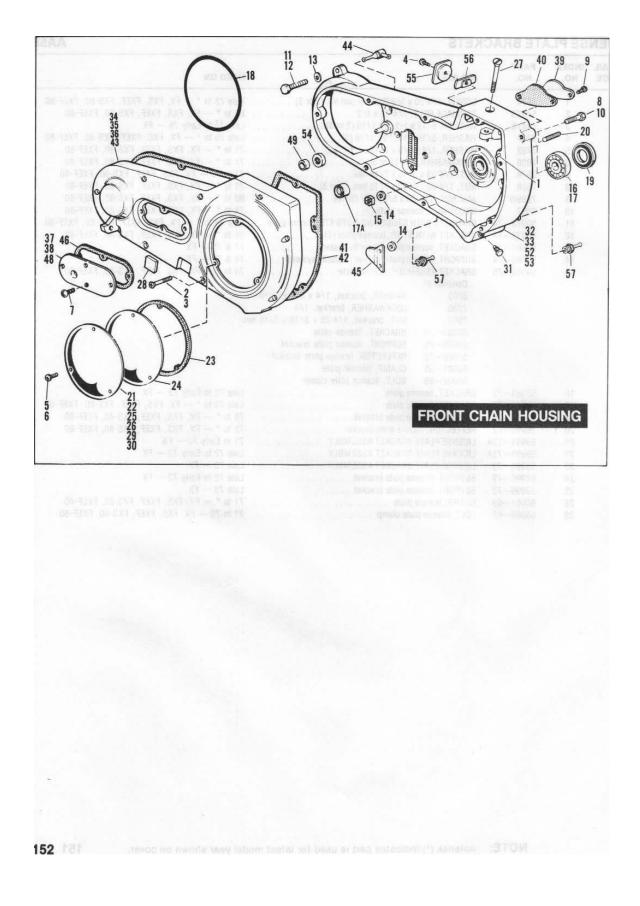
NOTE: Asterisk (*) indicates part is used for latest model year shown on cover. 149



LICENSE PLATE BRACKETS

RETAIL PRICE	INDEX NO.	PART NO.	NAME	USED ON
0.1	1	2774	SCREW, 1/4-20 x 5/8 Pozidriv pan hd. (2 or 3)	Late 73 to * - FX, FXS, FXEF, FXS-80, FXEF-80
	2	5403B	CARRIAGE BOLT, 1/4-20 x 1/2	80 to * - FX, FXS, FXEF, FXS-80, FXEF-80
	3	6341B	WASHER, 5/16 x 1-1/8 x 1/16 (2 or 3)	Late 73 to Early 75 - FX
	4	6702	WASHER, 5/16 x 11/16 x 1/16 (3)	Late 75 to * - FX, FXS, FXEF, FXS-80, FXEF-80
	5	6703	WASHER, 1/4 x 5/8 x 1/16	71 to * - FX, FXS, FXEF, FXS-80, FXEF-80
	6	7036	LOCKWASHER, 1/4 (2 or 3)	
	7	7676	NUT, 1/4-28 x 3/16 x 7/16 hex	
	8	7688	NUT, 1/4-20 x 7/32 x 7/16 hex. (2 or 3)	
	9	7689W	JAM NUT, 1/4-20 x 5/32 x 7/16 hex	
	10	7697	NYLON NUT, license plate (2)	74 to * - FX, FXS, FXEF, FXS-80, FXEF-80
	11	59978-74	BRACKETS WITH STUDS AND NUTS KIT, license plate	
	12	59979-74	BRACKET WITH STUD, license plate (2)	74 to * - FX, FXS, FXEF, FXS-80, FXEF-80
	13	59981-74	BRACKET, license plate (security system)	74 & 75 — FX
	14	59982-74	SUPPORT, license plate bracket (security system)	
	15	59983—75	BRACKET ASSEMBLY, license plate Consists of: 6703 WASHER, bracket, 1/4 x 5/8 x 1/16 7036 LOCKWASHER, bracket, 1/4 7676 NUT, bracket, 1/4-28 x 3/16 x 7/16 hr	A DIG P
			59984-73 BRACKET, license plate	The second
			59986-75 SUPPORT, license plate bracket	
			59988-72 REFLECTOR, license plate bracket	
			60001-55 CLAMP, license plate 60002-55 BOLT, license plate clamp	
	16	59984-72	BRACKET, license plate	Late 72 to Early 73 - FX
	17	59984-73	BRACKET, license plate	Late 73 to * - FX, FXS, FXEF, FXS-80, FXEF-80
	19	59986-75	SUPPORT, license plate bracket	76 to * - FX, FXS, FXEF, FXS-80, FXEF-80
	20	59988-72	REFLECTOR, license plate bracket	72 to * - FX, FXS, FXEF, FXS-80, FXEF-80
	21	59995-55A	LICENSE PLATE BRACKET ASSEMBLY	71 to Early 72 - FX
	22	59995-72A	LICENSE PLATE BRACKET ASSEMBLY	Late 72 to Early 73 - FX
	23	59995-73	LICENSE PLATE BRACKET ASSEMBLY	Late 73 - FX
	24	59999-72	SUPPORT, license plate bracket	Late 72 to Early 73 - FX
	25	59999-73	SUPPORT, license plate bracket	Late 73 - FX
	26	60001-55	CLAMP, license plate	
	28	60002-55	BOLT, license plate clamp	71 to 79 - FX, FXS, FXEF, FXS-80, FXEF-80

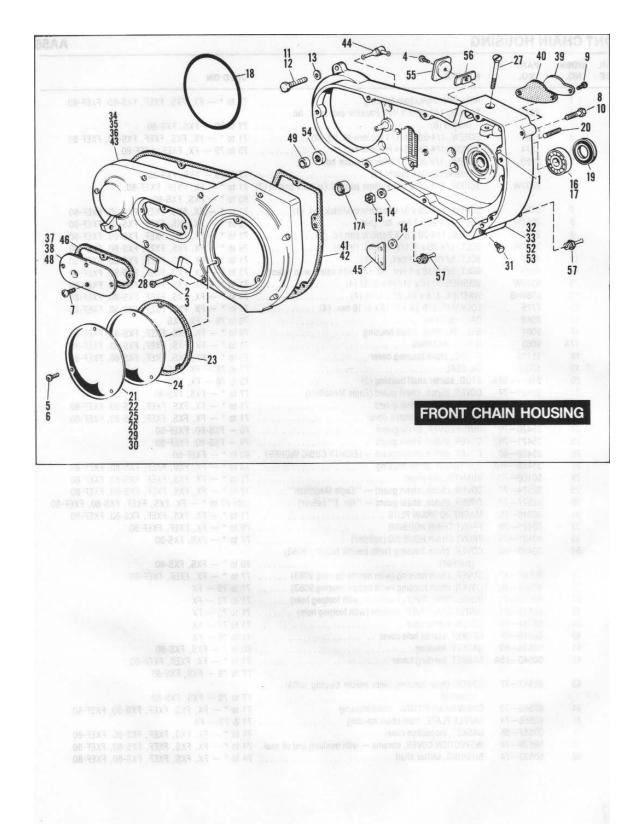
NOTE: Asterisk (*) indicates part is used for latest model year shown on cover. 151



FRONT CHAIN HOUSING

RETAIL PRICE	INDEX NO.	PART NO.	NAME	USED ON
8	1	334	ROLL PIN, front chain housing	71 to * - FX, FXS, FXEF, FXS-80, FXEF-80
	2	903	SCREW, 1/4-20 x 1-1/4 Pozidriv oval ctsk. hd.	
			(black) (8)	77 to 79 - FXS, FXS-80
	3	1301	SCREW, 1/4-20 x 1-1/4 Pozidriv fil. hd. (8)	71 to * - FX, FXS, FXEF, FXS-80, FXEF-80
	4	1374	SCREW, 1/4-28 x 3/4 Pozidriv hd	73 to 79 - FX, FXEF, FXEF-80
	5	2150	SCREW, 1/4-20 x 1/2 Pozidriv pan hd. (black) (w/lock patch) (3)	77 to 79 - FXS FXS-80
	6	2337W	SCREW, 1/4-20 x 1/2 Phillips pan hd. (w/lock patch) (3)	71 to * - FX, FXEF, FXEF-80;
	7	0050	CODENI, 4 /4 00 - 0 /4 Periodete evel ately het (4)	80 to * - FXS, FXS-80
		2356	SCREW, 1/4-20 x 3/4 Pozidriv oval ctsk. hd. (4)	
	8	2551W	BOLT, 1/4-20 x 1 hex. hd. (rear)	
	9	2774	SCREW, 1/4-20 x 5/8 Pozidriv pan hd. (2)	
	10	2872W	BOLT, 1/4-20 x 1-1/2 hex. hd. (front)	
	11	4017	BOLT, 5/16-18 x 1 hex. hd. (2)	
	12	4021	BOLT, 5/16-18 x 1 hex. hd. (2) (with safety wire holes)	
	13	6324W	WASHER, 5/16 x 11/16 x 3/32 (4)	
	14	6388HB	WASHER, 3/8 x 23/32 x 1/16 (4)	
	15	7775	LOCKNUT, 3/8-24 x 7/16 x 9/16 hex. (4)	
	16	9040	BALL BEARING	
	17	9061	BALL BEARING, chain housing	79 to * - FX, FXS, FXEF, FXS-80, FXEF-80
	17A	9063	NEEDLE BEARING	
	18	11125	O-RING, chain housing cover	
	19	12018	OIL SEAL	and the second
	20	24811-59A	STUD, starter shaft housing (2)	
	21	25401-77	COVER, clutch, chain guard (Eagle Medallion)	
	22	25414-70	COVER, clutch, chain guard	
	23	25416-70	GASKET, chain & clutch cover	
	24	25420-79	INNER COVER, chain guard	
	25	25421-79	COVER, clutch, chain guard	
	26	25426-80	COVER, clutch, chain guard — (EIGHTY CUBIC INCHES) .	
	27	31478-65A	TOP SCREW, chain housing	73 to * - FX, FXS, FXEF, FXS-80, FXEF-80
	28	50100-70	BUMPER, jiffy stand	
	29	52574-77	COVER, clutch, chain guard — "Eagle Medallion"	
	30	52577-77	COVER, clutch, chain guard — "No. 1" (silver)	Late 77 to * - FX, FXS, FXEF, FXS-80, FXEF-80
	31	60348-65	MAGNETIC DRAIN PLUG	
	32	60421-79	FRONT CHAIN HOUSING	
	33	60431-79	FRONT CHAIN HOUSING (painted)	77 to * - FXS, FXS-80
	34	60488-80	COVER, chain housing (with needle bearing 9063) (painted)	80 to * - FXS FXS-80
	35	60507-77	COVER, chain housing (with needle bearing 9063)	
	36	60508-70	COVER, chain housing (with needle bearing 9063)	
	37	60512-71	INSPECTION COVER, cadmium (with footpeg hole)	
	38	60513-71	INSPECTION COVER, chrome (with footpeg hole)	
	39	60514-65	COVER, starter hole	
	40	60518-65	GASKET, starter hole cover	
	40	60539-80	GASKET, housing	
	41	60539-80 60540-65A	GASKET, housing cover	
	42			77 to 79 — FXS, FXS-80
	43	60547-77	COVER, chain housing (with needle bearing 9063) (painted)	77 to 79 - FXS FXS-80
	44	60549-70	CHAIN OILER FITTING, chain housing	
	45	60556-74	BAFFLE PLATE, front chain housing	
	45	60567-65	GASKET, inspection cover	
	40	60579-74	INSPECTION COVER, chrome — with bushing and oil seal.	
	49	60593-74	BUSHING, shifter shaft	74 to * - FX, FXS, FXEF, FXS-80, FXEF-80

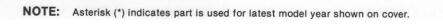
NOTE: Asterisk (*) indicates part is used for latest model year shown on cover. 153

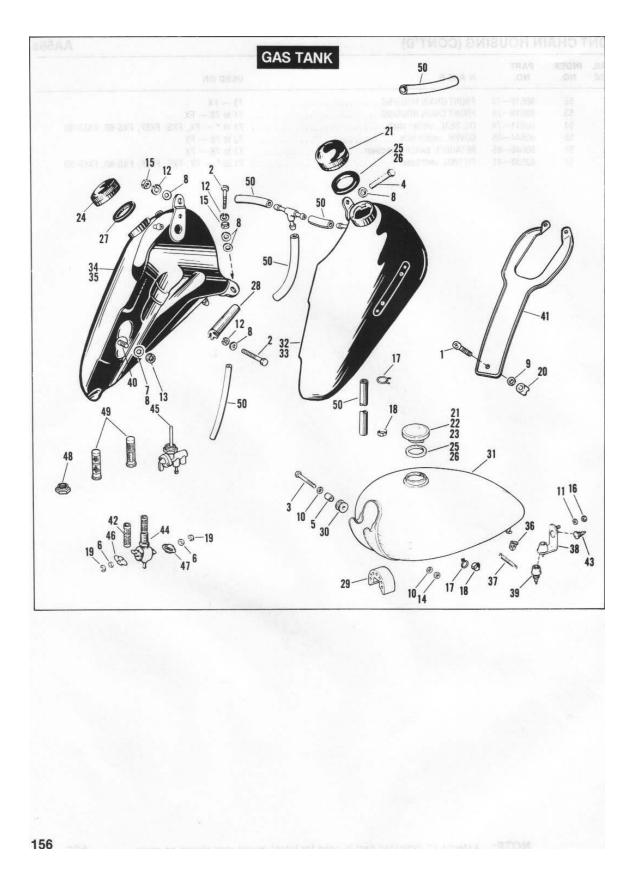


154 est seven on revolution last for last of the seven of advertise (1) where it is a seven of a se

FRONT CHAIN HOUSING (CONT'D)

PRICE	INDEX NO.	PART NO.	NAME	USED ON
	52	60619-73	FRONT CHAIN HOUSING	73 — FX
	53	60619-74	FRONT CHAIN HOUSING	
	54	60641-74	OIL SEAL, shifter shaft	
	55	60644-65	COVER, switch hole	
	56	60646-65	RETAINER, switch hole cover	
	57	63533-41	FITTING, vent hose	






GAS TANK


1 903 SCREW, 1/4-20 x 1-1/4 Pozidriv oval ctsk. hd. (black) 77 tb * - FXS, FXEF, FXS-80, FXEF-80 2 3960W B0LT, 5/16-24 x 1 het. hd. (3) 77 tb * - FX FXEF, FXS-80, FXEF-80 3 4083W B0LT, 5/16-24 x 3-3/4 het. hd. 75 tb * - FX FXEF, FXS-80, FXEF-80 4 4725 B0LT, 5/16-24 x 3-3/4 het. hd. 75 tb * - FX FXEF, FXS-80, FXEF-80 5 5988 SPACER, tank - front (2) 75 tb * - FX FXEF, FXS-80, FXEF-80 6 6160P Thu TNU * MSERE, 5/16 x 11/16 X 3/32 (2) 71 tb 74 - FX FXSEF, FXS-80, FXEF-80 9 6332B WASHER, 5/16 x 3/4 x 1/16 (5) 77 tb * - FX, FXSE, FXEF, FXS-80, FXEF-80 FXEF-80 10 6804 WASHER, 5/16 x 3/4 x 1/2 (14) 73 tb * - FX FXEF, FXS-80, FXEF-80 11 7038 LOCKWASHER, 5/16 internal tooth (2) 71 tb * - FX, FXSE, FXEF, FXS-80, FXEF-80 12 7041 LOCKWASHER, 5/16 internal tooth (2) 71 tb * - FX, FXEF, FXS-80, FXEF-80 13 T12, 5/12 A 1/2 A 1/2 K 1/2 fa /2 L 71 tb * - FX, FXEF, FXS-80, FXEF-80 14 7727 LOCKWASHER, 5/16 internal tooth (2) 71 tb * - FX 17 T12 TXEF, FXEF	RETAIL PRICE	NO.	PART NO.	NAME	USED ON
$ \begin{array}{c} 71 \text{ b}^{-} - FXS, FXEF, FXS-80, FXEF-80 \\ 73 \text{ b}^{-} - FX \\ 4 4725 \\ 801T, 5/16 + 724 \times 3:3/4 \text{ hsc. hd.} \\ 71 \text{ b}^{-} - FX \\ 72 \\ 73 \text{ b}^{-} - FX \\ 73 \text{ b}^{-} - FX \\ 74 \\ 75 \\ 78 \\ 78 \\ 78 \\ 78 \\ 78 \\ 78 \\ 78$			903	SCREW, 1/4-20 x 1-1/4 Pozidriv oval ctsk. hd. (black)	77 to * - FXS, FXEF, FXS-80, FXEF-80
3 4083W BOLT, 5/16-24 × 3/4 hex. hd.		2	3960W	BOLT, 5/16-24 x 1 hex. hd. (3)	
4 4725 BOLT, 5/16-24 × 2-3/4 hex, hd. 71 to * - F, FXS, FXEF, FXS-80, FXEF-80 5 5988 SPACEE, han-f mont (2) 71 to 74 - FX 6 6160P THRUST WASHER, 5/16 x17/16, 3723 (2) 71 to 75 - FX 7 10 75 - FX FX 70 to 75 - FX 8 63228 WASHER, 5/16 x15/16 x1/16, 3723 (2) 71 to 75 - FX 9 63328 WASHER, 5/16 x1/16 x372 (2) 71 to 75 - FX 10 6604 WASHER, 5/16 (12) 71 to 7 - FX, FXS, FXEF, FXS-80, FXEF 11 7038 LOCKWASHER, 5/16 (12) 71 to 7 - FX, FXS, FXEF, FXS-80, FXEF-80 12 7041 LOCKWASHER, 5/16 (12) FX 71 to 7 - FX, FXS, FXEF, FXS-80, FXEF-80 13 7127 LOCKWASHER, 5/16 (12) FX 71 to 7 - FX FXEF, FXS-80, FXEF-80 14 7727 LOCKWASHER, 5/16 (12) FX 71 to 7 - FX FXEF, FXS-80, FXEF-80 15 7738 NUT, 5/16-24 x17/64 x1/2 hex, (4) T1 to 7 - FX, FXEF, FXS-80, FXEF-80 71 to 7 - FX 16 7783 NUT, 5/16-24 x17/64 x1/2 hex, (2) T1 to 7 - FX, FXEF, FXS-80, FXEF-80 71 to 7 - FX 10104-72 GKEF, FXA +8					77 to * - FXS, FXEF, FXS-80, FXEF-80
5 5988 SPACER, tank — front (2) 73 to * - FX 6 6160P THUST WASHER, 5/nf6 x 1/16 x 3/3 (2) 71 to 74 - FX 7 6324W WASHER, 5/16 x 1/16 (3) 71 to 75 - FX 8 63328 WASHER, 5/16 x 1/16 (3) 71 to 75 - FX 9 63328 WASHER, 5/16 x 1/16 (4) 71 to * - FX, FXS, FXEF, FXS-80, FXEF-80 10 6804 WASHER, 5/16 (2) 73 to * - FX 11 7038 LOCKWASHER, 5/16 (2) 73 to * - FX 12 7041 LOCKWASHER, 5/16 (1/2) FX 13 7127 LOCKWASHER, 5/16 (1/2) Pax, (4) 71 to * - FX 14 7727 LOCKWASHER, 5/16 (1/2) Pax, (4) 71 to * - FX 15 7753 NUT, 5/16-24 x 1/2 / 1/2 Pax, (4) 71 to * - FX 16 7788 NUT, 3/8-16 x 5/16 x 9/16 hex, (2) 73 to * - FX 17 9983 WHE CLAMP (1/2 in, o, do so(5) 71 to * - FX, FXEF, FXS-80, FXEF-80 18 10014 BAND CLAMP (1/2 in, o, do so(5) 71 to * - FX, FXEF, FXS-80, FXEF-80 19 1040P LOCKNINE (2) 71 to * - FX, FXEF, FXS-80, FXEF-80 10 10				BOLT, 5/16-24 x 3-3/4 hex. hd	73 to * - FX
6 61600P THRUST WASHER, Simm (as required) 71 to 74 - FX 7 6324W WASHER, 5/16 x 11/16. 32(2) 71 to 75 - FX 8 6327B WASHER, 5/16 x 11/16. 32(2) 71 to 75 - FX 9 6332B WASHER, 1/2 x 1.1/2 k 1/16 (4) 73 to * - FX 10 6604 WASHER, 1/2 x 1.1/2 k 1/16 (4) 73 to * - FX 11 7038 LOCKWASHER, 3/16 (2) 71 to * - FX, FXS, FXEF, FXS-80, FXEF 12 7041 LOCKWASHER, 5/16 (1c) 71 to * - FX, FXS, FXEF 13 7127 LOCKWASHER, 5/16 (1c) 71 to * - FX, FXS, FXEF, FXS-80, FXEF-80 14 7727 LOCKWASHER, 5/16 (1c) 71 to * - FX 15 7753 NUT, 5/16-24 x 1/2 hex, (4) 71 to * - FX 16 7783 NUT, 3/8-16 x 5/16 x 9/16 hex, (2) 71 to * - FX 17 9933 WIE CLAMP (1/2 in, o.d. hose) (5) 71 to * - FX FXEF, FXS-80, FXEF-80 17 1014 BAND CLAMP (1/2 in, o.d. hose) (2) 71 to * - FX, FXS, FXEF, FXS-80, FXEF-80 10 10104 PL LOCK NING (2) 71 to * - FX, FXS, FXEF, FXS-80, FXEF-80 10 10102-75 CAP, gas tank (rented)<				BOLT, 5/16-24 x 2-3/4 hex. hd	71 to * - FX, FXS, FXEF, FXS-80, FXEF-80
7 6324W WASHER, 5/16 x 1/16 x 1/16 x 3/32 (2) 71 to 7 = FX 8 6327B WASHER, 5/16 x 3/4 x 1/16 (5) 71 to 7 = FX 9 6332B WASHER, 5/16 x 1/16 x 1/16 71 to 7 = FX 10 6304 WASHER, 1/2 x 1/78 x 1/16 (4) 71 to 7 = FX 11 7038 LOCKWASHER, 5/16 (2) 71 to 7 = FX 12 7041 LOCKWASHER, 5/16 (2) 71 to 7 = FX 13 7127 LOCKWASHER, 5/16 (2) 71 to 7 = FX 14 7727 LOCKWASHER, 5/16 (2) 71 to 7 = FX 15 7753 NUT, 5/16-24 x 1/2 hex. (4) 71 to 7 = FX 16 7783 NUT, 3/3-16 x 5/16 x 1/16 hex. (2) 71 to 7 = FX 17 9993 WIRE CLAMP (1/2 ln. o.d. hose) (5) 71 to 7 = FX 18 10014 BAND CLAMP (1/2 ln. o.d. hose) (2) 71 to 7 = FX 19 10404P LOX RING (2) 71 to 7 = FX 20 60975-7 BOK RING (2) 71 to 7 = FX 21 61103-72P CAP, gas tank (wented) Late 73 to 7 = FX 22 61103-72P CAP, gas tank (mote ented) Late 73 to 7 = FX			5988	SPACER, tank — front (2)	73 to * - FX
8 63278 WASHER, 5/16 x 3/4 x 1/16 (5). 71 8 72 - FX; 9 63328 WASHER, 5/16 x 15/16 x 1/16. 71 to * - FX, FXS, FXEF, FXS-80, FXEF-80 10 6804 WASHER, 1/2 x 1-1/8 x 1/16 (4). 73 to * - FX 11 7038 LOCKWASHER, 5/16 (2). 71 to * - FX, FXS, FXEF, FXS-80, FXEF 12 7041 LOCKWASHER, 5/16 infernal tooth (2). Entry 71 - FX 14 7727 LOCKWASHER, 5/16 km 1/2 f2 km. (4). 73 to * - FX 15 7753 NUT, 3/16 2x 1/2 f4 1/2 fx km. (2). 73 to * - FX 16 7783 NUT, 3/16 2x 1/2 fa km. (2). 71 to * - FX, FXS, FXEF, FXS-80, FXEF-80 17 9993 WIRE CLAMP (1/2 in. o.d. hose) (5). 71 to * - FX, FXS, FXEF, FXS-80, FXEF-80 18 10014 BAND CLAMP (1/2 in. o.d. hose) (2). 71 to * - FX, FXS, FXEF, FXS-80, FXEF-80 19 11040H DUNT MING gas tank tmim. 78 to * - FXS, FXEF, FXS-80, FXEF-80 20 60975-73 MOUTTING (2). 71 to * - FX, FXS, FXEF, FXS-80, FXEF-80 21 61103-73 CAP, gas tank (wnted) 71 to * - FX, FXS, FXEF, FXS-80, FXEF-80 21 </td <td></td> <td>6</td> <td>6160P</td> <td></td> <td></td>		6	6160P		
9 6332B WASHER, 5/16 x 15/16 x 1/16 77 to * - FX, FXS, FXEF, FXS-80, FXEF-80 10 6604 WASHER, 1/2 x 1-1/8 x 1/16 (4) 71 to * - FX 11 7038 LOCKWASHER, 5/16 (2) 71 to * - FX 12 7041 LOCKWASHER, 5/16 (2) 71 to * - FX 13 7127 LOCKWASHER, 5/16 (2) 71 to * - FX 14 7727 LOCKWASHER, 5/16 (2) 71 to * - FX 15 7753 NUT, 5/16-24 x 1/2 hax, 1/2 hax, 71 to * - FX 75 to * - FX 16 7783 NUT, 3/8-16 x 5/16 x 9/16 hax, (2) 71 to * - FX, FXS, FXEF, FXS-80, FXEF-80 16 7783 NUT, 3/8-16 x 5/16 x 9/16 hax, (2) 71 to * - FX 17 9993 WIRE CLAMP (1/2 ln. o. d. hose) (2) 71 to * - FX 16 7783 NUT, 3/8-16 x 5/16 x 9/16 hax, (2) 71 to * - FX 17 9993 WIRE CLAMP (1/2 ln. o. d. hose) (2) 71 to * - FX 17 104 Lat 73 to * - FX FXEF, FXS-80, FXEF-80 FXEF, FXS-80, FXEF-80 18 10014 BAND CLAMP (1/2 ln. o. d. hose) (2) 71 to * - FX FXS, FXEF, FXS-80, FXEF-		7	6324W	WASHER, 5/16 x 11/16 x 3/32 (2)	71 to 75 - FX
9 6332B WASHER, 5/16, 172, 11, 76, 116, 1176, 1176, 1176, 1176, 1177, 10* - FX, FXEF, FXS-80, FXEF-80 11 7038 LOCKWASHER, 37, 87, (2), 73, 10* - FX, FXS, FXEF 12 7041 LOCKWASHER, 5/16, 116, 117, 116*, 1174, 1172, 117, 117, 117, 117, 117, 117, 11		8	6327B	WASHER, 5/16 x 3/4 x 1/16 (5)	
9 6332B WASHER, 5/16, 172, 11, 76, 116, 1176, 1176, 1176, 1176, 1177, 10* - FX, FXEF, FXS-80, FXEF-80 11 7038 LOCKWASHER, 37, 87, (2), 73, 10* - FX, FXS, FXEF 12 7041 LOCKWASHER, 5/16, 116, 117, 116*, 1174, 1172, 117, 117, 117, 117, 117, 117, 11					77 to * - FX, FXS, FXEF, FXS-80, FXEF-80
11 7088 LOCKWASHER, 5/16 (2) 71 to * - FX 12 7041 LOCKWASHER, 5/16 internal tooth (2) Fairy 71 - FX 14 7727 LOCKWASHER, 5/16 internal tooth (2) Fairy 71 - FX 14 7727 LOCKWASHER, 5/16 internal tooth (2) Fairy 71 - FX 15 7733 NUT, 5/16-24x 17/64 x1/2 hex, (4) 71 to * - FX, FXEF, FXS-80, FXEF-80 16 7783 NUT, 3/6-16 x5/16 x 9/16 hex, (2) 73 to * - FX 17 9993 WIRE CLAMP (1/2 in. o. d. hose) (5) 71 to * - FX, FXS, FXEF, FXS-80, FXEF-80 18 10014 BAND CLAMP (1/2 in. o. d. hose) (2) 71 to * - FX, FXS, FXEF, FXS-80, FXEF-80 19 11040P LOCK RING (2) 71 to * - FX, FXS, FXEF, FXS-80, FXEF-80 20 60975-78 MOUNTING, gas tank trimt 76 to * - FX, FXS, FXEF, FXS-80, FXEF-80 21 61103-36 CAP, gas tank (noted) Late 73 to * - FX, FXS, FXEF, FXS-80, FXEF-80 23 61103-73 CAP, gas tank (not ented) Late 73 to * - FX 24 61103-73 CAP, gas tank (not ented) Late 73 to * - FX 25 61114-74 GASKET, fank cap T1 to far2 - FX 26		9	6332B		77 to * - FXS, FXEF, FXS-80, FXEF-80
12 7041 LOCKWASHER, 5/16 (2) 71 to* - FX, FXS, FXEF 13 7127 LOCKWASHER, 5/16 internation (2) Early 71 - FX, FXS, FXEF 14 7727 LOCKNUT, 5/16-24 x 1/4 x 1/2 hex. 73 to* - FX 15 7753 NUT, 5/16-24 x 1/764 x 1/2 hex. (4) 71 to* - FX, FXS, FXEF, FXS-80, FXEF-80 16 7763 NUT, 3/8-16 x 5/16 x 9/16 hex. (2) 73 to* - FX 17 1014 BAND CLAMP (1/2 in. o. d. hose) (2) 71 to* - FX, FXS, FXEF, FXS-80, FXEF-80 18 10014 BAND CLAMP (1/2 in. o. d. hose) (2) 71 to* - FX, FXS, FXEF, FXS-80, FXEF-80 19 11040P LOCK RING (2) 71 to* - FX, FXS, FXEF, FXS-80, FXEF-80 10 60975-78 MOUNTING gas tank timm 78 to* - FX, FXS, FXEF, FXS-80, FXEF-80 21 61102-73 CAP, gas tank (vented) Late 73 to* - FX, FXS, FXEF, FXS-80, FXEF-80 23 61103-72P CAP, gas tank (vented) Late 73 to* - FX, FXS, FXEF, FXS-80, FXEF-80 24 61103-73 CAP, gas tank (vented) Late 73 to* - FX 25 61114-78 GASKET, fight tank cap 71 to Early 77 - FX 26 61132-63P RUBEER BUSHING, gas tank - front 73 to* - F		10	6804	WASHER, 1/2 x 1-1/8 x 1/16 (4)	73 to * - FX
13 7127 LOCKWASHER, 5/16 infernation (2) Early 71 - FX 14 7727 LOCKNUT, 5/16-24 x 1/2 hax, 4/2 hax, 4/2 73 to * - FX 15 7753 NUT, 5/16-24 x 17/2 hax, 1/2 hax, 4/2 73 to * - FX 16 7783 NUT, 3/8-16 x 5/16 x 9/16 hax, (2) 71 to * - FX, FXS, FXEF, FXS-80, FXEF-80 17 9993 WIEC CLAMP (1/2 in. od. hose) (5) 71 to * - FX, FXS, FXEF, FXS-80, FXEF-80 18 10014 BAND CLAMP (1/2 in. od. hose) (2) 71 to * - FX, FXS, FXEF, FXS-80, FXEF-80 19 11040P LOCK RING (2) 71 to * - FX, FXS, FXEF, FXS-80, FXEF-80 20 60975-78 MOUNTING gas tank (vented) Late 73 to * - FX 21 61103-73 CAP, gas tank (vented) Late 73 to * - FX 23 61104-73 CAP, gas tank (not vented) Late 73 to * - FX 24 61103-73 CAP, gas tank (not vented) Late 73 to * - FX 25 61114-48 GASKET, tank cap 71 to Early 77 to * - FX 26 6112-65P RUBBER BUSHING, gas tank - front 73 to * - FX 27 6112-65P RUBBER BUSHING, gas tank - front 73 to * - FX 28 6121		11	7038	LOCKWASHER, 3/8 (2)	73 to * - FX
14 7727 LOCKNUT, 5/16-24 x 1/4 x 1/2 hex. 73 to * - FX 15 7753 NUT, 5/16-24 x 1/2 hex. (4) 71 to * - FX 16 7783 NUT, 5/16-24 x 1/2 hex. (4) 71 to * - FX 17 9933 WIE CLAMP (1/2 in. o.d. hose) (5) 71 to * - FX 18 10014 BAND CLAMP (1/2 in. o.d. hose) (2) 71 to * - FX, FXS, FXEF, FXS-80, FXEF-80 19 11040P LOCK RING (2) 71 to * - FX, FXS, FXEF, FXS-80, FXEF-80 20 60975-78 MOUNTING, gas tank trim 78 to * - FXS, FXEF, FXS-80, FXEF-80 21 61103-72P CAP, gas tank (vented) 71 to * 14 - FX 23 61103-72P CAP, gas tank (vented) Late 73 to * - FXS, FXEF, FXS-80, FXEF-80 24 61113-72P CAP, gas tank (vented) Late 73 to * - FX 25 61114-48 GASKET, right tank cap 71 to Early 77 - FX 26 61112-39 FILLER STRIP, rubber (standard seat) 71 to * - FX 26 61122-39 FILLER STRIP, rubber (standard seat) 71 to * - FX 27 61139-65A GASTANK, right (3-1/2 gal.) (prime) 71 to * - FX 28 61122-39 FILLER STR		12	7041	LOCKWASHER, 5/16 (2)	71 to * - FX, FXS, FXEF
15 7753 NUT, 5/16-24 x 17/64 x 1/2 hex. (4) 71 & 71 & 72 - FX; 16 7783 NUT, 3/8-16 x 5/16 x 9/16 hex. (2) 71 to * - FX, FXEF, FXS-80, FXEF-80 17 9993 WIRE CLAMP (1/2 in. o.d. hose) (5) 71 to * - FX, FXS, FXEF, FXS-80, FXEF-80 19 11040P LOCK RING (2) 71 to * - FX, FXS, FXEF, FXS-80, FXEF-80 19 11040P LOCK RING (2) 71 to * - FX, FXS, FXEF, FXS-80, FXEF-80 20 60975-78 MOUNTING, gas tank trim 78 to * - FX, FXS, FXEF, FXS-80, FXEF-80 21 61103-36 CAP, gas tank (vented) 11 a F7 a FX FXEF-80 23 61103-73 CAP, gas tank (vented) Late 73 to * - FX, FXS, FXEF, FXS-80, FXEF-80 24 61111-77 GASKET, indit tank cap Late 73 to * - FX 25 61114-48 GASKET, indit tank cap T1 to Early 77 - FX 26 61114-48 GASKET, indit tank cap T1 to Z - FX 27 61126-65 RASKET RIP, rubber (standard seat) T1 to Z - FX 28 61139-73 MOUNTING CUSHION, gas tank - front 73 to * - FX 29 61139-73 MOUNTING GUSHION, gas tank - front 73 to * - FX <tr< td=""><td></td><td>13</td><td>7127</td><td>LOCKWASHER, 5/16 internal tooth (2)</td><td>Early 71 — FX</td></tr<>		13	7127	LOCKWASHER, 5/16 internal tooth (2)	Early 71 — FX
16 7783 NUT, 3/8-16 x 5/16 x 9/16 hex. (2)		14	7727	LOCKNUT, 5/16-24 x 1/4 x 1/2 hex	73 to * - FX
16 7783 NUT, 3/8-16 x 5/16 x 9/16 hex. (2)		15	7753	NUT, 5/16-24 x 17/64 x 1/2 hex. (4)	71 & 72 - FX;
16 7783 NUT, 3/2-16 x 5/16 x 9/16 hex. (2) 73 to * - FX 17 9993 WIRE CLAMP (1/2 in. o.d. hose) (5) 71 to * - FX, FXS, FXEF, FXS-80, FXEF-80 18 10014 BAND CLAMP (1/2 in. o.d. hose) (2) 71 to * - FX, FXS, FXEF, FXS-80, FXEF-80 19 11040P LOCK RING (2) 71 to * - FX, FXS, FXEF, FXS-80, FXEF-80 20 60975-78 MOUNTING, gas tank trim 78 to * - FX, FXS, FXEF, FXS-80, FXEF 21 61102-73 CAP, gas tank (vented) 1ate 73 to * - FX, FXFF, FXS-80, FXEF 22 61103-72 CAP, gas tank (not vented) 1ate 73 to * - FX 24 61103-73 CAP, gas tank (not vented) 1ate 77 to * - FX 25 61114-48 GASKET, right tank cap 71 to Early 77 - FX 26 61122-39 FILLER STRIP, rubber (standard seat) 71 & 72 - FX 29 61139-73 MOUNTING CUSHION, gas tank - front 73 to * - FX 30 61122-65P RUBBER BUSHING, gas tank - front 73 to * - FX 30 61122-65P RUBBER BUSHING, gas tank - front 73 to * - FX 31 61212-65P RUBBER BUSHING, gas tank (rot 12/2 gal.) (prime) 71 to * - FX <td< td=""><td></td><td></td><td></td><td></td><td></td></td<>					
17 9993 WIRE CLAMP (1/2 in. o.d. hose) (5)		16	7783	NUT, 3/8-16 x 5/16 x 9/16 hex. (2)	73 to * - FX
18 10014 BAND CLAMP (1/2 in. od. hose) (2). 71 to * - FX, FXS, FXEF, FXS-80, FXEF-80 19 11040P LOCK RING (2). 71 to * - FX, 20 60975-78 MOUNTING, gas tank (vented) Late 73 to * - FX, FXS, FXEF, FXS-80, FXEF 21 61102-73 CAP, gas tank (vented) Late 73 to * - FX, FXS, FXEF, FXS-80, FXEF 22 61103-72P CAP, gas tank (vented) Late 73 to * - FX, FXS, FXEF, FXS-80, FXEF-80 24 61103-72P CAP, gas tank (vented) Late 73 to * - FX 24 61103-73 CAP, gas tank (vented) Late 73 to * - FX 26 61114-48 GASKET, tenk cap Late 77 to * - FX 26 61114-48 GASKET, tenk cap Late 77 to * - FX 27 611122-39 FILLER STRP, rubber (standard seat) .71 & 72 - FX 28 61122-39 FULLER STRP, rubber (standard seat) .73 to * - FX 30 61152-65P RUBBER BUSHING, gas tank - front (2) .73 to * - FX 31 61214-73A GAS TANK, fight (3-1/2 gal.) (prime) .71 & 72 - FX 32 61217-63A GAS TANK, fight (3-1/2 gal.) (prime) .71 & 72 - FX 33 61526-		17	9993		
19 11040P LOCK RING (2) 71 to 74 - FX 20 60975-78 MOUNTING, gas tank trim 78 to * - FXS, FXEF, FXS-80, FXEF-80 21 61102-73 CAP, gas tank (vented) Late 73 to * - FX, FXS, FXEF, FXS-80, FXEF-80 22 61103-73 CAP, gas tank (vented) T1 & 72 - FX 23 61103-72 CAP, gas tank (outwented) Late 73 to * - FXS, FXEF, FXS-80, FXEF-80 24 61103-73 CAP, gas tank (ap Late 73 to * - FX 26 61114-77 GASKET, tank cap Late 77 to * - FX 26 61114-81 GASKET, telt tank cap T1 & 72 - FX 27 61116-65 GASKET, telt tank cap T1 & 72 - FX 28 61122-39 FILLER STRIP, rubber (standard seat) T1 & 72 - FX 29 61139-73 MOUNTING CUSHINO, gas tank - front T3 to * - FX 30 61152-65P RUBBER BUSHING, gas tank - front (2) T3 to * - FX 31 61214-73A GAS TANK, right (3-1/2 gal.) (prime) T1 & 72 - FX 32 61216-67A GAS TANK, right (3-1/2 gal.) (prime) T1 & 72 - FX 33 61216-67A GAS TANK, right (2-1/2 gal.) (prime)		18	10014	BAND CLAMP (1/2 in. o.d. hose) (2).	71 to * - FX, FXS, FXFF, FXS-80, FXFF-80
20 60975-78 MOUNTING. gas tank trim		19	11040P		
21 61102-73 CAP, gas tank (vented) Late 73 to * - FX, FXS, FXEF, FXS-80, FXEF 22 61103-72P CAP, gas tank (vented) 71 & 72 - FX 24 61103-73 CAP, gas tank (not vented) Late 73 to * - FX 24 61103-73 CAP, gas tank (not vented) Late 73 to * - FX 25 61111-77 GASKET, tank cap T1 to Early 77 - FX 26 6112-39 FILLER STRIP, rubber (standard seal) T1 & 72 - FX 28 61122-39 FILLER STRIP, rubber (standard seal) T1 & 72 - FX 29 61139-73 MOUNTING CUSHION, gas tank - front T3 to * - FX 30 61122-65P RUBBER BUSHING, gas tank - front (2) T3 to * - FX 31 61214-73A GAS TANK, right (3-1/2 gal.) (prime) T1 & 72 - FX 32 61218-67A GAS TANK, right (3-1/2 gal.) (prime) T1 & 72 - FX 33 61218-67A GAS TANK, right (3-1/2 gal.) (prime) T1 & 72 - FX 34 61230-69A GAS TANK, right (3-1/2 gal.) (prime) T1 & 72 - FX 35 61246-67A GAS TANK, right (3-1/2 gal.) (prime) T1 & 72 - FX 36 61266-67A GAS TANK, right		20	60975-78		
22 61103-36 CAP, gas tank (vented) 71 & 72 - FX 23 61103-72 CAP, gas tank (not vented) Late 73 to * - FXS, FXEF, FXS-80, FXEF-80 24 61103-73 CAP, gas tank (not vented) Late 73 to * - FX 25 61111-77 GASKET, tank cap 71 to Early 77 - FX 26 61114-48 GASKET, tright tank cap 71 to Zarly 77 - FX 27 61116-65 GASKET, left tank cap 71 to Zarly 77 - FX 28 61122-39 FILLER STRIP, rubber (standard seat) 71 to Zarly 77 - FX 29 61139-73 MOUNTING CUSHION, gas tank - front 73 to * - FX 30 6122-65P RUBBER BUSHING, gas tank - front (2) 73 to * - FX 31 61214-73A GAS TANK, right (3-1/2 gal.) (prime) 71 to * - FX 32 61214-73A GAS TANK, right (3-1/2 gal.) (prime) 71 to * - FX 33 6124-67A GAS TANK, right (3-1/2 gal.) (prime) 71 to * - FX 34 61230-69A GAS TANK, right (3-1/2 gal.) (prime) 71 to * - FX 35 61426-67A GAS TANK, right (3-1/2 gal.) (prime) 71 to * - FX 36 61566-734 GAS TANK, right		21		CAP, gas tank (vented)	late 73 to * - FX FXS FXFF FXS-80 FXFF-80
23 61103-72P CAP, gas tank Early 73 - FX 24 61103-73 CAP, gas tank (not vented) Late 73 to * - FXS, FXEF, FXS-80, FXEF-80 25 61114-48 GASKET, tank cap Late 77 to * - FX 26 61114-48 GASKET, tright tank cap 71 to Early 77 - FX 27 61116-65 GASKET, telt tank cap 71 to Early 77 - FX 28 61122-39 FILLER STRIP, rubber (standard seat) 71 & 72 - FX 29 61139-73 MOUNTING CUSHION, gas tank - front 73 to * - FX 30 61152-65P RUBBER BUSHING, gas tank - front (2) 73 to * - FX 31 61214-73A GAS TANK, (right (3-1/2 gal.) (prime) 71 & 72 - FX 33 61218-67A GAS TANK, (right (3-1/2 gal.) (prime) 71 & 72 - FX 34 61230-69A GAS TANK, kift (3-1/2 gal.) (prime) 71 to * - FXS, FXEF, FXS-80, FXEF-80 34 61426-674 GAS TANK, kift (3-1/2 gal.) (prime) 77 to * - FX 35 61426-674 GAS TANK, gas tank - rear (2) 73 to * - FX 36 61546-74 PLATE, gas tank mounting spring (2) 74 to * - FX 37 61550-73A SPRING, g					
24 $61103-73$ $CAP, gas tank (not vented)$ Late 73 to * - FXS, FXEF, FXS-80, FXEF-8025 $61111-77$ $GASKET, tank cap$ Late 77 to * - FX26 $61114-48$ $GASKET, tight tank cap$ 71 to Early 77 - F K27 $61116-65$ $GASKET, tight tank cap$ 71 to Tarly 77 - FX28 $61122-39$ FILLER STRIP, rubber (standard seat)71 & 72 - FX29 $61132-65P$ RUBBER BUSHING, gas tank - front73 to * - FX30 $61152-65P$ RUBBER BUSHING, gas tank - front (2)73 to * - FX31 $61214-73A$ GAS TANK, right (3-1/2 gal.) (prime)71 & 72 - FX32 $61216-67A$ GAS TANK, right (3-1/2 gal.) (prime)71 to * - FXS, FXEF, FXS-80, FXEF-8034 $61230-69A$ GAS TANK, left (3-1/2 gal.) (prime)77 to * - FXS, FXEF, FXS-80, FXEF-8035 $61426-67A$ GAS TANK, left (3-1/2 gal.) (prime)77 to * - FX36 $61546-74$ PLATE, gas tank mounting spring (2)74 to * - FX37 $61550-73A$ SPRING, gas tank (For 1973 also order [2] $61546-74$)73 to * - FX38 $61558-73$ MOUNTING BRACKET, gas tank - rear (2)73 to * - FX39 $61662-66$ RUBBER MOUNT, gas tank73 to * - FX40 $61605-36$ REAR MOUNTING STUD (2)71 to 74 - FX41 $61647-77$ PANEL, center - gas tank (black)77 to * - FX, FXS, FXEF, FXS-80, FXEF-8042 $62096-69$ FILTER SCREEN, fuel valve (Nylon)71 to 74 - FX43 $62123-66$ RUBBER MOUNTING STUD (2)71 to 74 - FX <td></td> <td></td> <td></td> <td></td> <td></td>					
25 61111-77 GASKET, tank cap Late 77 to * \rightarrow FX 26 61114-48 GASKET, right tank cap 71 to Early 77 - FX 27 61116-65 GASKET, left tank cap 71 to Early 77 - FX 28 61122-39 FILLER STRIP, rubber (standard seat) 71 to 7 - FX 29 61139-73 MOUNTING CUSHION, gas tank - front 73 to * - FX 30 61124-73A GAS TANK, right (3-1/2 gal.) (prime) 73 to * - FX 31 61214-73A GAS TANK, right (3-1/2 gal.) (prime) 71 to * - FXS, FXEF, FXS-80, FXEF-80 31 61218-67A GAS TANK, right (3-1/2 gal.) (prime) 71 to * - FXS, FXEF, FXS-80, FXEF-80 34 61230-69A GAS TANK, right (3-1/2 gal.) (prime) 77 to * - FXS, FXEF, FXS-80, FXEF-80 34 61240-67A GAS TANK, right (3-1/2 gal.) (prime) 77 to * - FX 35 61426-67A GAS TANK, right (3-1/2 gal.) (prime) 77 to * - FX 36 61546-74 PLATE, gas tank mounting spring (2) 74 to * - FX 37 61558-73 MOUNTING BRACKET, gas tank - rear (2) 73 to * - FX 38 61558-74 PLATE, gas tank (Data) 77 to * - FXS, FXEF, FXS-80, FXEF-80				CAP gas tank (not vented)	Late 73 to * - EXS EXEE EXS.80 EXEE.80
26 61114-48 GASKET, right tank cap 71 to Early 77 - FX 27 61116-65 GASKET, left tank cap 71 to Early 77 - FX 28 61122-39 FILLER STRIP, rubber (standard seat) 71 to Ta 72 - FX 29 61139-73 MOUNTING CUSHION, gas tank - front 73 to * - FX 30 61152-65P RUBBER BUSHING, gas tank - front 73 to * - FX 31 61214-73A GAS TANK (prime) 73 to * - FX 32 61218-67A GAS TANK, right (3-1/2 gal.) (prime) 71 to * - FXS, FXEF, FXS-80, FXEF-80 34 61230-69A GAS TANK, left (3-1/2 gal.) (prime) 71 to * - FX 35 61426-67A GAS TANK, left (3-1/2 gal.) (prime) 71 to * - FX 36 61546-74 PLATE, gas tank monthing spring (2) 74 to * - FX 36 61546-74 PLATE, gas tank (- rear (2) 73 to * - FX 37 61550-73A SPRING, gas tank 73 to * - FX 38 61582-66 RUBBER MOUNTING STUD (2) 71 to * - FX 39 61667-77 PANEL, center - gas tank (black) 71 to * - FX 40 61667-36 REAR MOUNTING STUD (2) 71 to * - FX <td></td> <td></td> <td></td> <td></td> <td></td>					
27 61116-65 GASKET, left tank cap 71 & 72 - FX 28 61122-39 FILLER STRIP, rubber (standard seat) 71 & 72 - FX 29 61139-73 MOUNTING CUSHION, gas tank - front 73 to * - FX 30 61152-65P RUBBER BUSHING, gas tank - front (2) 73 to * - FX 31 61214-73A GAS TANK (right (3-1/2 gal.) (prime) 71 & 72 - FX 32 61217-69A GAS TANK, right (3-1/2 gal.) (prime) 71 & 72 - FX 33 61218-67A GAS TANK, left (3-1/2 gal.) (prime) 71 & 72 - FX 34 61230-69A GAS TANK, left (3-1/2 gal.) (prime) 71 to * - FXS, FXEF, FXS-80, FXEF-80 34 61230-69A GAS TANK, left (3-1/2 gal.) (prime) 71 to * - FXS, FXEF, FXS-80, FXEF-80 35 61426-67A GAS TANK, left (3-1/2 gal.) (prime) 71 to * - FX 35 61426-67A GAS TANK, left (3-1/2 gal.) (prime) 71 to * - FX 36 61546-74 PLATE, gas tank monting spring (2) 74 to * - FX 37 61550-73A SPINING, gas tank - rear (2) 73 to * - FX 38 61562-66 RUBBER MOUNT, gas tank 73 to * - FX 40 61647-77 <td></td> <td></td> <td></td> <td></td> <td></td>					
28 61122-39 FILLER STRIP, rubber (standard seat) 71 & 72 - FX 29 61139-73 MOUNTING CUSHION, gas tank - front 73 to * - FX 30 61152-65P RUBBER BUSHING, gas tank - front (2) 73 to * - FX 31 61214-73A GAS TANK (prime) 73 to * - FX 32 61217-69A GAS TANK, right (3-1/2 gal.) (prime) 71 to * - FXS, FXEF, FXS-80, FXEF-80 33 61218-67A GAS TANK, left (3-1/2 gal.) (prime) 71 to * - FX 34 61230-69A GAS TANK, left (3-1/2 gal.) (prime) 71 to * - FX 35 61426-67A GAS TANK, left (3-1/2 gal.) (prime) 71 to * - FX 35 61426-67A GAS TANK, left (3-1/2 gal.) (prime) 71 to * - FX 36 61546-74 PLATE, gas tank mounting spring (2) 74 to * - FX 37 61550-73A SPRING, gas tank (For 1973 also order [2] 61546-74) 73 to * - FX 39 61562-66 RUBBER MOUNTING STUD (2) 71 to * - FX 39 61605-36 REAR MOUNTING STUD (2) 71 to * - FX 41 61647-77 PANEL, center - gas tank (black) 77 to * - FX 43 62123-65 FUEL VALV					
29 61139-73 MOUNTING CUSHION, gas tank - front 73 to * - FX 30 61152-65P RUBBER BUSHING, gas tank - front (2) 73 to * - FX 31 61214-73A GAS TANK (pime) 73 to * - FX 32 61217-69A GAS TANK, right (3-1/2 gal.) (prime) 71 to * - FXS, FXEF, FXS-80, FXEF-80 34 61230-69A GAS TANK, right (3-1/2 gal.) (prime) 71 to * - FXS, FXEF, FXS-80, FXEF-80 35 61426-67A GAS TANK, right (3-1/2 gal.) (prime) 71 to * - FXS, FXEF, FXS-80, FXEF-80 36 61246-67A GAS TANK, right (3-1/2 gal.) (prime) 71 to * - FX 36 61246-67A GAS TANK, right (3-1/2 gal.) (prime) 71 to * - FX 37 61550-73A SPRING, gas tank (For 1973 also order [2] 61546-74) 73 to * - FX 38 61558-73 MOUNTING BRACKET, gas tank - rear (2) 73 to * - FX 39 61562-66 RUBBER MOUNT, gas tank 73 to * - FX 40 61605-38 REAR MOUNTING STUD (2) 71 to 74 - FX 41 61647-77 PANEL, center - gas tank (black) 71 to 74 - FX 43 62129-65B FUEL VALVE AsSEMBLY 71 to 74 - FX 44					
30 61152-65P RUBBER BUSHING, gas tank - front (2)					
31 61214-73A GAS TANK (prime) 73 to * - FX 32 61217-69A GAS TANK, right (3-1/2 gal.) (prime) 71 & 72 - FX 33 61218-67A GAS TANK, right (3-1/2 gal.) (prime) 71 & 72 - FX 34 61230-69A GAS TANK, left (3-1/2 gal.) (prime) 71 & 72 - FX 35 61426-67A GAS TANK, left (3-1/2 gal.) (prime) 71 to * - FXS, FXEF, FXS-80, FXEF-80 35 61426-67A GAS TANK, left (3-1/2 gal.) (prime) 74 to * - FX 36 61546-74 PLATE, gas tank mounting spring (2) 74 to * - FX 37 61550-73A SPRING, gas tank (For 1973 also order [2] 61546-74) 73 to * - FX 38 61588-73 MOUNTING BRACKET, gas tank - rear (2) 73 to * - FX 39 61562-66 RUBBER MOUNT, gas tank 73 to * - FX 40 61605-36 REAR MOUNTING STUD (2) 71 to 74 - FX 41 61647-77 PANEL, center - gas tank (black) 71 to 74 - FX 42 62096-69 FILTER SCREEN, fuel valve (Nylon) 71 to 74 - FX 43 62123-66 RUBBER BUMPER, gas tank (2) 73 to * - FX, FXS, FXEF, FXS-80, FXEF-80 44 62125-558 <td></td> <td></td> <td></td> <td></td> <td></td>					
32 61217-69A GAS TANK, right (3-1/2 gal.) (prime) 71 & 72 - FX 33 61218-67A GAS TANK, right (3-1/2 gal.) (prime) 77 to * - FXS, FXEF, FXS-80, FXEF-80 34 61230-69A GAS TANK, left (3-1/2 gal.) (prime) 71 & 72 - FX 35 61426-67A GAS TANK, left (3-1/2 gal.) (prime) 71 & 72 - FX 35 61426-67A GAS TANK, left (3-1/2 gal.) (prime) 71 & 72 - FX 36 61546-74 PLATE, gas tank mounting spring (2) 74 to * - FX 37 61550-73A SPRING, gas tank (For 1973 also order [2] 61546-74) 73 to * - FX 38 61558-73 MOUNTING BRACKET, gas tank mounting STID (2) 73 to * - FX 39 61562-66 RUBBER MOUNT, gas tank 73 to * - FX 40 61605-36 REAR MOUNTING STUD (2) 71 to * - FXS, FXEF, FXS-80, FXEF-80 41 61647-77 PANEL, center - gas tank (black) 77 to * - FX 43 62123-66 RUBBER BUMPER, gas tank (2) 73 to * - FX 44 62125-55B FUEL VALVE ASSEMBLY 71 to 74 - FX 45 62129-75 FUEL VALVE, without filter or nut 75 to * - FX, FXS, FXEF, FXS-80, FXEF-80 <td< td=""><td></td><td></td><td></td><td></td><td></td></td<>					
33 61218-67A GAS TANK, right (3-1/2 gal.) (prime) 77 to * - FXS, FXEF, FXS-80, FXEF-80 34 61230-69A GAS TANK, left (3-1/2 gal.) (prime) 71 & 72 - FX 35 61426-67A GAS TANK, left (3-1/2 gal.) (prime) 77 to * - FXS, FXEF, FXS-80, FXEF-80 36 61546-74 PLATE, gas tank mounting spring (2) 74 to * - FX 37 61550-73A SPRING, gas tank (For 1973 also order [2] 61546-74) 73 to * - FX 38 61562-66 RUBBER MOUNTING BRACKET, gas tank - rear (2) 73 to * - FX 39 61605-36 REAR MOUNTING STUD (2) 71 & 72 - FX 40 61605-36 REAR MOUNTING STUD (2) 71 & 72 - FX 41 61647-77 PANEL, center - gas tank (black) 77 to * - FXS, FXEF, FXS-80, FXEF-80 42 62096-69 FILTER SCREEN, fuel valve (Mylon) 71 to 74 - FX 43 62123-66 RUBBER BUMPER, gas tank (2) 73 to * - FX 44 62125-55B FUEL VALVE stank (2) 73 to * - FX 45 62129-75 FUEL VALVE without filter or nut 75 to * - FX, FXS, FXEF, FXS-80, FXEF-80 46 62141-69P KNOB, fuel valve 71 to 74 - FX <					
34 61230-69A GAS TANK, left (3-1/2 gal.) (prime) 71 & 72 - FX 35 61426-67A GAS TANK, left (3-1/2 gal.) (prime) 77 to * - FXS, FXEF, FXS-80, FXEF-80 36 61546-74 PLATE, gas tank mounting spring (2) 74 to * - FX 37 61550-73A SPRING, gas tank (For 1973 also order [2] 61546-74) 73 to * - FX 38 61558-73 MOUNTING BRACKET, gas tank - rear (2) 73 to * - FX 39 61562-66 RUBBER MOUNT, gas tank 73 to * - FX 40 61605-36 REAR MOUNTING STUD (2) 71 & 72 - FX 41 61647-77 PANEL, center - gas tank (black) 77 to * - FXS, FXEF, FXS-80, FXEF-80 42 62096-69 FILTER SCREEN, fuel valve (Mylon) 71 to 74 - FX 43 62123-66 RUBBER BUMPER, gas tank (2) 73 to * - FX 44 62125-55B FUEL VALVE ASSEMBLY 71 to 74 - FX 45 62129-75 FUEL VALVE ASSEMBLY 71 to 74 - FX 46 62141-69P KNOB, fuel valve 71 to 74 - FX 47 62142-69P KNOB, fuel valve 75 to * - FX, FXS, FXEF, FXS-80, FXEF-80 48 62161-75 NUT, fuel valve <td></td> <td></td> <td></td> <td>GAS TANK, right (3-1/2 gal.) (prime)</td> <td>77 to * EVE EVE EVE OD EVE DO</td>				GAS TANK, right (3-1/2 gal.) (prime)	77 to * EVE EVE EVE OD EVE DO
35 61426-67A GAS TANK, left (3-1/2 gal.) (prime) 77 to * - FXS, FXEF, FXS-80, FXEF-80 36 61546-74 PLATE, gas tank mounting spring (2) 74 to * - FX 37 61550-73A SPRING, gas tank (For 1973 also order [2] 61546-74) 73 to * - FX 38 61558-73 MOUNTING BRACKET, gas tank - rear (2) 73 to * - FX 39 61562-66 RUBBER MOUNT, gas tank 73 to * - FX 40 61605-36 REAR MOUNTING STUD (2) 71 & 72 - FX 41 61647-77 PANEL, center - gas tank (black) 77 to * - FXS, FXEF, FXS-80, FXEF-80 42 62096-69 FILTER SCREEN, fuel valve (Nylon) 71 to 74 - FX 43 62123-66 RUBBER BUMPER, gas tank (2) 73 to * - FX 44 62125-558 FUEL VALVE ASSEMBLY 71 to 74 - FX 45 62129-75 FUE VALVE, without filter or nut 75 to * - FX, FXS, FXEF, FXS-80, FXEF-80 46 62141-69P KNOB, fuel valve 71 to 74 - FX 47 62142-69P KNOB, fuel valve 75 to * - FX, FXS, FXEF, FXS-80, FXEF-80 49 62162-75 FILTER, fuel valve 75 to * - FX, FXS, FXEF, FXS-80, FXEF-80 50					
36 61546-74 PLATE, gas tank mounting spring (2) 74 to * - FX 37 61550-73A SPRING, gas tank (For 1973 also order [2] 61546-74) 73 to * - FX 38 61558-73 MOUNTING BRACKET, gas tank - rear (2) 73 to * - FX 39 61562-66 RUBBER MOUNT, gas tank 73 to * - FX 40 61605-36 REAR MOUNTING STUD (2) 71 to * - FX 41 61647-77 PANEL, center - gas tank (black) 77 to * - FX 42 62096-69 FILTER SCREEN, fuel valve (Mylon) 71 to 74 - FX 43 62123-66 RUBBER BUMPER, gas tank (2) 73 to * - FX 44 62125-558 FUEL VALVE ASSEMBLY 71 to 74 - FX 45 62129-75 FUEL VALVE, without filter or nut 75 to * - FX, FXS, FXEF, FXS-80, FXEF-80 46 62141-69P KNOB, fuel valve 71 to 74 - FX 47 62142-69P KNDB, fuel valve (reserve) 71 to 74 - FX 48 62161-75 NUT, fuel valve 75 to * - FX, FXS, FXEF, FXS-80, FXEF-80 49 62162-75 FILTER, fuel valve 75 to * - FX, FXS, FXEF, FXS-80, FXEF-80 50 63501-68 HOSE, 1/4 I.D. x 1/2 O.D.					
37 61550-73A SPRING, gas tank (For 1973 also order [2] 61546-74) .73 to * - FX 38 61558-73 MOUNTING BRACKET, gas tank - rear (2) .73 to * - FX 39 61562-66 RUBBER MOUNT, gas tank .73 to * - FX 40 61605-36 REAR MOUNTING STUD (2) .71 & 72 - FX 41 61647-77 PANEL, center - gas tank (black) .77 to * - FXS, FXEF, FXS-80, FXEF-80 42 62096-69 FILTER SCREEN, fuel valve (Nylon) .71 to 74 - FX 43 62123-65 RUBER BUMPER, gas tank (2) .73 to * - FX 44 62125-55B FUEL VALVE ASSEMBLY .71 to 74 - FX 45 62129-75 FUEL VALVE, without filter or nut .75 to * - FX, FXS, FXEF, FXS-80, FXEF-80 46 62141-69P KNOB, fuel valve .71 to 74 - FX 47 62142-69P KNOB, fuel valve .75 to * - FX, FXS, FXEF, FXS-80, FXEF-80 49 62162-75 FILTER, fuel valve .75 to * - FX, FXS, FXEF, FXS-80, FXEF-80 50 63501-68 HOSE, 1/4 I.D. x 1/2 0.D. fabric reinforced rubber, 25 ft, Ig. .71 to * - FX, FXS, FXEF, FXS-80, FXEF-80 50 63501-68 HOSE, 1/4 I.D. x 1/2 0.D. fabric reinforced rubber, 25 ft, Ig. <td></td> <td></td> <td></td> <td></td> <td></td>					
38 61558-73 MOUNTING BRACKET, gas tank - rear (2) 73 to * - FX 39 61562-66 RUBBER MOUNT, gas tank 73 to * - FX 40 61605-36 REAR MOUNTING STUD (2) 71 & 72 - FX 41 61647-77 PANEL, center - gas tank (black) 77 to * - FXS, FXEF, FXS-80, FXEF-80 42 62096-69 FILTER SCREEN, fuel valve (Nylon) 71 to 74 - FX 43 62123-66 RUBBER BUMPER, gas tank (2) 73 to * - FX 44 62125-558 FUEL VALVE ASSEMBLY 71 to 74 - FX 45 62129-75 FUEL VALVE, without filter or nut 75 to * - FX, FXS, FXEF, FXS-80, FXEF-80 46 62141-69P KNOB, fuel valve 71 to 74 - FX 47 62142-69P KNOB, fuel valve 71 to 74 - FX 48 62161-75 NUT, fuel valve (reserve) 71 to 74 - FX 49 62162-75 FILTER, fuel valve 75 to * - FX, FXS, FXEF, FXS-80, FXEF-80 50 63501-68 HOSE, 1/4 I.D. x 1/2 0.D. fabric reinforced rubber, 25 ft. Ig. 71 to * - FX, FXS, FXEF, FXS-80, FXEF-80 50 63501-68 HOSE, 1/4 I.D. x 1/2 0.D. fabric reinforced rubber, 25 ft. Ig. 71 to * - FX, FXS, FXEF, FXS-80, FXEF-80 </td <td></td> <td></td> <td></td> <td></td> <td></td>					
39 61562-66 RUBBER MOUNT, gas tank 73 to * - FX 40 61605-36 REAR MOUNTING STUD (2) 71 & 72 - FX 41 61647-77 PANEL, center - gas tank (black) 77 to * - FXS, FXEF, FXS-80, FXEF-80 42 62096-69 FILTER SCREEN, fuel valve (Nylon) 71 to 74 - FX 43 62123-66 RUBBER BUMPER, gas tank (2) 73 to * - FX 44 62125-55B FUEL VALVE ASSEMBLY 71 to 74 - FX 45 62129-75 FUEL VALVE ASSEMBLY 71 to 74 - FX 46 62141-69P KNOB, fuel valve 71 to 74 - FX 47 62142-69P KNOB, fuel valve 71 to 74 - FX 48 62161-75 NUT, fuel valve 71 to 74 - FX 49 62162-75 FILTER, fuel valve 75 to * - FX, FXS, FXEF, FXS-80, FXEF-80 50 63501-68 HOSE, 1/4 I.D. x 1/2 0.D. fabric reinforced rubber, 25 ft. Jg. 71 to * - FX, FXS, FXEF, FXS-80, FXEF-80 50 63501-68 HOSE, 1/4 I.D. x 1/2 0.D. fabric reinforced rubber, 25 ft. Jg. 71 to * - FX, FXS, FXEF, FXS-80, FXEF-80 50 63501-68 HOSE, 1/4 I.D. x 1/2 0.D. fabric reinforced rubber, 25 ft. Jg. 71 to * - FX, FXS, FXEF, FXS-80, FXEF-80					
40 61605-36 REAR MOUNTING STUD (2) 71 & 72 - FX 41 61647-77 PANEL, center - gas tank (black) 77 to * - FXS, FXEF, FXS-80, FXEF-80 42 62096-69 FILTER SCREEN, fuel valve (Nylon) 71 to 74 - FX 43 62123-66 RUBBER BUMPER, gas tank (2) 73 to * - FX 44 62125-558 FUEL VALVE ASSEMBLY 71 to 74 - FX 45 62129-75 FUEL VALVE, without filter or nut. 75 to * - FX, FXS, FXEF, FXS-80, FXEF-80 46 62141-69P KNOB, fuel valve 71 to 74 - FX 47 62142-69P KNOB, fuel valve 71 to 74 - FX 48 62161-75 NUT, fuel valve 71 to 74 - FX 49 62162-75 FILTER, fuel valve 75 to * - FX, FXS, FXEF, FXS-80, FXEF-80 50 63501-68 HOSE, 1/4 I.D. x 1/2 O.D. fabric reinforced rubber, 25 ft. Ig. 71 to * - FX, FXS, FXEF, FXS-80, FXEF-80 50 63501-68 HOSE, 1/4 I.D. x 1/2 O.D. fabric reinforced rubber, 25 ft. Ig. 71 to * - FX, FXS, FXEF, FXS-80, FXEF-80 50 63501-68 HOSE, 1/4 I.D. x 1/2 O.D. fabric reinforced rubber, 25 ft. Ig. 71 to * - FX, FXS, FXEF, FXS-80, FXEF-80 50 63501-68 HOSE, 1/4 I.D. x 1					
41 61647-77 PANEL, center gas tank (black). 77 to * - FXS, FXEF, FXS-80, FXEF-80 42 62096-69 FILTER SCREEN, fuel valve (Nylon). 71 to 74 - FX 43 62123-66 RUBBER BUMPER, gas tank (2). 73 to * - FX 44 62125-558 FUEL VALVE ASSEMBLY 71 to 74 - FX 45 62129-75 FUEL VALVE, without filter or nut. 75 to * - FX, FXS, FXEF, FXS-80, FXEF-80 46 62141-69P KNOB, fuel valve 71 to 74 - FX 47 62142-69P KNOB, fuel valve (reserve). 71 to 74 - FX 48 62161-75 NUT, fuel valve 75 to * - FX, FXS, FXEF, FXS-80, FXEF-80 49 62162-75 FILTER, fuel valve 75 to * - FX, FXS, FXEF, FXS-80, FXEF-80 50 63501-68 HOSE, 1/4 I.D. x 1/2 O.D. fabric reinforced rubber, 25 ft. Ig. 71 to * - FX, FXS, FXEF, FXS-80, FXEF-80 NOTE: Hoses will be sold only in bulk length under Part No. 63501-68. Cut correct lengths					
42 62096-69 FILTER SCREEN, fuel valve (Nylon) 71 to 74 - FX 43 62123-66 RUBBER BUMPER, gas tank (2) 73 to * - FX 44 62125-558 FUEL VALVE ASSEMBLY 71 to 74 - FX 45 62129-75 FUEL VALVE, without filter or nut. 75 to * - FX, FXS, FXEF, FXS-80, FXEF-80 46 62141-69P KNOB, fuel valve 71 to 74 - FX 47 62142-69P KNOB, fuel valve (reserve) 71 to 74 - FX 48 62161-75 NUT, fuel valve (reserve) 71 to 74 - FX 49 62162-75 FILTER, fuel valve 75 to * - FX, FXS, FXEF, FXS-80, FXEF-80 50 63501-68 HOSE, 1/4 I.D. x 1/2 O.D. fabric reinforced rubber, 25 ft. Ig. 71 to * - FX, FXS, FXEF, FXS-80, FXEF-80 NOTE: Hoses will be sold only in bulk length under Part NO. 63501-68. Cut correct lengths					
43 62123-66 RUBBER BUMPER, gas tank (2)					
44 62125-558 FUEL VALVE ASSEMBLY 71 to 74 - FX 45 62129-75 FUEL VALVE, without filter or nut 75 to * - FX, FXS, FXEF, FXS-80, FXEF-80 46 62141-69P KNOB, fuel valve 71 to 74 - FX 47 62142-69P KNOB, fuel valve (reserve) 71 to 74 - FX 48 62161-75 NUT, fuel valve 75 to * - FX, FXS, FXEF, FXS-80, FXEF-80 49 62162-75 FILTER, fuel valve 75 to * - FX, FXS, FXEF, FXS-80, FXEF-80 50 63501-68 HOSE, 1/4 I.D. x 1/2 0.D. fabric reinforced rubber, 25 ft. Ig. 71 to * - FX, FXS, FXEF, FXS-80, FXEF-80 NOTE: Hoses will be sold only in bulk length under Part No. 63501-68. Cut correct lengths					
45 62129-75 FUEL VALVE, without filter or nut. 75 to * - FX, FXS, FXEF, FXS-80, FXEF-80 46 62141-69P KNOB, fuel valve 71 to 74 - FX 47 62142-69P KNOB, fuel valve (reserve). 71 to 74 - FX 48 62161-75 NUT, fuel valve 75 to * - FX, FXS, FXEF, FXS-80, FXEF-80 49 62162-75 FILTER, fuel valve 75 to * - FX, FXS, FXEF, FXS-80, FXEF-80 50 63501-68 HOSE, 1/4 I.D. x 1/2 0.D. fabric reinforced rubber, 25 tr. Ig. 71 to * - FX, FXS, FXEF, FXS-80, FXEF-80 NOTE: Hoses will be sold only in bulk length under Part No. 63501-68. Cut correct lengths					
46 62141-69P KNOB, fuel valve 71 to 74 - FX 47 62142-69P KNOB, fuel valve (reserve) 71 to 74 - FX 48 62161-75 NUT, fuel valve 75 to * - FX, FXS, FXEF, FXS-80, FXEF-80 49 62162-75 FILTER, fuel valve 75 to * - FX, FXS, FXEF, FXS-80, FXEF-80 50 63501-68 HOSE, 1/4 I.D. x 1/2 0.D. fabric reinforced rubber, 25 ft, Ig. 71 to * - FX, FXS, FXEF, FXS-80, FXEF-80 NOTE: Hoses will be sold only in bulk length under Part No. 63501-68. Cut correct lengths				and the state of t	
47 62142-69P KNOB, fuel valve (reserve) 71 to 74 - FX 48 62161-75 NUT, fuel valve 75 to * - FX, FXS, FXEF, FXS-80, FXEF-80 49 62162-75 FILTER, fuel valve 75 to * - FX, FXS, FXEF, FXS-80, FXEF-80 50 63501-68 HOSE, 1/4 I.D. x 1/2 0.D. fabric reinforced rubber, 25 ft. Ig. 71 to * - FX, FXS, FXEF, FXS-80, FXEF-80 NOTE: Hoses will be sold only in bulk length under Part No. 63501-68. Cut correct lengths 71 to * - FX, FXS, FXEF, FXS-80, FXEF-80					
48 62161-75 NUT, fuel valve 75 to * - FX, FXS, FXEF, FXS-80, FXEF-80 49 62162-75 FILTER, fuel valve 75 to * - FX, FXS, FXEF, FXS-80, FXEF-80 50 63501-68 HOSE, 1/4 I.D. x 1/2 O.D. fabric reinforced rubber, 25 ft. Ig. 71 to * - FX, FXS, FXEF, FXS-80, FXEF-80 NOTE: Hoses will be sold only in bulk length under Part No. 63501-68. Cut correct lengths					/1 to /4 - FX
49 62162-75 FILTER, fuel valve 75 to * - FX, FXS, FXEF, FXS-80, FXEF-80 50 63501-68 HOSE, 1/4 I.D. x 1/2 0.D. fabric reinforced rubber, 25 ft. Ig. 71 to * - FX, FXS, FXEF, FXS-80, FXEF-80 NOTE: Hoses will be sold only in bulk length under Part No. 63501-68. Cut correct lengths				NUUD, IUEI VAIVE (reserve)	
50 63501-68 HOSE, 1/4 I.D. x 1/2 0.D. fabric reinforced rubber, 25 ft. Ig. 71 to * - FX, FXS, FXEF, FXS-80, FXEF-80 NOTE: Hoses will be sold only in bulk length under Part No. 63501-68. Cut correct lengths					/5 TO FX, FXS, FXEF, FXS-80, FXEF-80
25 ft. Ig				FILTER, tuel valve	75 to * - FX, FXS, FXEF, FXS-80, FXEF-80
NOTE: Hoses will be sold only in bulk length under Part No. 63501-68. Cut correct lengths		50	63501-68		
No. 63501-68. Cut correct lengths					/1 to * - FX, FXS, FXEF, FXS-80, FXEF-80
trom this hose					
	3			from this hose.	

NOTE: Asterisk (*) indicates part is used for latest model year shown on cover. 157



RETAIL	INDEX NO.	PART NO.	NAME	USED ON	
-	1	2061W	SCREW, nameplate, No. 4-40 x 3/16 Phillips hd. (4)		
	2	61125-72	PLASTIC PANEL, with tape and No. 1 Name Transfer		
1	3	61127-71	TAPE, tank panel (2)		
	4	61131-77	NAME TRANSFER, "Harley-Davidson"	/110 - FX	
	4	01131-11	(for tanks other than blue or brown) (2)	77 EV	
	5	61134-77	NAME TRANSFER, ''Harley-Davidson'' (blue tank) (2)		
	6	61136-77	NAME TRANSFER, "Harley-Davidson" (bloc tank) (2)		
	7	61142-72	NAME TRANSFER (2).		
	8	61142-76	NAME TRANSFER (2)		
	9	61145-71	DECAL, bottom left — black	70 - FX	
	10	61146-72	DECAL, bottom left — black		
	11	61157-72	NAME TRANSFER — "No. 1"		
	12	61161-74			
	12	61163-74	TRIM, gas tank — top (FX 1200)		
	15	61170-73	TRIM, gas tank — top (FXE 1200)		
	15	61171-73	TRIM, gas tank — left & right (white & blue) (2)		
		61178-73	TRIM, gas tank — top (red)		
		61179-73	TRIM, gas tank — top (silver) TRIM, gas tank — left & right (silver) (2)		
	16	61205-77			
	17	61236-78	TRIM, gas tank — "AMF HARLEY-DAVIDSON" (2)		
	18	61241-77	TRIM, gas tank — "AMF HARLEY-DAVIDSON" (2)		
	19	61249-79	NAME TRANSFER, "Harley-Davidson" (green tank) (2)		
	20	61260-74	TRIM, gas tank — "AMF HARLEY-DAVIDSON" (2)		
	20	61261-74	TRIM, tank side – upper right		
		61262-74	TRIM, tank side – lower right		
		61263-74	TRIM, tank side – upper left		
		61264-74	TRIM, tank side – lower left		
		61265-74	TRIM, tank side — upper right (red, white & blue)		
		61266-74	TRIM, tank side — lower right (red, white & blue)		
		61267-74	TRIM, tank side — upper left (red, white & blue)		
	21	61260-75	TRIM, tank side — lower left (red, white & blue)		
	22	61261-75	TRIM, tank side — upper right (green, blue & black)		
	23	61262-75	TRIM, tank side — lower right (green, blue & black)		
	23	61263-75	TRIM, tank side — upper left (green, blue & black)	75 - FX	1
	25	61264-75	TRIM, tank side — lower left (green, blue & black)		
	26	61265-75	TRIM, tank side — upper right (red, white & blue)	75 — FX	
	27	61266-75	TRIM, tank side — lower right (red, white & blue)		
	28	61267-75	TRIM, tank side — upper left (red, white & blue) TRIM, tank side — lower left (red, white & blue)		
	29	61348-78			
	30	61349-78	NAMEPLATE, red – left		
	31	61350-78	NAMEPLATE, blue – left		
	32	61352-78	NAMEPLATE, brown — left		
	32	61352-78	NAMEPLATE, red — right		
	33	61354-78	NAMEPLATE, blue – right		
			NAMEPLATE, brown — right		
	35	61368-79	TRIM, gas tank — "AMF HARLEY-DAVIDSON" (2)	79 — FXS, FXS-80	

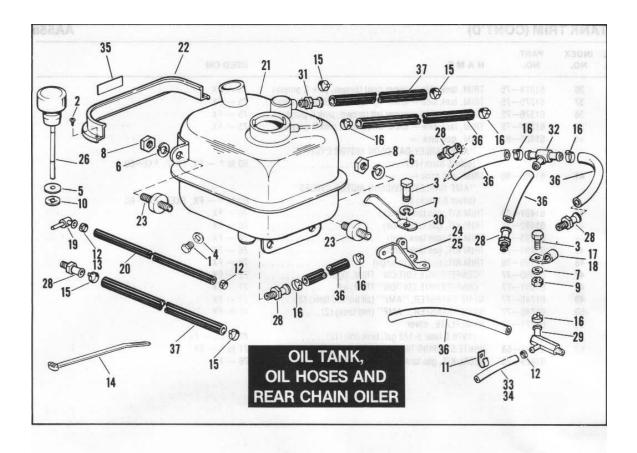
NOTE: Asterisk (*) indicates part is used for latest model year shown on cover.



GAS TANK TRIM (CONT'D)

RETAIL PRICE	INDEX NO.	PART NO.	NAME	USED ON
	36	61374-75	TRIM, tank side — upper right (brown, pink & purple)	75 — FX
	37	61375-75	TRIM, tank side - lower right (brown, pink & purple)	75 — FX
1	38	61376-75	TRIM, tank side - upper left (brown, pink & purple)	75 — FX
	39	61377-75	TRIM, tank side - lower left (brown, pink & purple)	75 — FX
	40	61405—80	TRIM, gas tank — "AMF HARLEY-DAVIDSON MOTOR CYCLES"	300-1
	41	61406—80	(gold & black) (2) TRIM, gas tank — ''AMF HARLEY-DAVIDSON MOTOR CYCLES''	
			(silver & black) (2)	
	42	61491-76	TRIM KIT, gas tank (black)	
	43	61492-76	TRIM KIT, gas tank (blue)	76 — FX
	44	61493-76	TRIM KIT, gas tank (red)	76 — FX
	45	61494-76	TRIM KIT, gas tank (brown)	76 — FX
	46	61495-76	TRIM KIT, gas tank (orange)	76 — FX
	47	61650-77	"CONFEDERATE EDITION" TRIM, right	77 — FX
	48	61651-77	"CONFEDERATE EDITION" TRIM, left	77 — FX
	49	61745-77	NAME TRANSFER, "AMF" (all but red tank) (2)	77 — FX
	50	61746-77	NAME TRANSFER, "AMF" (red tank) (2)	77 — FX
	51	61771-72	NAMEPLATE, silver	
			(1976 & later 3-1/2 gal. tank only) (2)	72 to 75 - FX
	52	61795-68	WHITE STRIPING TAPE (50 yd. roll)	
		61829-76	DECAL KIT, gas tank — "Liberty Edition"	

NOTE: Asterisk (*) indicates part is used for latest model year shown on cover.






OIL TANK, OIL HOSES, AND REAR CHAIN OILER

RETAIL	INDEX NO.	PART NO.	NAME	USED ON
	1	704	DRAIN PLUG	71 to * - FX, FXS, FXEF, FXS-80, FXEF-80
	2	2073W	SCREW, No. 4-24 x 1/4 self-tapping flat hd. (2)	
1	3	3974HW	BOLT, 5/16-24 x 3/4 hex. hd. (2)	
	4	6700B	WASHER, 5/8 x 13/16 x 1/32	
	5	6242W	WASHER, 1/4 x 9/16 x 1/32	
	6	7036	LOCKWASHER, 1/4	
	7	7041	LOCKWASHER, 5/16	
	8	7688	NUT, 1/4-20 x 1/4 x 1/2 hex. (2)	
	9	7753	NUT. 5/16-24 x 1/4 x 1/2 hex	
	10	8126	SPEED NUT, oil cap	
	11	9951	CLAMP, chain oiler hose	
	12	9992	HOSE CLAMP, rear chain oiler hose (1); front chain oiler hose — lower end (1) — 11/32 dia	
	13	9996	HOSE CLAMP, front chain oiler hose — upper end, 3/8 dia.	
	14	10006	HOSE STRAP, oil hose	
	14			
	15	10014	CLAMP, oil hoses — 1/2 dia. (2)	
	16 17	10020 24920—67	CLAMP, oil hoses — 11/16 dia. (13)	
	18	24921-77	CLAMP, rear chain oiler hose	
	19	60549-70	CHAIN OILER FITTING, chain housing	
	20	60554-65	HOSE, front chain oiler	
	21	62504-65B	OIL TANK	
	22	62534-65	EDGING, oil tank (without "H" decal)	
	23	62563-65	RUBBER MOUNT (2)	
	24	62576-65A	BRACKET, oil tank mounting	
	25	62576-79	BRACKET, oil tank mounting	
	26	62625-70	FILLER CAP, with dipstick	
	28	63533-41	FITTING, feed and oiler return hoses (2)	
	29	63541-70	TEE, rear chain oiler	
	30	63549-65	BRACKET, oil hose	
	31	63578-52	FITTING, vent hose	
	32	63580-66A	TEE, vent hose	
	33	63589-78	HOSE, rear chain oiler — 3/16 I.D. x 5/16 0.D. x 21 long.	
	34	63592-68	HOSE, rear chain oiler	
	35	66042—79	DECAL, oil tank — "WARNING" NOTE: Hoses will be sold only in bulk lengths under Part Nos. 63500-68 and 63501-68. Cut correct lengths from these hoses.	79 to * - FX, FXS, FXEF, FXS-80, FXEF-80
	36	63500-68	HOSE, 3/8 I.D. x 5/8 O.D., fabric reinforced rubber, 25 ft. lg.	71 to * - FX, FXS, FXEF, FXS-80, FXFF-80
	37	63501-68	HOSE, 1/4 I.D. x 1/2 O.D., fabric reinforced rubber, 25 ft. lg.	
			-	

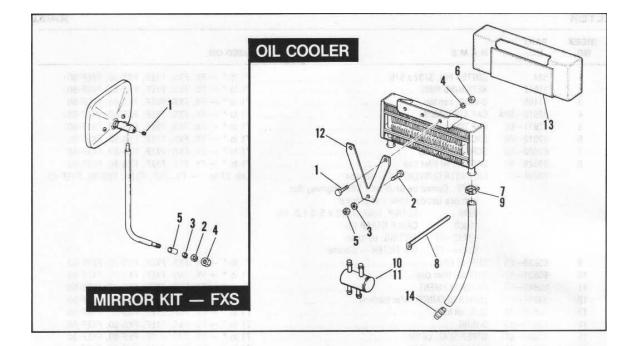
NOTE: Asterisk (*) indicates part is used for latest model year shown on cover. 163



OIL FILTER

RETAIL PRICE	INDEX NO.	PART NO.	NAME	USED ON
	1	534	COTTER PIN, 3/32 x 5/8	71 to * - FX, FXS, FXEF, FXS-80, FXEF-80
	2	11012	RETAINING RING	71 to * - FX, FXS, FXEF, FXS-80, FXEF-80
1	3	11105	O-RING, cap top	71 to * - FX, FXS, FXEF, FXS-80, FXEF-80
	4	62610-52A	CAP ASSEMBLY	71 to * - FX, FXS, FXEF, FXS-80, FXEF-80
	5	62611-66	САР ТОР	71 to * - FX, FXS, FXEF, FXS-80, FXEF-80
	6	62612-66	LOCKING NUT, filter cap	71 to * - FX, FXS, FXEF, FXS-80, FXEF-80
	7	62620-66	SCREW, filter cap.	71 to * - FX, FXS, FXEF, FXS-80, FXEF-80
	8	62628-66	GASKET, oil filter cap	71 to * - FX, FXS, FXEF, FXS-80, FXEF-80
		63794—77	OIL FILTER CONVERSION — chrome NOTE: Cannot be used with front Highway Bar. Includes besides hose and bracket: 9946 CLAMP, hose, 7/32 x 5/8 I.D. (4) 10006 CABLE STRAP (3) 63792—77 FITTING, oil hose 63796—77 OIL FILTER — chrome	Late 77 to * — FX, FXS, FXEF, FXS-80, FXEF-80
	9	63826-53	CUP, oil filter	
/	10	63831-67	SPRING, filter cup	
	11	63840-53	FILTER ELEMENT	
	12	63846-67	LOWER RETAINER, filter element	71 to * - FX, FXS, FXEF, FXS-80, FXEF-80
	13	63878-53	CLIP, oil filter	71 to * - FX, FXS, FXEF, FXS-80, FXEF-80
	14	63879-53	0-RING	
	15	63881-67	UPPER SEAL, oil filter	
	16	63882-67	LOWER SEAL, oil filter	71 to * - FX, FXS, FXEF, FXS-80, FXEF-80
	17	63885-70	VALVE, less gage rod	71 to * - FX, FXS, FXEF, FXS-80, FXEF-80

NOTE: Asterisk (*) indicates part is used for latest model year shown on cover. 165



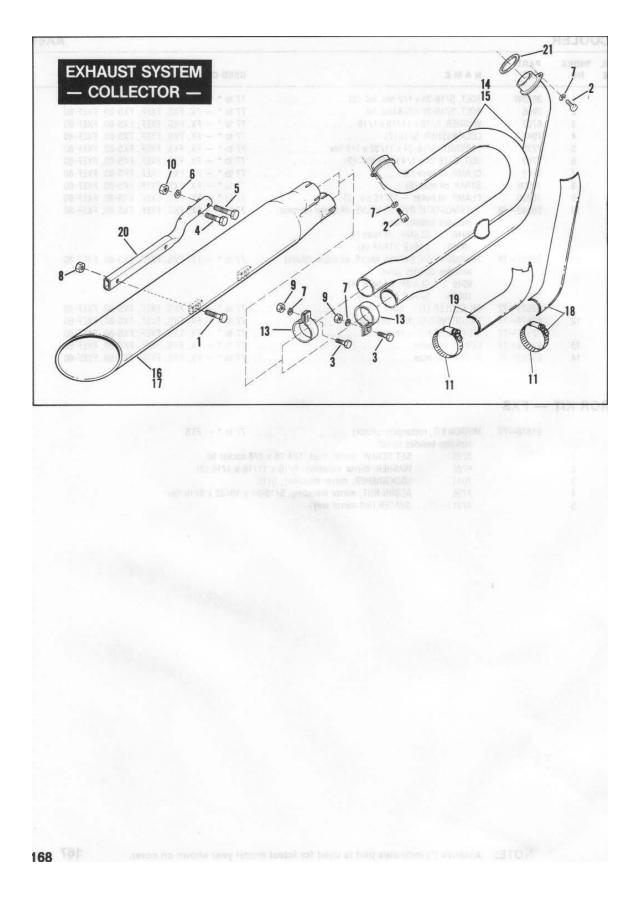
OIL COOLER

PRICE	INDEX NO.	PART NO.	NAME	USED ON
	1	3953W	BOLT, 5/16-24 x 1/2 hex. hd. (2)	77 to * - FX, FXS, FXEF, FXS-80, FXEF-80
	2	3996	BOLT, 5/16-24 x 7/8 hex. hd.	77 to * - FX, FXS, FXEF, FXS-80, FXEF-80
E I	3	6702	WASHER, 5/16 x 11/16 x 1/16	77 to * - FX, FXS, FXEF, FXS-80, FXEF-80
	4	7041	LOCKWASHER, 5/16 (2)	77 to * - FX, FXS, FXEF, FXS-80, FXEF-80
	5	7725	LOCKNUT, 5/16-24 x 11/32 x 1/2 hex.	77 to * - FX, FXS, FXEF, FXS-80, FXEF-80
	6	7753	NUT, 5/16-24 x 1/4 x 1/2 hex. (2)	77 to * - FX, FXS, FXEF, FXS-80, FXEF-80
	7	9946	CLAMP, oil hose (5)	
	8	10006	STRAP, oil hose (6)	
	9	10020	CLAMP, oil hoses - 11/16 dia. (2)	
	10	26248—78	THERMOSTATIC BYPASS VALVE, oil cooler (chrome) Includes besides valve: 9946 CLAMP, oil hose (4) 10006 CABLE STRAP (4)	
	11	26251—78	THERMOSTATIC BYPASS VALVE, oil cooler (black) Includes besides valve: 9946 CLAMP, oil hose (4) 10006 CABLE STRAP (4)	77 to * - FX, FXS, FXEF, FXS-80, FXEF-80
		62571-77	OIL COOLER KIT — black	77 to * - FX, FXS, FXEF, FXS-80, FXEF-80
	12	62574-77	MOUNTING BRACKET, oil cooler	77 to * - FX, FXS, FXEF, FXS-80, FXEF-80
		62577-77	OIL COOLER KIT — chrome	77 to * - FX, FXS, FXEF, FXS-80, FXEF-80
	13	62578-77	COVER, oil cooler	77 to * - FX, FXS, FXEF, FXS-80, FXEF-80
	14	63792-77	FITTING, oil hose	77 to * - FX, FXS, FXEF, FXS-80, FXEF-80

MIRROR KIT - FXS

	91878-77	MIRROR KIT, re Includes bes	ectangular (black)
		3233	SET SCREW, mirror head, 1/4-28 x 1/8 socket hd.
		6702	WASHER, mirror mounting, 5/16 x 11/16 x 1/16 (2)
1		7041	LOCKWASHER, mirror mounting, 5/16
ł.		7736	ACORN NUT, mirror mounting, 5/16-24 x 19/32 x 9/16 hex.
;		47311-77	SPACER (left mirror only)

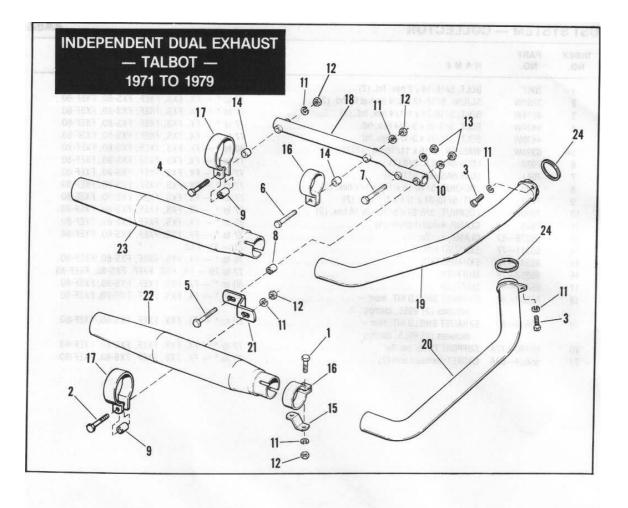
NOTE: Asterisk (*) indicates part is used for latest model year shown on cover. 167



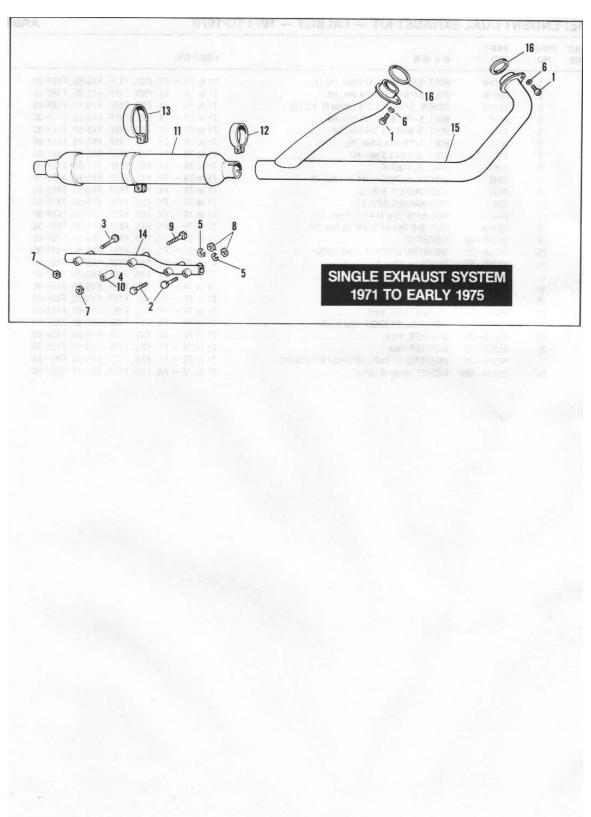
EXHAUST SYSTEM - COLLECTOR

RETAIL	INDEX NO.	PART NO.	NAME	USED ON
	1	2667	BOLT, 5/16-18 x 2 hex. hd. (2)	77 to * - FX, FXS, FXEF, FXS-80, FXEF-80
A	2	3201W	SCREW, 5/16-18 x 3/4 socket fil. hd. (2)	77 to * - FX, FXS, FXEF, FXS-80, FXEF-80
	3	4014W	BOLT, 5/16-24 x 1-1/4 hex. hd. (2)	
	. 4	4434W	BOLT, 3/8-16 x 3-1/4 hex. hd	77 to * - FX, FXS, FXEF, FXS-80, FXEF-80
	5	4435W	BOLT, 3/8-24 x 3-1/2 hex. hd.	77 to * - FX, FXS, FXEF, FXS-80, FXEF-80
	5A	6324W	WASHER, 5/16 x 11/16 x 3/32 (2)	80 to * - FX, FXS, FXEF, FXS-80, FXEF-80
	6	7038	LOCKWASHER, 3/8 (2)	77 to * - FX, FXS, FXEF, FXS-80, FXEF-80
	7	7041	LOCKWASHER, 5/16 (4)	77 to * - FX, FXS, FXEF, FXS-80, FXEF-80
	8	7740	LOCKNUT, 5/16-18 x 1/4 x 1/2 hex. (2)	
	9	7753	NUT, 5/16-24 x 1/4 x 1/2 hex. (2)	77 to * - FX, FXS, FXEF, FXS-80, FXEF-80
	10	7800W	LOCKNUT, 3/8-24 x 5/16 x 9/16 hex. (2)	77 to * - FX, FXS, FXEF, FXS-80, FXEF-80
	11	9955	CLAMP, exhaust shield (4)	80 to * - FX, FXS, FXEF, FXS-80, FXEF-80
	13	65276-62	CLAMP, muffler (2)	77 to * - FX, FXS, FXEF, FXS-80, FXEF-80
	14	65311-77	EXHAUST PIPE	77 — FX, FXS
	15	65311-78	EXHAUST PIPE	78 to * - FX, FXS, FXEF, FXS-80, FXEF-80
	16	65353-78	MUFFLER	77 to 79 - FX, FXS, FXEF, FXS-80, FXEF-80
	17	65430-80	MUFFLER	80 to * - FX, FXS, FXEF, FXS-80, FXEF-80
	18	65608-80	EXHAUST SHIELD KIT, front — Includes (2) 9955, clamps	
	19	65609-80	EXHAUST SHIELD KIT, rear — Includes (2) 9955, clamps	
	20	65760-77A	SUPPORT TUBE, muffler	77 to * - FX, FXS, FXEF, FXS-80, FXEF-80
	21	65834-68A		77 to * - FX, FXS, FXEF, FXS-80, FXEF-80

NOTE: Asterisk (*) indicates part is used for latest model year shown on cover. 169



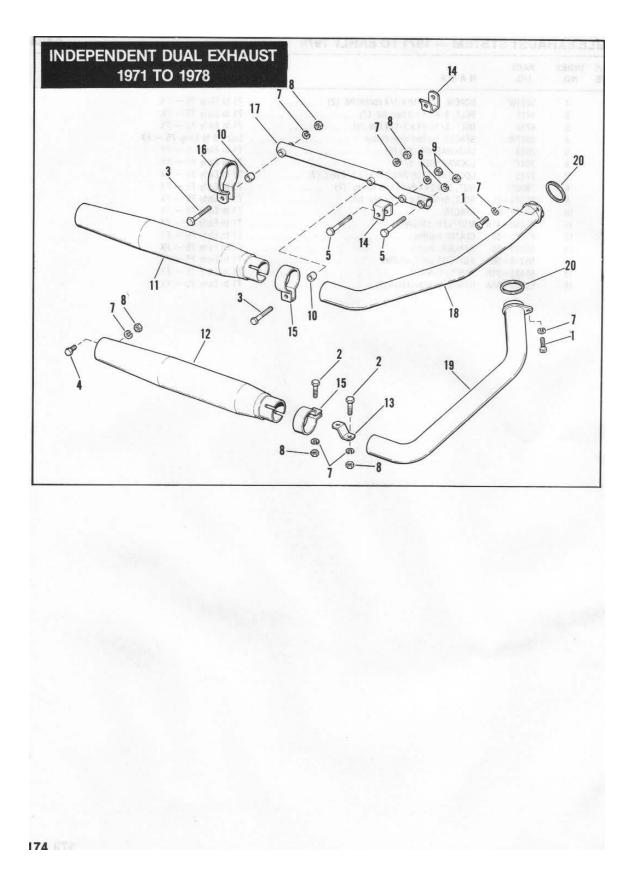
RETAIL	INDEX NO.	PART NO.	NAME	USED ON
	1.1.05	2871W	BOLT, 5/16-18 x 1-1/4 hex. hd. (2)	71 to 79 - FX, FXS, FXEF, FXS-80, FXEF-80
1	2	2887W	BOLT, 5/16-18 x 1-3/4 hex. hd	
	3	3201W	SCREW, 5/16-18 x 3/4 socket fil. hd. (2)	
	4	3427	BOLT, 5/16-18 x 3-1/2 hex. hd	71 to 79 - FX, FXS, FXEF, FXS-80, FXEF-80
	5	3455	BOLT, 3/8-24 x 3-3/4 hex. hd	71 to 79 - FX, FXS, FXEF, FXS-80, FXEF-80
	6	4086	BOLT, 5/16-18 x 3 hex. hd.	71 to 79 - FX, FXS, FXEF, FXS-80, FXEF-80
	7	4415	BOLT, 3/8-24 x 3 hex. hd	71 to 79 - FX, FXS, FXEF, FXS-80, FXEF-80
	8	5761	SPACER, bracket	71 to 79 - FX, FXS, FXEF, FXS-80, FXEF-80
	9	5940	SPACER, muffler — 3/4 in. long (2)	71 to 79 - FX, FXS, FXEF, FXS-80, FXEF-80
1	10	7038	LOCKWASHER, 3/8 (2)	71 to 79 - FX, FXS, FXEF, FXS-80, FXEF-80
	11	7041	LOCKWASHER, 5/16 (7)	71 to 79 - FX, FXS, FXEF, FXS-80, FXEF-80
	12	7748W	NUT, 5/16-18 x 1/4 x 1/2 hex. (5)	71 to 79 - FX, FXS, FXEF, FXS-80, FXEF-80
	13	7800W	NUT, 3/8-24 x 5/16 x 9/16 hex. (2)	71 to 79 - FX, FXS, FXEF, FXS-80, FXEF-80
	14	58102-49	SPACER (2)	
	15	65268-73	MOUNTING BRACKET, front muffler	71 to 79 - FX, FXS, FXEF, FXS-80, FXEF-80
	16	65276-62	CLAMP, muffler (2)	
	17	65279-57	HANGER, muffler (2)	
	18	65307-73	SUPPORT TUBE, muffler	
	19	65464-73	EXHAUST PIPE, rear	
	20	65498-73	EXHAUST PIPE, front	
	21	65547-79	MOUNTING BRACKET, rear muffler	
	22	65548-79	MUFFLER, front	
	23	65553-79	MUFFLER, rear	
		65554-79	INDEPENDENT DUAL EXHAUST KIT (Talbot)	
	24	65834-68A	GASKET, exhaust port (2)	71 to 79 - FX, FXS, FXEF, FXS-80, FXEF-80





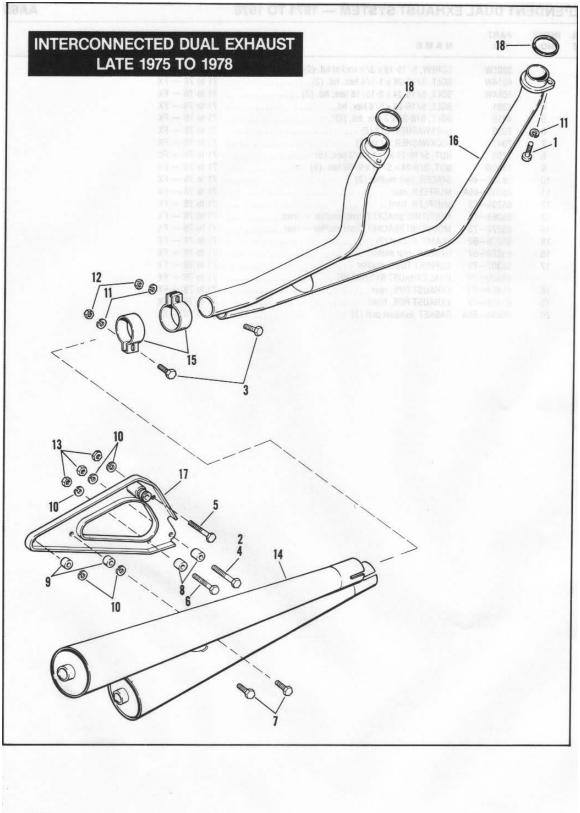
SINGLE EXHAUST SYSTEM — 1971 TO EARLY 1975

RETAIL PRICE	INDEX NO.	PART NO.	NAME	USED ON
	1	3201W	SCREW, 5/16-18 x 3/4 socket hd. (2)	71 to Early 75 - FX
1	2	4415	BOLT, 3/8-24 x 3 hex. hd. (2)	71 to Early 75 - FX
	3	4710	BOLT, 5/16-24 x 2-1/4 hex. hd	71 to Early 75 - FX
	4	5982W	SPACER, muffler front clamp	Late 72 to Early 75 — FX
	5	7038	LOCKWASHER, 3/8 (2)	71 to Early 75 - FX
	6	7041	LOCKWASHER, 5/16	71 to Early 75 - FX
	7	7725	LOCKNUT, 5/16-24 x 11/32 x 1/2 hex. (2)	71 to Early 75 - FX
	8	7800W	NUT, 3/8-24 x 5/16 x 9/16 hex. (2)	71 to Early 75 - FX
	9	30013-71	BOLT, 5/16-24 x 3-1/4 hex. hd.	
	10	58102-49	SPACER	71 to Early 72 - FX
	11	65240-41A	MUFFLER, chrome	71 to Early 75 - FX
	12	65276-62	CLAMP, muffler	
	13	65293-58	HANGER, muffler	71 to Early 75 - FX
	14	65318-58A		
	15	65463-71A		71 to Early 75 - FX
	16	65834-68A		



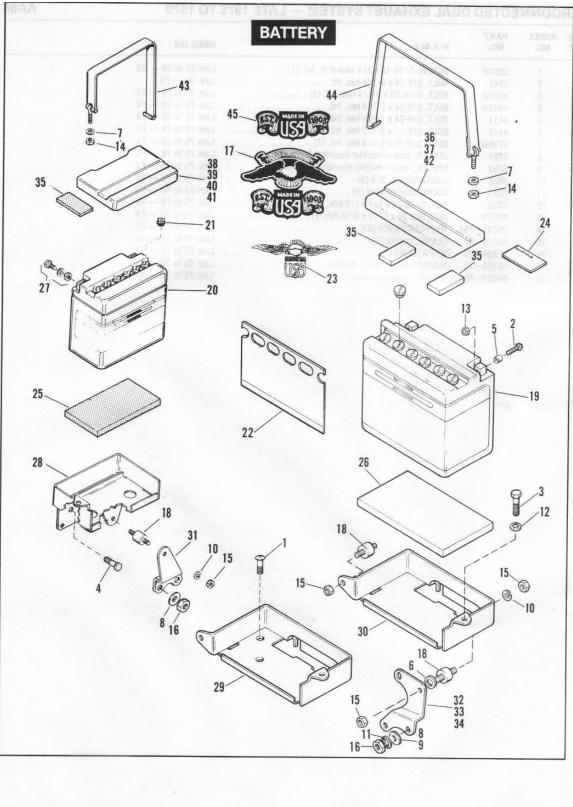
INDEPENDENT DUAL EXHAUST SYSTEM — 1971 TO 1978

PRICE	· · · · · · · · · · · · · · · · · · ·	PART NO.	NAME	USED ON	HITERCONNEC
	1	3201W	SCREW, 5/16-18 x 3/4 socket hd. (2)	71 to 78 - FX	
1	2 3	4014W	BOLT, 5/16-24 x 1-1/4 hex. hd. (2)	71 to 78 - FX	
	3	4084W	BOLT, 5/16-24 x 2-15/16 hex. hd. (2)	71 to 78 - FX	
	4	4391	BOLT, 5/16-24 x 5/8 hex. hd		
	5	4415	BOLT, 3/8-24 x 3 hex. hd. (2)		
	6	7038	LOCKWASHER, 3/8 (2)	71 to 78 - FX	
	7	7041	LOCKWASHER, 5/16 (7)		
	8	7753	NUT, 5/16-24 x 1/4 x 1/2 hex. (5)	71 to 78 - FX	
	9	7800W	NUT, 3/8-24 x 5/16 x 9/16 hex. (2)	71 to 78 - FX	
	10	58102-49	SPACER, rear muffler (2)	71 to 78 - FX	
	11	65230-65A	MUFFLER, rear	71 to 78 - FX	
	12	65235-73	MUFFLER, front	71 to 78 - FX	
	13	65268-73	MOUNTING BRACKET, front muffler — front	71 to 78 - FX	
	14	65272-73	MOUNTING BRACKET, front muffler - rear		
	15	65276-62	CLAMP, muffler (2)	71 to 78 - FX	
	16	65279-57	HANGER, rear muffler		
	17	65307-73	SUPPORT TUBE, muffler	71 to 78 - FX	
		65400-73	DUAL EXHAUST SYSTEM KIT	71 to 78 - FX	
	18	65464-73	EXHAUST PIPE, rear	71 to 78 - FX	
	19	65498-73	EXHAUST PIPE, front	71 to 78 - FX	
	20	65834-68A	GASKET, exhaust port (2)		



INTERCONNECTED DUAL EXHAUST SYSTEM — LATE 1975 TO 1978

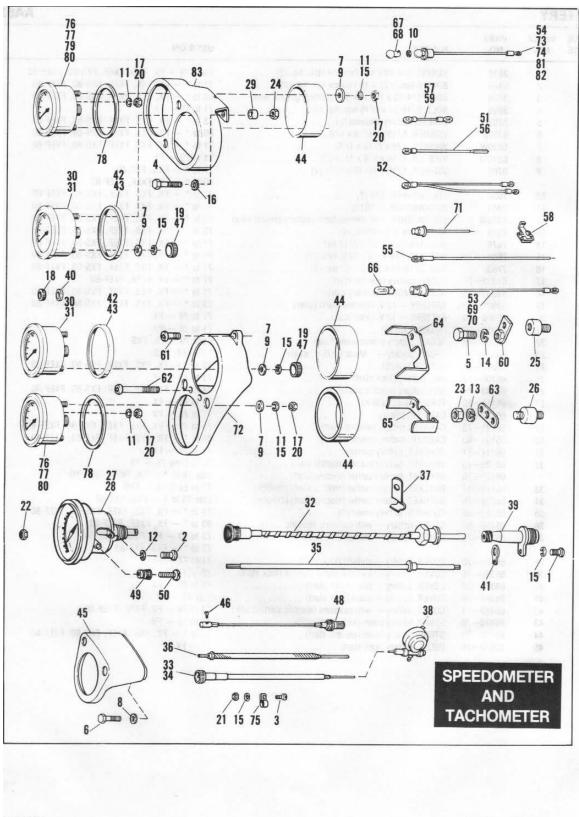
RETAIL PRICE	INDEX NO.	PART NO.	NAME	USED ON
	1	3201W	SCREW, 5/16-18 x 3/4 socket fil. hd. (2)	Late 75 to 78 - FX
	2	3945	BOLT. 3/8-24 x 2-1/4 hex. hd	Late 75 – FX
	3	4014W	BOLT, 5/16-24 x 1-1/4 hex. hd. (2)	Late 75 to 78 - FX
	4	4401W	BOLT. 3/8-24 x 2-3/4 hex. hd	Late 75 to 78 — FX
	5	4411	BOLT, 3/8-24 x 1-3/4 hex. hd. (3)	Late 75 to 78 - FX
	6	4412	BOLT, 3/8-24 x 2-1/2 hex. hd	Late 75 to 78 - FX
	7	4716W	BOLT, 3/8-16 x 1-1/4 hex. hd. (2)	Late 75 to 78 - FX
	8	5761	SPACER, front — muffler mounting bracket (2)	Late 75 to 78 - FX
	9	5762	SPACER, rear — muffler mounting bracket (2)	Late 75 to 78 - FX
	10	7038	LOCKWASHER, 3/8 (9)	Late 75 to 78 - FX
	11	7041	LOCKWASHER, 5/16 (4)	Late 75 to 78 - FX
	12	7753	NUT, 5/16-24 x 1/4 x 1/2 hex. (2)	Late 75 to 78 - FX
	13	7800W	NUT, 3/8-24 x 5/16 x 9/16 hex. (7)	Late 75 to 78 - FX
	14	65201-75A	MUFFLER ASSEMBLY	Late 75 to 78 - FX
	15	65276-62	CLAMP, muffler (2)	Late 75 to 78 - FX
	16	65334-75	PIPE ASSEMBLY	Late 75 to 78 - FX
	17	65760-75	MOUNTING BRACKET, muffler	Late 75 to 78 - FX
	18	65834-68A	GASKET, exhaust port (2)	Late 75 to 78 - FX



BATTERY

RETAIL	INDEX	PART		
PRICE	NO.	NO.	NAME	USED ON
	1	2816	SCREW, 1/4-20 x 1/2 Pozidriv ctsk. hd. (2)	73 to 79 - FX, FXS, FXEF, FXS-80, FXEF-80
	2	3426	BOLT, 6 mm, x 22 x 10 Phillips hex. hd. (2)	
	3	3728	BOLT, 1/4-20 x 1/2 hex. hd. (battery ground wire)	
	4	3956	BOLT, 5/16-24 x 9/16 hex. hd. (2)	
	5	5707	SPACER, battery terminal (2)	
	6	6107B	WASHER, 5/16 x 11/16 x 1/8	
	7	6220W	WASHER, 1/4 x 7/16 x 1/32	
	8	6316W	WASHER, 5/16 x 5/8 x 1/16 (2)	
	9	6702	WASHER, 5/16 x 11/16 x 1/16 (2)	
	5	0702		80 to * - FX, FXEF, FXEF-80
	10	7036	LOCKWASHER, 1/4 (2)	71 to * - FX, FXS, FXEF, FXS-80, FXEF-80
	11	7041	LOCKWASHER, 5/16 (2)	80 to * - FX, FXS, FXEF, FXS-80, FXEF-80
	12	7229W	LOCKWASHER, 1/4 internal tooth (battery ground wire)	80 to * - FX, FXS, FXEF, FXS-80, FXEF-80
	13	7514	NUT, 6 mm. x 5 x 9 hex. (2)	73 to * - FX, FXS, FXEF, FXS-80, FXEF-80
	14	7676	NUT, 1/4-28 x 7/32 x 7/16 hex.	71 to * - FX, FXS, FXEF, FXS-80, FXEF-80
	15	7688	NUT, 1/4-20 x 7/32 x 7/16 hex. (5)	71 to * - FX, FXS, FXEF, FXS-80, FXEF-80
	16	7753	NUT, 5/16-24 x 1/4 x 1/2 hex. (2)	
	17	61832-76	DECAL, battery (electric start)	
	18	62563-65	RUBBER MOUNT, battery carrier	
		65991-75A	BATTERY – 12 V. (electric start) (gray)	
	19	66006-70	BATTERY – 12 V. (kick start)	
	20		FILLER PLUG (6)	
	21	66013-70	DECAL, battery (chrome and black)	
	22	66022-79		
	23	66031-78	DECAL, battery — ''Made in USA'' eagle	
	24	66047-80	WARNING LABEL	
	25	66100-70	PAD, battery (kick start)	
	26	66103-74	PAD, battery (electric start)	
	27	66111-70	TERMINAL SCREW KIT	71 to 78 - FX
	28	66190-71	CARRIER, battery	71 to 70 FX FX FX FYEE FX 90 FYEE 90
	29	66191-73	CARRIER, battery (electric start)	13 10 79 - FA, FAS, FAEF, FAS-00, FAEF-00
	30	66191-80	CARRIER, battery (electric start)	
	31	66214-71	BRACKET, battery carrier	
	32	66225-73	BRACKET, battery carrier (electric start)	/3 to Early /8 - FX
		66225-78	BRACKET, battery carrier (electric start)	Late /8 to - FX, FXEF, FXEF-80
	33	66228-77	BRACKET, battery carrier (electric start) (chrome)	// to Early /8 - FXS
	34	66228-78	BRACKET, battery carrier (electric start) (chrome)	Late 78 to FXS, FXS-80
	35	66352-65	CUSHION, battery cover (2)	
	36	66359-80	COVER, battery — with cushions (electric start)	80 to * - FX, FXEF, FXEF-80
	37	66367-73	COVER, battery - with cushions (electric start)	
				77 to * - FXS, FXS-80
	38	66369-70	COVER, battery — chrome (kick start)	
	39	66369-78	COVER, battery - with cushions, chrome (kick start)	78 — FX
	40	66371-70	COVER, battery - black (kick start)	71 to 77 - FX
	41	66381-78	COVER, battery - black (kick start)	Late 78 — FX
	42	66389-74	COVER, battery - with cushions (electric start) (black)	73 to 79 - FX, FXEF, FXEF-80
	43	66470-70	STRAP, battery cover (kick start)	71 to 78 - FX
	44	66476-73	STRAP, battery cover (electric start)	73 to * - FX, FXS, FXEF, FXS-80, FXEF-80
	45	66612-76	DECAL, battery (kick start)	77 EV

NOTE: Asterisk (*) indicates part is used for latest model year shown on cover. 179



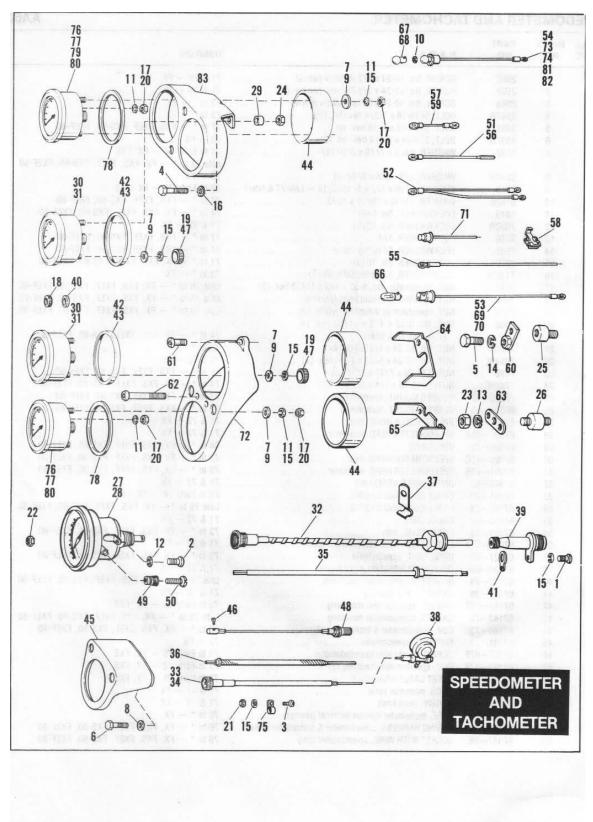


a newone select reform testion of proje at his previous of the selection o

SPEEDOMETER AND TACHOMETER

RETAIL PRICE	INDEX NO.	PART NO.	NAME	USED ON
	1	2592	SCREW, No. 10-24 x 1/2 Pozidriv pan hd.	71 & 72 — FX
	2	2598	SCREW, No. 12-24 x 3/8 Pozidriv pan hd. (2)	71 & 72 — FX
	3	2668	SCREW, No. 10-24 x 9/16 Pozidriv pan hd.	73 to * - FX
	4	2887W	BOLT, 5/16-18 x 1-3/4 hex. hd. (2)	73 to * - FX
	5		BOLT, 5/16-18 x 7/16 hex. hd.	77 to * - FXS, FXEF, FXS-80, FXEF-80
		3451	BOLT, 3/8-24 x 1-1/4 hex. hd. (2)	73 — FX
	6	4337W	WASHER, No. 8 x 7/16 x 3/64 (2)	74 to Early 77 - FX FXS
	7	6192		Late 78 to * - FX, FXS, FXEF, FXS-80, FXEF-80
	8	6379W	WASHER, 3/8 x 5/8 x 3/64 (2)	73 - FA
	9	6716	WASHER, 3/16 x 1/2 x 1/16 (2) (4 - Late 77 & later)	73 to Early 78 - FX, FX5
	10	6762B	WASHER, 11/16 x 29/32 x 1/32	77 to * - FXS, FXEF, FXS-80, FXEF-80
	11	7015	LOCKWASHER, No. 8 (4)	74 to * - FX, FXS, FXEF, FXS-80, FXEF-80
	12	7030W	LOCKWASHER, No. 12 (2)	71 & 72 — FX
	13	7036	LOCKWASHER 1/4	77 to * - FXS, FXEF, FXS-80, FXEF-80
	14	7042	LOCKWASHER, 5/16 high collar	77 to * - FXS, FXEF, FXS-80, FXEF-80
	15	7069	LOCKWASHER, No. 10 (3)	71 to * - FX, FXS, FXEF, FXS-80, FXEF-80
	16	7145W	LOCKWASHER, 3/8 external tooth (2)	73 to * - FX
	1.1	7517	NUT, tachometer, No. 8-32 x 1/8 x 11/32 hex. (2)	Late 78 to * - FX, FXS, FXEF, FXS-80, FXEF-80
	17		NUT, speedometer reset knob (chrome)	Late 78 to * - FX FXS FXFF FXS-80 FXFF-80
	18	7518	NUT, speedometer mounting (white) (2)	Late 78 to * - EX EXS EXEE EXS-80 EXEE-80
	19	7519		
	20	7608	NUT, No. 8-32 x 1/8 x 11/32 hex. (4)	TA A A FY FYC FYFE FYC OA FYEE OA
			(2 — Late 78 & later)	74 10 - FX, FXS, FXEF, FXS-00, FXEF-00
	21	7620W	NUT, No. 10-24 x 1/8 x 3/8 hex	73 to - FX
	22	7654W	NUT, No. 12-24 x 5/32 x 7/16 hex. (2)	71 & 72 - FX
	23	7688	NUT, 1/4-20 x 7/32 x 7/16 hex	77 to * - FXS, FXEF, FXS-80, FXEF-80
	24	7748W	NUT, 5/16-18 x 1/4 x 1/2 hex. (2)	74 to * - FX, FXS, FXEF, FXS-80, FXEF-80
	25	50235-63	RUBBER MOUNT, speedometer	77 to * - FXS, FXEF, FXS-80, FXEF-80
	26	62563-65	RUBBER MOUNT, tachometer	77 to * - FXS, FXEF, FXS-80, FXEF-80
	27	67004-68C	SPEEDOMETER HEAD, mile	71 & 72 — FX
	28	67005-68A	SPEEDOMETER HEAD, kilometer	71 & 72 — FX
	29	67009-72	SPACER (2)	74 to * - FX, FXS, FXEF, FXS-80, FXEF-80
	29 30	67020-73C	SPEEDOMETER HEAD, mile	73 to * - FX FXS FXFF FXS-80 FXFF-80
			SPEEDOMETER HEAD, kilometer	73 to * - FX FXS FXFF FXS-80 FXFF-80
	31	67021-73B	SPEEDUWETER NEAD, KINNIGG	71 & 72 - FX
	32	67026-62	DRIVE CABLE ASSEMBLY	70 to Early 70 EV EV9
	33	67051-73	CABLE CORE AND CASING	13 TO Edity 70 - FA, FAS
	34	67052-78	CABLE CORE AND CASING	Late 78 10 - FX, FXS, FXEF, FXS-00, FXEF-00
	35	67055-62	CABLE CORE	/1 & /2 - FX
	36	67055-73	CABLE CORE, only	73 to * - FX, FXS, FXEF, FXS-80, FXEF-80
	37	67075-57A	CLIP, speedometer cable (on crankcase)	71 & 72 - FX
	38	67127-73	DRIVE UNIT, speedometer	73 to * - FX, FXS, FXEF, FXS-80, FXEF-80
	39	67130-69	DRIVE UNIT ASSEMBLY (23 teeth)	71 & 72 — FX
	40	67140-78	GASKET, speedometer reset knob	Late 78 to * - FX, FXS, FXEF, FXS-80, FXEF-80
	41	67141-36	GASKET, drive housing	71 & 72 — FX
	42	67141-67P	GASKET speedometer mounting	73 to Early 78 - FX, FXS
	43	67143-78	GASKET, speedometer mounting	Late 78 to * - FX, FXS, FXEF, FXS-80, FXEF-80
	43	67180-73	CUP, speedometer & tachometer (2)	73 to * - FX, FXS, FXEF, FXS-80, FXEF-80
		67181-73	SUPPORT, speedometer	73 — FX
	45		SCREW, reset cable to speedometer	73 to Early 78 - EX EXS
	46	67195-67P	SUNEW, reservable to spectrum (2)	73 to Early 78 - FY FYS
	47	67198-67P	NUT, speedometer mounting (2)	70 to Early 70 EV EVC
	48	67210-73	RESET CABLE ASSEMBLY	7 0 10 Edity /0 - FX, FAS
	49	67215-68	KNOB, odometer reset	71072 - FX
	50	67217-68	SCREW, reset knob	/1 & /2 - FX
	51	67321-76	WIRE tachometer ignition terminal (grange)	. 76 to * FX
	52	67324-76	WIRING HARNESS speedometer & tachometer ground	76 to * - FX, FXS, FXEF, FXS-80, FXEF-80
	53	67327-78	SOCKET WITH WIRE, speedometer lamp	TO AS * FY FYC FYEE EVE OD EVEL 90

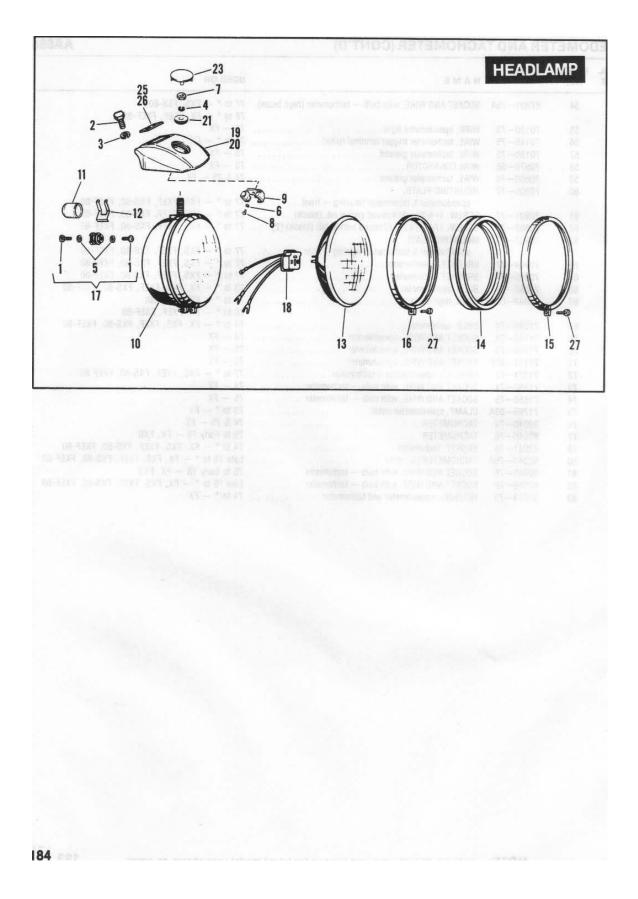
NOTE: Asterisk (*) indicates part is used for latest model year shown on cover. 181



SPEEDOMETER AND TACHOMETER (CONT'D)

PRICE	INDEX NO.	PART NO.	NAME	USED ON
	54	67891-75A	SOCKET AND WIRE, with bulb - tachometer (high beam).	77 to * - FXS, FXS-80;
				78 to * - FX, FXEF, FXEF-80
	55	70120-73	WIRE, speedometer light	73 — FX
	56	70148-75	WIRE, tachometer trigger terminal (pink)	75 to * - FX
	57	70150-75	WIRE, tachometer ground	
	58	70576-68	WIRE CONNECTOR	73 — FX
	59	70600-74	WIRE, tachometer ground	74 & 75 — FX
	60	70900-77	MOUNTING PLATE,	
			speedometer & tachometer housing - front	77 to * - FXS, FXEF, FXS-80, FXEF-80
	61	70901-77	SCREW, 1/4-20 x 3/4 round socket hd. (black)	77 to * - FXS, FXEF, FXS-80, FXEF-80
	62	70902-77	SCREW, 1/4-20 x 2-1/2 round socket hd. (black) (2)	77 to * - FXS, FXEF, FXS-80, FXEF-80
	63	70903-77	MOUNTING PLATE,	0-0 0 -0
			speedometer & tachometer housing - rear	77 to * - FXS, FXEF, FXS-80, FXEF-80
	64	70904-77	BRACKET, speedometer	77 to * - FXS, FXEF, FXS-80, FXEF-80
	65	70905-77	BRACKET, tachometer	77 to * - FXS, FXEF, FXS-80, FXEF-80
	66	71090-64	BULB, speedometer	73 to * - FX, FXS, FXEF, FXS-80, FXEF-80
	67	71092-68A	BULB, high beam	77 to * - FXS, FXS-80;
				78 to * - FX, FXEF, FXEF-80
	68	71099-74	BULB, tachometer	74 to * - FX, FXS, FXEF, FXS-80, FXEF-80
	69	71146-74	SOCKET AND WIRE, speedometer	
	70	71146-75	SOCKET AND WIRE, speedometer	75 — FX
	71	71151-67P	SOCKET AND WIRE, speedometer	
	72	71301-77	HOUSING, speedometer & tachometer	77 to * - FXS, FXEF, FXS-80, FXEF-80
	73	71650-74	SOCKET AND WIRE, with bulb tachometer	
	74	71650-75	SOCKET AND WIRE, with bulb - tachometer	75 — FX
	75	71795-63A	CLAMP, speedometer cable	73 to * - FX
	76	92040-74	TACHOMETER	74 & 75 — FX
	77	92040-76	TACHOMETER	76 to Early 78 - FX, FXS
	78	92041-74	GASKET, tachometer	74 to * - FX, FXS, FXEF, FXS-80, FXEF-80
	80	92042-78A	TACHOMETER (Nippon)	
	81	92045-76	SOCKET AND WIRE, with bulb - tachometer	
	82	92046-78	SOCKET AND WIRE, with bulb - tachometer	
	83	92074-73	HOUSING, speedometer and tachometer	

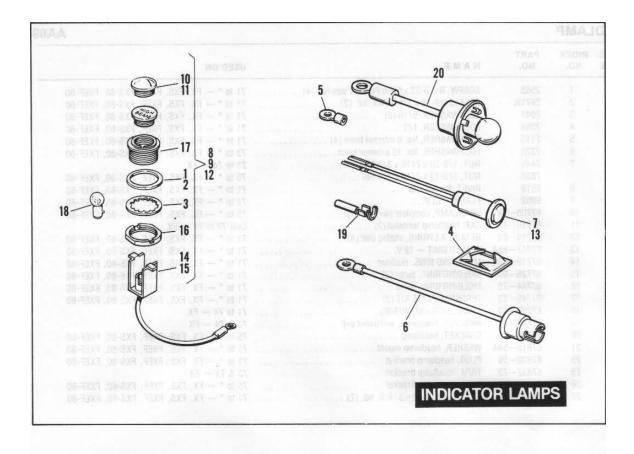
NOTE: Asterisk (*) indicates part is used for latest model year shown on cover. 183



HEADLAMP

RETAIL PRICE	INDEX NO.	PART NO.	NAME	USED ON
	1	2585	SCREW, No. 8-32 x 5/16 Pozidriv pan hd. (4)	71 to * - FX, FXS, FXEF, FXS-80, FXEF-80
	2	2871W	BOLT, 5/16-18 x 1-1/8 hex. hd. (2)	71 to * - FX, FXS, FXEF, FXS-80, FXEF-80
	3	7041	LOCKWASHER, 5/16 (2)	71 to * - FX, FXS, FXEF, FXS-80, FXEF-80
	4	7068	LOCKWASHER, 1/2	71 to * - FX, FXS, FXEF, FXS-80, FXEF-80
	5	7115	LOCKWASHER, No. 8 internal tooth (4)	71 to * - FX, FXS, FXEF, FXS-80, FXEF-80
	6	7220	LOCKWASHER, No. 10 external tooth	73 to * - FX, FXS, FXEF, FXS-80, FXEF-80
	7	7845	NUT, 1/2-20 x 7/16 x 3/4 hex	71 to 74 - FX
		7880	NUT, 1/2-13 x 7/16 x 3/4 hex	75 to * - FX, FXS, FXEF, FXS-80, FXEF-80
	8	8519	RIVET, flasher clip	71 to * - FX, FXS, FXEF, FXS-80, FXEF-80
	9	9952	FLASHER CLIP	71 to * - FX, FXS, FXEF, FXS-80, FXEF-80
	10	67705-74	HEADLAMP, complete (w/o wiring)	75 to * - FX, FXS, FXEF, FXS-80, FXEF-80
	11	67710-72	CAP, headlamp terminal (2)	Late 72 to 74 - FX
	12	67714-63	RETAINER SPRING, sealed unit (4)	71 to * - FX, FXS, FXEF, FXS-80, FXEF-80
	13	67717-65A	SEALED UNIT — 12 V	71 to * - FX, FXS, FXEF, FXS-80, FXEF-80
	14	67719-63	MOUNTING RING, resilient	71 to * - FX, FXS, FXEF, FXS-80, FXEF-80
	15	67725-63	MOLDING RING, outer (2)	71 to * - FX, FXS, FXEF, FXS-80, FXEF-80
	16	67744-75	MOLDING RING, inner	71 to * - FX, FXS, FXEF, FXS-80, FXEF-80
	17	67745-63	TERMINAL PLATE KIT (2)	71 to * - FX, FXS, FXEF, FXS-80, FXEF-80
	18	67753-63	CONNECTOR AND WIRING	71 to 74 - FX
	19	67807-73	BRACKET, headlamp, w/flasher clip	73 & 74 — FX
	20	67809-75	BRACKET, headlamp	75 to * - FX, FXS, FXEF, FXS-80, FXEF-80
	21	67815-59A	WASHER, headlamp mount	71 to * - FX, FXS, FXEF, FXS-80, FXEF-80
	23	67830-59	PLUG, headlamp bracket	71 to * - FX, FXS, FXEF, FXS-80, FXEF-80
	25	67832-73	TRIM, headlamp bracket	73 & 74 — FX
	26	67833-75	TRIM, headlamp bracket	
	27	68672-38	SCREW, No. 8-32 x 3/4 fil. hd. (2)	71 to * - FX, FXS, FXEF, FXS-80, FXEF-80

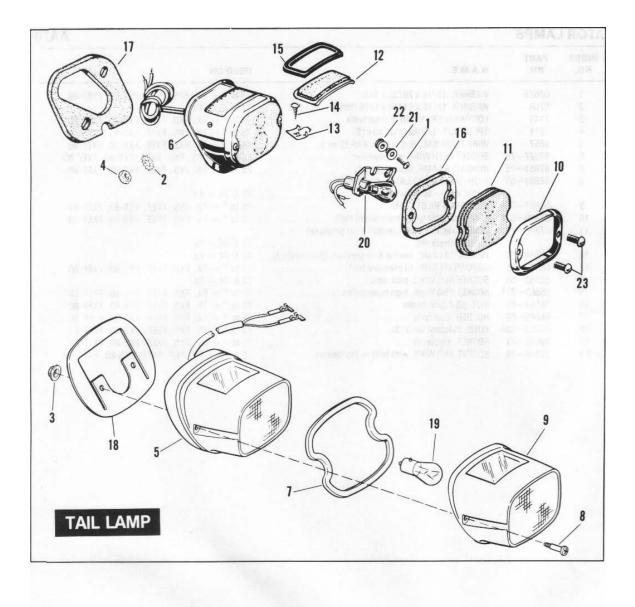
NOTE: Asterisk (*) indicates part is used for latest model year shown on cover.



INDICATOR LAMPS

PRICE	INDEX NO.	PART NO.	NAME	USED ON
	1	6762B	WASHER, 11/16 x 29/32 x 1/32	73 to * - FX, FXS, FXEF, FXS-80, FXEF-80
	2	6768	WASHER, 15/16 x 11/16 x 1/16 (fiber)	
1	3	7149	LOCKWASHER, 15/16 internal tooth	71 to * - FX, FXS, FXEF, FXS-80, FXEF-80
	4	7614	SPEED NUT, 1/2 dia. stud size (2)	
	5	9857	WIRE TERMINAL, ring type - #16-22 wire	76 to * - FX, FXS, FXEF, FXS-80, FXEF-80
	6	67327-78	SOCKET WITH WIRE, speedometer	76 to 79 - FX, FXS, FXEF, FXS-80, FXEF-80
	7	67851-75	INDICATOR LAMP, neutral (green).	75 to * - FX, FXS, FXEF, FXS-80, FXEF-80
	8	67891-68	HIGH BEAM PILOT LAMP, less bulb	the set of the state of the set of the set of the set
			(flat lens — single wire)	73 & 74 — FX
	9	67891-75A	HIGH BEAM PILOT LAMP	
	10	67899-68A	LENS, indicator lamp (transparent red)	
	11	67899-72	LENS, indicator lamp (neutral & oil pressure)	
			(transparent red)	73 & 74 — FX
	12	68536-72	INDICATOR LAMP, neutral & oil pressure (two wire) (2)	73 & 74 — FX
	13	68536-75	INDICATOR LAMP, oil pressure (red)	
	14	68563-60	SOCKET AND WIRE, pilot lamp	73 & 74 — FX
	15	68563-75A	SOCKET AND WIRE, high beam indicator	75 to * - FX, FXS, FXEF, FXS-80, FXEF-80
	16	68564-60	NUT, pilot lamp holder	
	17	68565-60	HOLDER, pilot lamp	73 to * - FX, FXS, FXEF, FXS-80, FXEF-80
	18	71092-68A	BULB, indicator lamp (3)	73 to * - FX, FXS, FXEF, FXS-80, FXEF-80
	19	72038-71	SOCKET, single pin	
	20	92045-76	SOCKET AND WIRE, with bulb - tachometer	

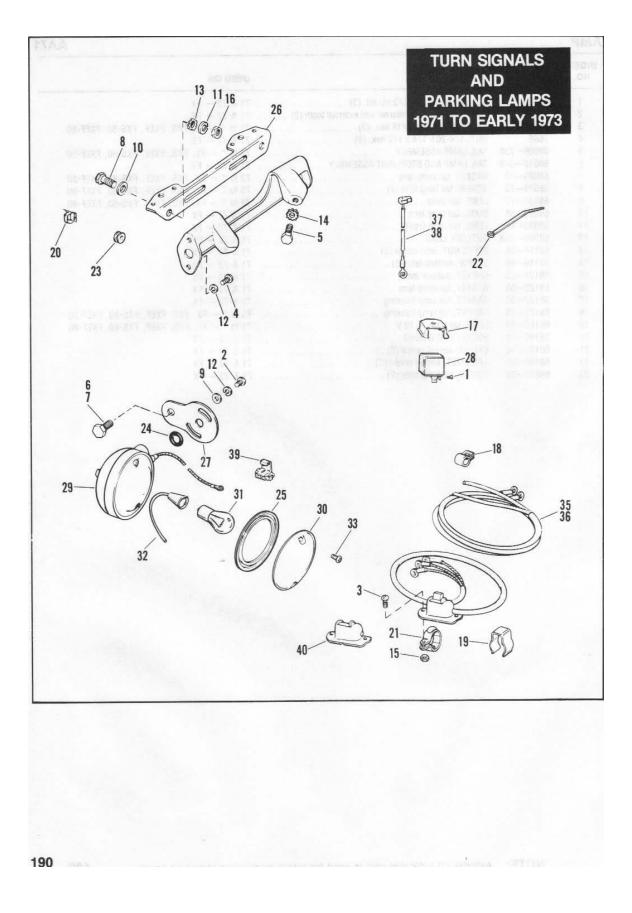
NOTE: Asterisk (*) indicates part is used for latest model year shown on cover. 187



FAIL LAMP

RETAIL PRICE	INDEX NO.	PART NO.	NAME	USED ON
	1	2612	SCREW, No. 8-32 x 1/2 rd. hd. (3)	71 & 72 — FX
	2	7229W	LOCKWASHER, 1/4 internal and external tooth (2)	71 & 72 — FX
6	3	7501	SPEED NUT, 1/4 x 7/16 hex. (2)	
	4	7688	NUT, 1/4-20 x 1/4 x 1/2 hex. (2)	
	5	68008-73A	TAIL LAMP ASSEMBLY	73 to * - FX, FXS, FXEF, FXS-80, FXEF-80
	6	68010-64B	TAIL LAMP AND STOPLIGHT ASSEMBLY	71 & 72 — FX
	7	68025-73	GASKET, tail lamp lens	
	8	68026-73	SCREW, tail lamp lens (2)	
	9	68034-77	LENS, tail lamp	
	10	68086-55	DOOR, tail lamp lens	
	11	68090-69	LENS, tail lamp (red)	
	12	68093-55A	OUTLOOK LENS	
	13	68114-55	SPEED NUT, lens screw (2)	71 & 72 — FX
	14	68119-69	SCREW, outlook lens (2)	71 8 70 54
	15	68121-55	GASKET, outlook lens	
	16	68122-55	GASKET, tail lamp lens	71 & 72 - FX
	17	68123-55	GASKET, tail lamp housing	
	18	68123-73	GASKET, tail lamp housing	
	19	68165-64	BULB, tail lamp — 12 V	
	20	68185-70	SOCKET AND WIRING	
	21	68195-55	EYELET, socket screw (3)	
	22	68196-55	GROMMET, socket screw (3)	71 & 72 - FX
	23	68672-38	SCREW, tail lamp door (2)	

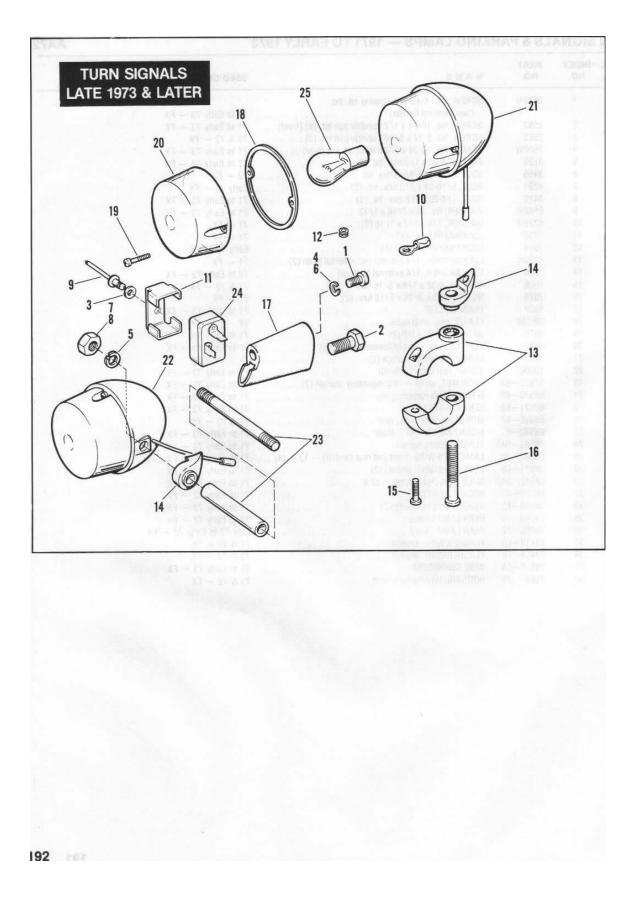
NOTE: Asterisk (*) indicates part is used for latest model year shown on cover.



FURN SIGNALS & PARKING LAMPS — 1971 TO EARLY 1973

RETAIL PRICE	INDEX NO.	PART NO.	NAME	USED ON	
	1	2073W	SCREW, No. 4-40 self-tapping rd. hd.	100 CT 42	
			(two-terminal flasher)	71 to Early 73 - FX	
	2	2592	SCREW, No. 10-24 x 1/2 Pozidriv pan hd. (4) (front)		
	3	2585	SCREW, No. 8-32 x 5/16 Pozidriv pan hd. (3)	71 & 72 - FX	
	4	2692W	SCREW, No. 10-24 x 1/2 socket hd. (4) (rear)	71 to Early 73 - FX	
	5	3728	BOLT, 1/4-20 x 1/2 hex. hd. (2)	72 to Early 73 - FX	
	6	3956	BOLT, 5/16-24 x 9/16 hex. hd.		
	7	4391	BOLT, 5/16-24 x 5/8 hex. hd. (2)	Early 73 - FX	
	8	4410	BOLT, 1/4-28 x 7/8 hex. hd. (2)	71 to Early 73 - FX	
	9	6182W	WASHER, No. 10 x 7/16 x 1/32	71 to Early 73 - FX	
	10	6228W	WASHER, 1/4 x 1/2 x 1/16 (2)		
	11	7036	LOCKWASHER, 1/4 (2)		
	12	7069	LOCKWASHER, No. 10 (6)		
	13	7229W	LOCKWASHER, 1/4 internal and external tooth (2)		
	14	7230	LOCKWASHER, 1/4 external tooth (2)		
	15	7608	NUT, No. 8-32 x 1/8 x 5/16 hex.		
	16	7676	NUT, 1/4-28 x 3/16 x 7/16 hex. (2)		
	17	9952	FLASHER CLIP		
	18	9965W	CLAMP, rear lamp cable	72 - FX	
	19	9976	HANDLEBAR CLAMP (2)	71 & 72 - FX	
	20	9981	CLIP, tail lamp wires to license bracket (2)	71 to Early 73 - FX	
	21	10001	CLAMP, handlebar switch (2)		
	22	10006	STRAP, rear lamp cable (6)	71 to Early 73 $-$ EX	
	23	57978-63	GROMMET, wires — rear mounting bracket (2)		
	24	68520-63	O-RING, lamp mounting (4)		
	25	68521-63	LENS GASKET (4)	71 to Early 73 $-$ EX	
	26	68525-67	MOUNTING BRACKET, rear	71 & 72 - FX	
	27	68530-67	MOUNTING BRACKET, front	71 to Early 73 $-$ EX	
	28	68543-64A	FLASHER (turn signal)	71 to Early 73 $-$ EY	
	29	68552-70	LAMP WITH WIRE, front and rear (amber) - 12 V. (4)	71 to Early 73 $-$ EY	
	30	68571-63	LENS, front lamp (amber) (2)	71 to Early 73 - EX	
	31	68572-64A	BULB, turn signal lamp – 12 V.	71 to Early 73 - EY	
	32	68576-70	SOCKET AND WIRE	71 to Early 73 - FX	
	33	68586-63	SCREW, lens mounting (2)	71 to Early 73 $-$ FX	
	35	70093-70	REAR LAMP CABLE	71 to Early 72 - EX	
	36	70285-72	REAR LAMP CABLE	Late 72 to Early 73 - EV	
	37	70418-69	FLASHER WIRE, orange	71 & 72 - FY	
	38	70418-73	FLASHER WIRE, orange	73 & 74 - FY	
	39	70576-68	WIRE CONNECTOR	71 to Early 73 - EV	
	40	71847-70	HOUSING, turn signal switch	71 8 70 EV	

191

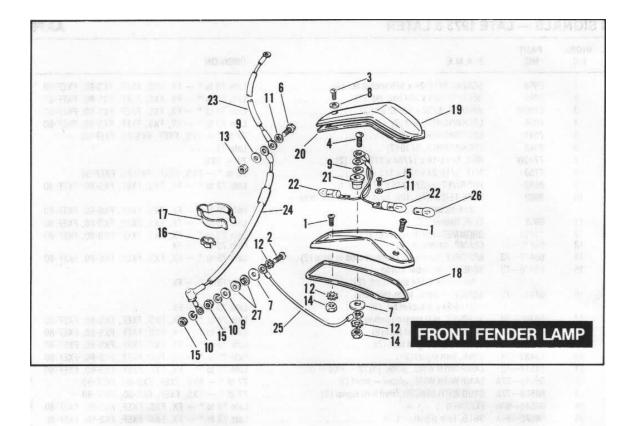


FURN SIGNALS — LATE 1973 & LATER

PRICE	INDEX NO.	PART NO.	NAME	USED ON
	1	2698	SCREW, 5/16-24 x 5/8 socket hd. (4)	Late 73 to * - FX, FXS, FXEF, FXS-80, FXEF-80
	2	2889	BOLT, 3/8-24 x 3/4 hex. hd. (2)	Late 73 to * - FX, FXS, FXEF, FXS-80, FXEF-80
/	3	6189W	WASHER, 5/32 x 13/32 x 1/32	
	4	7038	LOCKWASHER, 3/8 (2)	Late 73 to * - FX, FXS, FXEF, FXS-80, FXEF-80
	5	7041	LOCKWASHER, 5/16 (2)	77 to * - FXS, FXEF, FXS-80, FXEF-80
	6	7042	LOCKWASHER, 5/16 (2)	
	7	7748W	NUT, 5/16-18 x 17/64 x 1/2 hex. (2)	77 — FXS
	8	7753	NUT, 5/16-24 x 1/4 x 1/2 hex. (2)	78 to * - FXS, FXEF, FXS-80, FXEF-80
	9	8692	POP RIVET, 5/32 x 3/8 x 5/16 dia. hd	
	10	9902	WIRE TERMINAL, ring type - 3/16 dia. hole -	Late 73 to * - FX, FXS, FXEF, FXS-80, FXEF-80
	11	9952	CLIP, flasher	
	12	11410	GROMMET, rear lamp wire (2)	
	13	68476-73	CLAMP, handlebar (2)	Late 73 to * - FX
	14	68477-73	BRACKET, handlebar clamp or stud to lamp (2)	
	15	68478-73	SCREW, handlebar clamp,	
			No. 10-24 x 3/4 socket hd. (2)	Late 73 to * - FX
	16	68479-73	SCREW - front, lamp mounting,	
			5/16-24 x 2 socket hd. (2)	Late 73 to * - FX
	17	68480-73	SUPPORT, rear lamp mounting (2)	
	18	68481-73	GASKET, turn signal lens (2)	
	19	68482-73	SCREW, turn signal lens (2)	
	20	68483-73	LENS, turn signal (2)	
	21	68514-73	LAMP WITH WIRE, amber (4) (2 - FXS - rear)	Late 73 to * - FX, FXS, FXEF, FXS-80, FXEF-80
	22	68515-77A	LAMP WITH WIRE, amber - front (2)	
	23	68528-77A	STUD WITH SPACER, front turn signal (2)	77 to * - FXS, FXEF, FXS-80, FXEF-80
	24	68543-64A	FLASHER	and the second
	25	68572-64A	BULB, turn signal – 12 V.	

NOTE: Asterisk (*) indicates part is used for latest model year shown on cover.

193



194

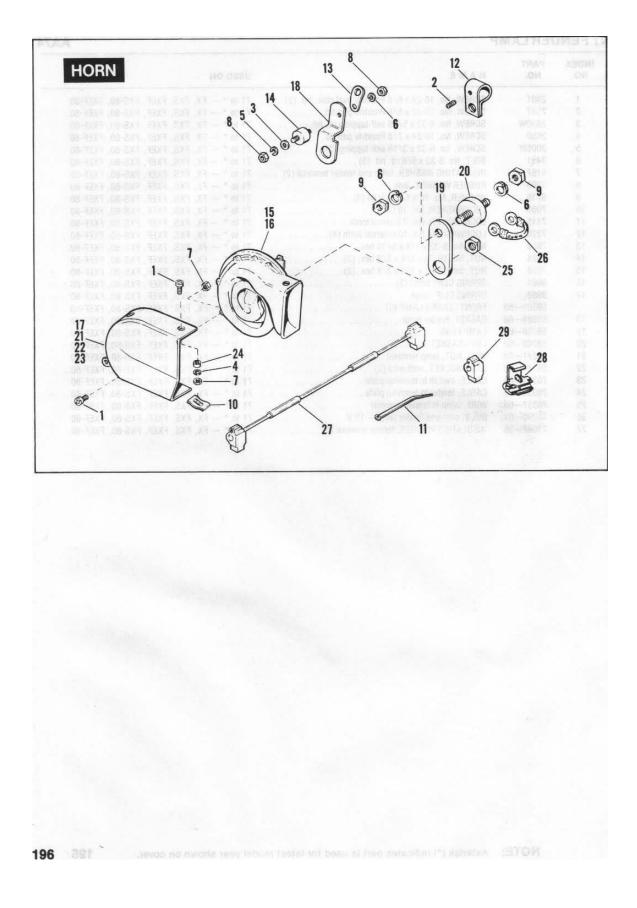
terror of needed on the used for lattest autors versuance on contra-

FRONT FENDER LAMP

PRICE	INDEX NO.	PART NO.	NAME	USED ON
1	1	2401	SCREW, No. 10-24 x 5/8 Pozidriv oval ctsk. hd. (2)	71 to * - FX, FXS, FXEF, FXS-80, FXEF-80
	2	2587	SCREW, No. 10-32 x 5/8 Pozidriv pan hd.	
1	3	2630W	SCREW, No. 8-32 x 5/16 self-tapping rd. hd	
	4	2659	SCREW, No. 10-24 x 7/8 Pozidriv pan hd.	
	5	3005W	SCREW, No. 6-32 x 3/16 self-tapping (2)	
	6	3491	BOLT, No. 8-32 x 5/8 rd. hd. (3)	71 to * - FX, FXS, FXEF, FXS-80, FXEF-80
	7	6197	INSULATING WASHER, lamp and fender terminal (2)	· · · · · · · · · · · · · · · · · · ·
	8	6393	RUBBER WASHER, lens	71 to * - FX, FXS, FXEF, FXS-80, FXEF-80
	9	6716	WASHER, No. 10 x 1/2 x 3/64 (3)	71 to * - FX, FXS, FXEF, FXS-80, FXEF-80
	10	7069	LOCKWASHER, No. 10 (2)	71 to * - FX, FXS, FXEF, FXS-80, FXEF-80
	11	7115	LOCKWASHER, No. 8 internal tooth	71 to * - FX, FXS, FXEF, FXS-80, FXEF-80
	12	7220	LOCKWASHER, No. 10 external tooth (4)	71 to * - FX, FXS, FXEF, FXS-80, FXEF-80
	13	7608	NUT, No. 8-32 x 1/8 x 5/16 hex.	71 to * - FX, FXS, FXEF, FXS-80, FXEF-80
	14	7624	NUT, No. 10-24 x 1/4 x 3/8 hex. (3)	71 to * - FX, FXS, FXEF, FXS-80, FXEF-80
	15	7638	NUT, No. 10-32 x 1/8 x 3/8 hex. (2)	71 to * - FX, FXS, FXEF, FXS-80, FXEF-80
	16	9961	SPRING CLIP, small (3)	71 to * - FX, FXS, FXEF, FXS-80, FXEF-80
1	17	9986	SPRING CLIP, large	71 to * - FX, FXS, FXEF, FXS-80, FXEF-80
		59260-68	FRONT FENDER LAMP KIT	71 to * - FX, FXS, FXEF, FXS-80, FXEF-80
	18	59266-68	GASKET, fender lamp	71 to * - FX, FXS, FXEF, FXS-80, FXEF-80
	19	59268-68	LAMP LENS	71 to * - FX, FXS, FXEF, FXS-80, FXEF-80
	20	59269-68	LENS GASKET	71 to * - FX, FXS, FXEF, FXS-80, FXEF-80
	21	59271-68	WELL NUT, lamp terminal	71 to * - FX, FXS, FXEF, FXS-80, FXEF-80
	22	59274-68	LAMP SOCKET, with wire (2)	71 to * - FX, FXS, FXEF, FXS-80, FXEF-80
	23	70335-68	CABLE, switch to terminal plate	71 to * - FX, FXS, FXEF, FXS-80, FXEF-80
	24	70336-68	CABLE, fender to terminal plate	71 to * - FX, FXS, FXEF, FXS-80, FXEF-80
	25	70337-68	WIRE, lamp to fender terminal	
	26	71090-64	BULB, pilot and fender lamp — 12 V.	
	27	71098-38	INSULATING WASHER, fender terminal (2)	

NOTE: Asterisk (*) indicates part is used for latest model year shown on cover.

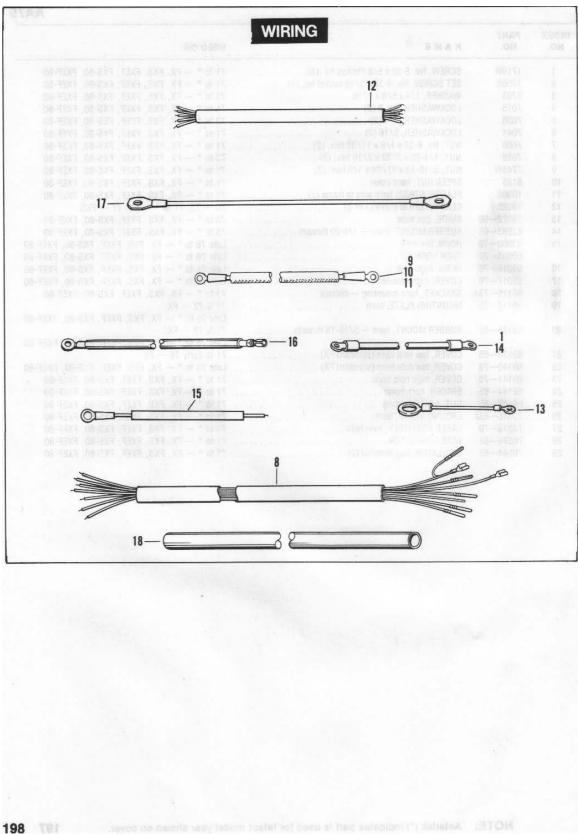
AA74



HORN

RETAIL PRICE	INDEX NO.	PART NO.	NAME	USED ON
	1	1719W	SCREW, No. 8-32 x 5/8 Phillips hd. (3)	71 to * - FX, FXS, FXEF, FXS-80, FXEF-80
	2	3206B	SET SCREW, No. 8-32 x 3/16 socket hd. (2)	71 to * - FX, FXS, FXEF, FXS-80, FXEF-80
/	3	6703	WASHER, 1/4 x 5/8 x 1/16	73 to * - FX, FXS, FXEF, FXS-80, FXEF-80
	4	7015	LOCKWASHER, No. 8 (2)	71 to * - FX, FXS, FXEF, FXS-80, FXEF-80
	5	7036	LOCKWASHER, 1/4 (2)	73 to * - FX, FXS, FXEF, FXS-80, FXEF-80
	6	7041	LOCKWASHER, 5/16 (2)	71 to * - FX, FXS, FXEF, FXS-80, FXEF-80
	7	7608	NUT, No. 8-32 x 1/8 x 11/32 hex. (2)	71 to * - FX, FXS, FXEF, FXS-80, FXEF-80
	8	7688	NUT, 1/4-20 x 7/32 x 7/16 hex. (2)	73 to * - FX, FXS, FXEF, FXS-80, FXEF-80
	9	7748W	NUT, 5/16-18 x 17/64 x 1/2 hex. (2)	71 to * - FX, FXS, FXEF, FXS-80, FXEF-80
	10	8125	SPEED NUT, horn cover	71 to * - FX, FXS, FXEF, FXS-80, FXEF-80
	11	10006	PLASTIC STRAP, horn wire to frame (2)	71 to * - FX, FXS, FXEF, FXS-80, FXEF-80
	12	10025	CLAMP, horn to frame (1 or 2)	70 - 73, 77 to * - FX; 77 - FXS
	13	38623-68	GUIDE, gas hose	73 to * - FX, FXS, FXEF, FXS-80, FXEF-80
	14	62563-65	RUBBER MOUNT, horn - 1/4-20 threads	73 to * - FX, FXS, FXEF, FXS-80, FXEF-80
	15	69000-76	HORN, low note	Late 76 to * - FX, FXS, FXEF, FXS-80, FXEF-80
		69003-76	TWIN HORN KIT	
1	16	69016-76	HORN, high note	
	17	69017-76	COVER, high note horn	
	18	69116-73A	BRACKET, horn mounting — chrome	
	19	69117-65	MOUNTING PLATE, horn	
				Late 76 to * - FX, FXS, FXEF, FXS-80, FXEF-80
	20	69125-65	RUBBER MOUNT, horn - 5/16-18 threads	
				Late 76 to * - FX, FXS, FXEF, FXS-80, FXEF-80
	21	69138-65	COVER, low note horn (standard FX)	
	22	69140-76	COVER, low note horn (standard FX)	Late 76 to * - FX, FXS, FXEF, FXS-80, FXEF-80
	23	69141-70	COVER, high note horn	
	24	69144-65	SPACER, horn cover	
	25	69149-65	NUT, horn mounting	
	26	70016-65A	GROUND STRAP, horn	
1	27	70318-70	CABLE ASSEMBLY, twin horn	
	28	70576-68		71 to * - FX, FXS, FXEF, FXS-80, FXEF-80
	29	70584-69	INSULATOR, flag terminal (2)	71 to * - FX FXS FXFE FXS-80 FXFE-80

NOTE: Asterisk (*) indicates part is used for latest model year shown on cover.

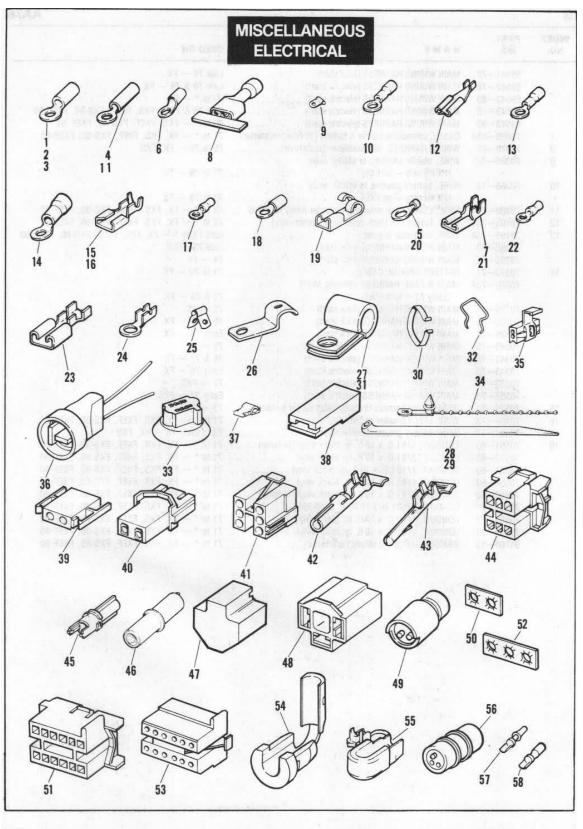


WIRING

PRICE	INDEX NO.	PART NO.	NAME	USED ON
		69541-78	MAIN WIRING HARNESS (kick start)	Late 78 — FX
		69542-78	MAIN WIRING HARNESS (electric start)	
		69542-80	MAIN WIRING HARNESS (electric start)	
		69543-78	MAIN WIRING HARNESS (electric start)	
		69543-80	MAIN WIRING HARNESS (electric start)	
	1	70069—65A	CABLE, solenoid to starter & battery (2) (electric starter) .	
	8	70079-75	WIRING HARNESS, left handlebar (Buckhorn)	
	9	70086-73	WIRE, starter solenoid to starter relay (FX Kit only — no FXE)	
	10	70088-73	WIRE, battery positive to starter relay (FX Kit only — no FXE)	73 to 78 — FX
	11	70089-73	WIRE, starter relay mounting to starter motor thru-bolt	
	12	70105-73	WIRE, fusible link (batt. positive to starter relay)	
	13	70191-73A	WIRE, handlebar ground	
	10	70255-73	MAIN WIRING HARNESS (kick start)	
		70255-74	MAIN WIRING HARNESS (kick start)	
	14	70313-71	BATTERY GROUND CABLE	
	14	70326—73A	MAIN WIRING HARNESS (electric start) (Early 73 — kick start)	
		70326-75	MAIN WIRING HARNESS (kick start)	
		70326-76	MAIN WIRING HARNESS (kick start)	
		70326-78	MAIN WIRING HARNESS (kick start)	
		70343-75	MAIN WIRING HARNESS (electric start)	
		70343-76	MAIN WIRING HARNESS (electric start)	
		70343-78	MAIN WIRING HARNESS (electric start)	
		70353-77	MAIN WIRING HARNESS (electric start)	
	-	70353-78	MAIN WIRING HARNESS (electric start)	
	15	70378-73	WIRE, wiring harness to starter relay center terminal	
	16	70456-73	WIRE, circuit breaker to coil	
	17	70461-67	WIRE, battery ground (electric start)	
	18	70551-69	CONDUIT, 1/8 I.D. x 10 ft. lg. black vinyl (hi-temp)	
		70552-69	CONDUIT, 3/8 I.D. x 10 ft. lg. black vinyl	
		70553-69	CONDUIT, 7/16 I.D. x 10 ft. Ig. black vinyl	
		70554-69	CONDUIT, 1/4 I.D. x 10 ft. Ig. black vinyl	
		70555-69	CONDUIT, 1/4 I.D. x 10 ft. lg. black vinyl (hi-temp)	
		70556-71	CONDUIT, 5/16 I.D. x 10 ft. lg. black vinyl	
		70558-71	CONDUIT, 1/2 I.D. x 10 ft. lg. black vinyl	71 to * - FX, FXS, FXEF, FXS-80, FXEF-80
		70559-71	CONDUIT, 1/8 I.D. x 10 ft. lg. black vinyl	71 to * - FX, FXS, FXEF, FXS-80, FXEF-80
		91704-15	BRAIDED CABLE, 16 strand (soft black)	71 to * - FX, FXS, FXEF, FXS-80, FXEF-80
		70558—71 70559—71	CONDUIT, 1/2 I.D. x 10 ft. lg. black vinyl CONDUIT, 1/8 I.D. x 10 ft. lg. black vinyl	71 to * - FX, F 71 to * - FX, F
			A A A	
			COR C	2000
	U	S. Contraction		
			en K	
			81	

NOTE: Asterisk (*) indicates part is used for latest model year shown on cover.

AA76

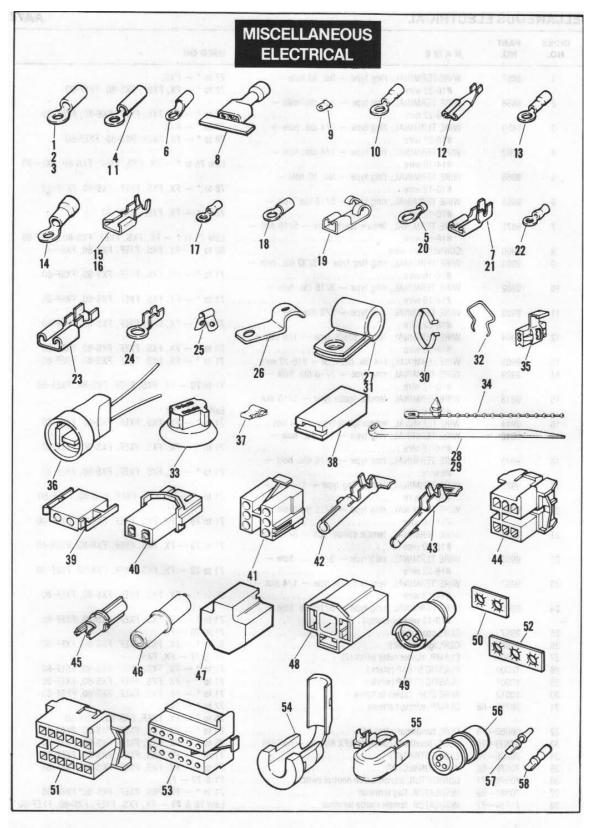


200 691 Antonio in white new lobor tented for bade al huit Setection (1) remated (370

MISCELLANEOUS ELECTRICAL

RETAIL PRICE	INDEX NO.	PART NO.	NAME	USED ON
6	1	9857	WIRE TERMINAL, ring type - No. 10 hole -	77 to * - FXS;
		0001	#16-22 wire	78 to * - FX, FXEF, FXS-80, FXEF-80
	2	9858	WIRE TERMINAL, ring type - 1/4 dia. hole -	
	2	9000	#16-22 wire	77 to * - FY FYS FYFF FYS-80 FYFF-80
				77 to * - FXS;
	3	9859	WIRE TERMINAL, ring type - 1/4 dia. hole -	[10] M. M. Markett, M. M. Markett, and M. Markett, and M. Markett, and M. Markett, and M. M. Markett, and M. M. Markett, and M. Markett, and Markett, and M. Markett, and M Markett, and M. Markett, and Markett, and M. Market Markett, and M. Markett, and Markett,
			#16-22 wire	78 to * - FX, FXEF, FXS-80, FXEF-80
	4	9862	WIRE TERMINAL, ring type - 1/4 dia. hole -	
			#14-16 wire	Late 75 to * - FX, FXS, FXEF, FXS-80, FXEF-80
	5	9866	WIRE TERMINAL, ring type - No. 10 hole -	the second second second second second second
			#10-12 wire	78 to * - FX, FXS, FXEF, FXS-80, FXEF-80
	6	9868	WIRE TERMINAL, ring type - 5/16 dia. hole -	
			#10-12 wire	78 to * - FX, FXEF, FXEF-80
	7	9875	WIRE TERMINAL, female spade type - 5/16 slot -	
			#16-22 wire	Late 75 to * - FX, FXS, FXEF, FXS-80, FXEF-80
	8	9900	CONNECTOR, wire	80 to * - FX, FXS, FXEF, FXS-80, FXEF-80
	9	9901	WIRE TERMINAL, ring flag type - 5/32 dia. hole -	
	9	9901	#14-16 wire	71 to * - FX, FXS, FXEF, FXS-80, FXEF-80
	40	0000		
	10	9902	WIRE TERMINAL, ring type - 3/16 dia. hole -	71 to * - FX, FXS, FXEF, FXS-80, FXEF-80
		M.	#14-16 wire	/1 10 - FA, FAS, FAEF, FAS-80, FAEF-80
	11	9903	WIRE TERMINAL, ring type - 1/8 dia. hole -	74 4- * EV EVE EVEE EVE 00 EVEE 00
			#18-22 wire	71 to * - FX, FXS, FXEF, FXS-80, FXEF-80
	12	9904	WIRE TERMINAL, female spade type - 1/8 slot -	
			#16-20 wire	
	13	9905	WIRE TERMINAL, 1/4 dia. cap type - #18-22 wire	71 to * - FX, FXS, FXEF, FXS-80, FXEF-80
	14	9909	WIRE TERMINAL, ring type - 3/16 dia. hole -	
			#10-12 wire	71 to 79 - FX, FXS, FXEF, FXS-80, FXEF-80
	15	9913	WIRE TERMINAL, female spade type - 5/16 slot -	
	10		#14-16 wire	Early 75 - FX
	16	9914	WIRE TERMINAL, female spade type - 1/4 slot	
	17	9918	WIRE TERMINAL, ring type - 1/4 dia. hole -	
	17	3310	#14-16 wire	71 to * - FX FXS FXFF FXS-80 FXFF-80
	10	0022	WIRE TERMINAL, ring type - 5/16 dia. hole -	
	18	9923		71 to * - FX, FXS, FXEF, FXS-80, FXEF-80
	6	0005		1110 - 1X, 1X5, 1XEI, 1X0 00, 1XEI 00
	19	9925	WIRE TERMINAL, female flag type — 1/4 slot — #16-18 wire	71 to * EV EVE EVEE EVE.00 EVEE.00
		3.681	#10-18 WIFE	/1 10 - FA, FAS, FAEF, FAS-00, FALI-00
	20	9926	WIRE TERMINAL, ring type - 5/16 dia. hole -	74 15 70 FY FYO FYFE FYO 00 FYFE 00
				71 to 79 - FX, FXS, FXEF, FXS-80, FXEF-80
	21	9931	WIRE TERMINAL, female spade type - 3/16 slot -	
			#16-20 wire	71 to 79 - FX, FXS, FXEF, FXS-80, FXEF-80
	22	9932	WIRE TERMINAL, ring type - 3/16 dia. hole -	
				71 to 79 - FX, FXS, FXEF, FXS-80, FXEF-80
	23	9937	WIRE TERMINAL, female spade type - 1/4 slot -	
		E. 101	#14-18 wire	80 to * - FX, FXS, FXEF, FXS-80, FXEF-80
	24	9945	WIRE TERMINAL, ring type - 5/16 dia. hole -	
			#10-12 wire (u-clamp)	71 to * - FX, FXS, FXEF, FXS-80, FXEF-80
	25	9957	CLIP, spark coil	71 to 76 - FX
	26	9965W	CLIP, ignition wire	80 to * - FX, FXS, FXEF, FXS-80, FXEF-80
	27	9990W	CLAMP, starter relay wires (2)	74 to 77 - FX, FXS
	28	10006	PLASTIC STRAP (black)	71 to * - FX, FXS, FXEF, FXS-80, FXEF-80
			PLASTIC STRAP (white)	71 to * - FX, FXS, FXEF, FXS-80, FXEF-80
	29	10007	WIRE CLIP, cables to frame	71 to * - FX FXS FXFF FXS-80 FXFF-80
	30	10012	CLAMP, wiring harness	77 to * - EXS
	31	38712-68		78 to * - FX, FXEF, FXS-80, FXEF-80
			OUD hardleherselers (4)	
	32	56062-73	CLIP, handlebar wires (4)	72 W - FA, FAB, FAEF, FAB-00, FAEF-80
	33	67839-74	BOOT, headlamp connector (FX Kit only - no FXE)	75 10 - FA, FAB, FAEF, FAB-00, FAEF-80
	34	70005-70	CABLE STRAP (2)	71 10 - FX, FXS, FXEF, FXS-80, FXEF-80
	35	70576-68	WIRE CONNECTOR	71 to - FX, FXS, FXEF, FXS-80, FXEF-80
	36	70578-71	CONNECTOR, transmission neutral switch	71 & 72 - FX
	37	70584-69	INSULATOR, flag terminal	71 to * - FX, FXS, FXEF, FXS-80, FXEF-80
	38	71774-77	INSULATOR, female spade terminal	Late 78 & 79 - FX FXS FXFF FXS-80 FXFF-80

201

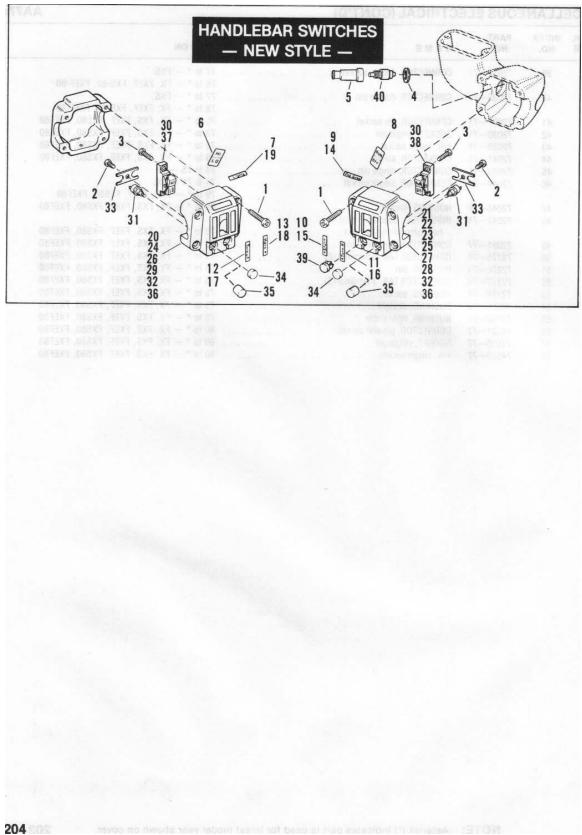




MISCELLANEOUS ELECTRICAL (CONT'D)

RETAIL PRICE	INDEX NO.	PART NO.	NAME	USED ON
1.	39	72034-71	CONNECTOR, double socket	77 to * - FXS;
				78 to * - FX, FXEF, FXS-80, FXEF-80
	40	72035-71	CONNECTOR, double pin	77 to * - FXS;
				78 to * — FX, FXEF, FXS-80, FXEF-80
	41	72037-71	CONNECTOR, six socket	75 to * - FX, FXS, FXEF, FXS80, FXEF80
	42	72038-71	SOCKET, single pin	73 to * - FX, FXS, FXEF, FXS80, FXEF80
	43	72039-71	PIN, single socket	73 to * - FX, FXS, FXEF, FXS80, FXEF80
	44	72041-71	CONNECTOR, six pin	75 to * - FX, FXS, FXEF, FXS80, FXEF80
	45	72043-71	CONNECTOR, single pin	73 to 75 — FX
	46	72044-71	CONNECTOR, single socket	71 & 74 — FX;
	100			79 to * - FXS, FXEF, FXS80, FXEF80
	47	72046-79	HOUSING, socket	80 to * - FX, FXS, FXEF, FXS80, FXEF80
	48	72047-71	INSULATOR snade terminal -	
			headlamp wiring harness	75 to * - FX, FXS, FXEF, FXS80, FXEF80
	49	72051-77	CONNECTOR, three socket	80 to * - FX, FXS, FXEF, FXS80, FXEF80
	50	72275-74	CONNECTOR TAB, 2 terminal (5)	75 to * - FX, FXS, FXEF, FXS80, FXEF80
	51	72276-74	HOUSING, pin	75 to * - FX, FXS, FXEF, FXS80, FXEF80
	52	72277-74	CONNECTOR TAB, 3 terminal (2)	75 to * - FX, FXS, FXEF, FXS80, FXEF80
	53	72278-74	HOUSING, socket	75 to * - FX, FXS, FXEF, FXS80, FXEF80
	54	72501-74	BUSHING, straight	75 to * - FX, FXS, FXEF, FXS80, FXEF80
	55	72502-74	BUSHING, right angle	75 to * - FX, FXS, FXEF, FXS80, FXEF80
	56	74521-77	CONNECTOR, pin and socket	80 to * - FX, FXS, FXEF, FXS80, FXEF80
	57	74536-77	SOCKET, single pin	80 to * - FX, FXS, FXEF, FXS80, FXEF80
	58	74539-77	PIN, single socket	80 to * - FX, FXS, FXEF, FXS80, FXEF80


NOTE: Asterisk (*) indicates part is used for latest model year shown on cover.





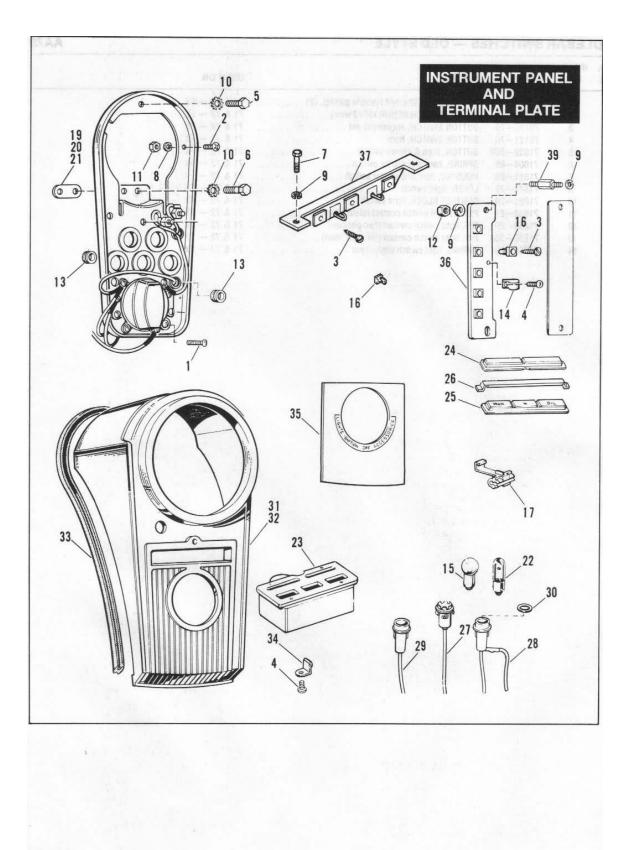
HANDLEBAR SWITCHES — NEW STYLE

PRICE	INDEX NO.	PART NO.	NAME	USED ON
	1	2695W	SCREW, No. 10-24 x 1-1/8 Pozidriv fil. hd. (8)	73 to * - FX, FXS, FXEF, FXS-80, FXEF-80
1	2	2803W	SCREW, No. 6-32 x 1 Phillips hd. (2)	73 to * - FX, FXS, FXEF, FXS-80, FXEF-80
1	3	2804W	SCREW, No. 6-32 x 1/2 Phillips hd. (2)	73 to * - FX, FXS, FXEF, FXS-80, FXEF-80
	4	6220W	WASHER 1/4 x 7/16 x 1/32 (2)	73 to * - FX, FXS, FXEF, FXS-80, FXEF-80
	5	27751-69P	RUBBER CAP, front stoplight switch	72 to * - FX, FXS, FXEF, FXS-80, FXEF-80
	6	46901-73	LABEL, dimmer switch	73 & 74 - FX
	7	46901-75	LABEL, lights	75 to 78 - FX, FXS
	8	46902-73	LABEL, engine stop switch	73 & 74 - FX
			LABEL, engine stop	75 to 78 - FX FXS
	9	46902-75	LABEL, start	75 to 78 - FX FXS
	10	46903-75	LABEL, start	
	11	46904-75		75 to 78 - FY FYS
	12	46905-75		75 to 78 - EY EYS
	13	46906-75	LABEL, horn	70 to * EV EVE EVE EVE 00 EVE 00
	14	46907-77	LABEL, engine stop	79 10 - FX, FXS, FXEF, FXS-00, FXEF-00
	15	46908-77	LABEL, start	79 to * - FX, FXS, FXEF, FXS-80, FXEF-80
	16	46909-77	LABEL, turn — R	79 to * - FX, FXS, FXEF, FXS-80, FXEF-80
	17	46910-77	LABEL, turn — L	79 to * - FX, FXS, FXEF, FXS-80, FXEF-80
	18	46911-77	LABEL, horn	79 to * - FX, FXS, FXEF, FXS-80, FXEF-80
	19	46912-77	LABEL, lights	79 to * - FX, FXS, FXEF, FXS-80, FXEF-80
		69537-77	WIRING HARNESS, right handlebar switch	77 to 79 - FXS, FXS-80
		69538-77	WIRING HARNESS, left handlebar switch	77 to 79 - FXS, FXS-80
	20	70044-77	SWITCH ASSEMBLY, complete - left handlebar	
	20		(w/dir.)	77 & 78 - FXS
	21	70052-73A	SWITCH ASSEMBLY, complete — right handlebar (w/dir.) (elect. start)	
	22	70055-77	(w/dir.) (elect. start) SWITCH ASSEMBLY, complete — right handlebar (w/dir.) (elect. start)	
			(w/dir.) (elect. start)	70 % 74 EV
	23	70064—73 70066—73A	WIRING HARNESS, left handlebar switch	
	24	70067-73A	(w/dir.) SWITCH ASSEMBLY, complete — left handlebar	
		70078-75	(w/dir.)	Late 73 to 78 — FX 75 to 78 — FX
			WIRING HARNESS, left handlebar switch	75 to 78 - FX
	25	70079—75 70122—73	SWITCH ASSEMBLY, complete - right handlebar	
			(w/o dir.)	Early 73 - FX
		70166-79	WIRING HARNESS, right handlebar switch	
				80 to * - FXS, FXS-80
		70170-79	WIRING HARNESS, left handlebar switch	
				80 to * - FXS, FXS-80
	26	70176-73 70182-79	WIRING HARNESS, right handlebar switch (w/dir.) SWITCH ASSEMBLY, complete — left handlebar	
			(black) (w/dir.)	79 to * - FX, FXEF, FXEF-80
	27	70234—79	SWITCH ASSEMBLY, complete — right handlebar (black) (w/dir.)	
	28	70240-79	SWITCH ASSEMBLY, complete — right handlebar (w/dir.)	
	00	70041 70	SWITCH ASSEMBLY, complete — left handlebar	10 10 1110, 1110 00
	29	70241-79		79 to * - FXS, FXS-80
			(w/dir.)	
	30	71483-72	ROCKER SWITCH (2)	THE THE THE THE THE AD THET OD
	31	71484-72	BUTTON SWITCHES (4)	73 to * - FX, FXS, FXEF, FXS-80, FXEF-80
	32	71519—75	HOUSING, handlebar switches (vertical rocker switch) (black) (2)	79 to * - FX, FXS, FXEF, FXS-80, FXEF-80
	33	71533-72	RETAINER, button switches (2)	73 to * - FX, FXS, FXEF, FXS-80, FXEF-80
	34	71534-72	BUTTON CAP, switch — short (2)	
	35	71535-72	BUTTON CAP, switch — long (2)	
	36	71539-73B	HOUSING, handlebar switches (vertical rocker switch) (polished) (2)	
		74540 75		75 to * - FX, FXS, FXEF, FXS-80, FXEF-80
	37	71546-75	ROCKER SWITCH (HI – LOW)	
	38	71547-75	ROCKER SWITCH (RUN — OFF)	
	39 40	71559—73 72001—69B	PLUG, handlebar switch hole STOPLIGHT SWITCH, front brake	



HANDLEBAR SWITCHES — OLD STYLE

1 2594 SCREW, No. 8-32 x 1/4 Pozidifv pan hd. (2) 71 & 72 - FX 2 70059-66 BUTTON SWITCH REPARKIT (2 wire) 71 & 72 - FX 3 70120-70 BUTTON SWITCH, engine cut-out 71 & 72 - FX 5 71802-26 S BUTTON, SWITCH, engine cut-out 71 & 72 - FX 7 71472-26 BUTTON, SWITCH, engine cut-out 71 & 72 - FX 7 71872-2 FX 71872-2 FX 7 71872-2 FX 718172-72 FX 7 71872-2 FX 718172-72 FX 7 71872-72 FX 718172-72 FX 7 718172-72 FX 71872-72 FX 7 718172-72 FX 71872-72 FX 7 718172-72 FX 71872-72 FX 7 71872-72 FX 71872-72 FX 7 718572-72 FX 71872-72 FX 7 71872-72 FX 71872-72 FX 7 718572-72 FX 71872-72 FX 7 718572-72 FX 71872-72 FX 7 71872-72 FX 71872-72 FX 7 71872-72 FX 71872-72 FX 7 71872-72 FX 71872-72 FX 7	RETAIL	INDEX NO.	PART NO.	NAME		USED ON	
		2 3 4 5 6 7 8 10 11 12 13	70059-66 70120-70 70121-70 71802-26A 71804-65 71811-26 71843-29 71851-29 71856-61 71859-29 71859-38A	BUTTON SWITCH REF BUTTON SWITCH, en BUTTON SWITCH, ho BUTTON, horn & starl SPRING, horn and sta HOUSING, horn and st LEVER, light switch of CONTACT BLOCK, ligi PLATE, light switch cont PIN, light switch cont	PAIR KIT (2 wire)	$\begin{array}{cccccccccccccccccccccccccccccccccccc$	S. L.
		- 465					

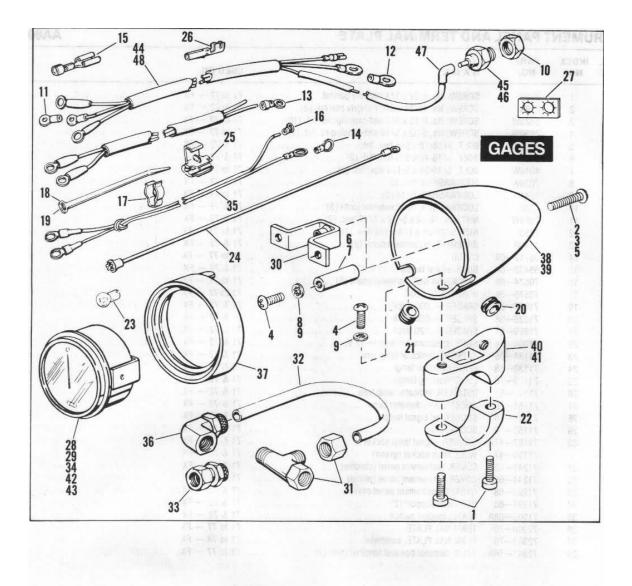




INSTRUMENT PANEL AND TERMINAL PLATE

RETAIL PRICE	INDEX NO.	PART NO.	NAME	USED ON	1ª 2000
	1	2589	SCREW, No. 6-32 x 1/4 Pozidriv pan hd.	71 & 72 — FX	
	2	2598	SCREW, No. 12-24 x 3/8 Pozidriv pan hd. (2)	71 & 72 - FX	
	3	2623W	SCREW, No. 8-15 x 5/8 self-tapping pan hd. (10)	71 to 77 - FX	
	4	2630W	SCREW, No. 8-32 x 5/16 self-tapping rd. hd. (2)		
	5	2882W	BOLT, 5/16-18 x 5/8 hex. hd	71 & 72 - FX	
	6	3987	BOLT, 5/16-18 x 3/4 hex. hd. (2)	71 & 72 - FX	
	7	4014W	BOLT, 5/16-24 x 1-1/4 hex. hd. (2)		
	8	7030W	LOCKWASHER, No. 12.	71 & 72 - FX	
	9	7041	LOCKWASHER, 5/16 (2)	71 to 77 - FX	
	10	7232	LOCKWASHER, 5/16 external tooth (3)	71 & 72 - FX	
	11	7654W	NUT, No. 12-24 x 5/32 x 7/16 hex. (2)	71 & 72 - FX	
	12	7753	NUT, 5/16-24 x 1/4 x 1/2 hex. (2)	71 to 77 - FX	
	13	11430	GROMMET, instrument panel (2)	71 & 72 - FX	
	14	38712-68	CLAMP	71 to 77 - FX	
	15	68462-64	BULB, signal lamps — 12 V. (3)	71 & 72 - FX	
	16	70574-68	EXPANSION NUT, terminal board (5)	71 to 77 - FX	
	17	70576-68	WIRE CONNECTOR		
	19	71027-68	SPACER030 thick		
	20	71028-68	SPACER — .060 thick	71 & 72 - FX	
	21	71029-68	SPACER — . 120 thick		
	22	71090-64	BULB, speedometer lamp — 12 V	71 & 72 - FX	
	23	71134-68	SUPPORT, indicator lamp lens	71 & 72 - FX	
	24	71138-68	LENS, direction lamp	71 & 72 - FX	
	25	71139-70	LENS, warning lamps		
	26	71141-68	RETAINER, indicator lamp lens		
	27	71151-70	SOCKET, speedometer lamp	71 & 72 - FX	
	28	71161-70	SOCKET, oil signal lamp	71 & 72 - FX	
	29	71162-70	SOCKET (4)	71 & 72 - FX	
	30	71182-47A	WASHER, signal lamp socket	71 & 72 - FX	
	~~	71190-47	WIRE, lamp socket (green)	71 & 72 - FX	
	31	71241-68B	COVER, instrument panel (chrome)	71 & 72 - FX	
	32	71244-68B	COVER, instrument panel (prime)	71 & 72 - FX	
	33	71295-68	GASKET, instrument panel cover	71 & 72 - FX	
	34	71297-68	CLIP, lens support (2)	71 & 72 - FX	
	35	71300-68A	PLATE, ignition switch	71 & 72 - FX	
	36	72300-70	TERMINAL PLATE	71 to 77 - FX	
	37	72303-70	TERMINAL PLATE, complete		
	39	72341-56A	STUD, terminal box and terminal plate (2)		

AA80



RETAIL	INDEX NO.	PART NO.	NAME	USED ON
	211	1205	SCREW, No. 10-24 x 3/4 Pozidriv fil. hd. (2)	71 to * - FX, FXS, FXEF, FXS-80, FXEF-80
	2	2591	SCREW, No. 10-32 x 1-3/4 Pozidriv pan hd. (oil)	71 to * - FX, FXS, FXEF, FXS-80, FXEF-80
	3	2659	SCREW, No. 10-24 x 7/8 Pozidriv pan hd. (volt)	
	4	2660	SCREW, No. 10-24 x 3/8 Pozidriv pan hd. (3)	71 to * - FX, FXS, FXEF, FXS-80, FXEF-80
	5	2665	SCREW, No. 10-24 x 5/8 Pozidriv pan hd. (cyl. hd.)	71 to * - FX, FXS, FXEF, FXS-80, FXEF-80
	6	5708	SPACER, voltmeter, oil pressure & temp. (w/o light)	71 to * - FX, FXS, FXEF, FXS-80, FXEF-80
	7	5709	SPACER, voltmeter (w/light) & temp. (w/light)	77 to * - FX, FXS, FXEF, FXS-80, FXEF-80
			WASHER, No. 10 x 1/2 x 3/64 (oil pressure gage)	
	8	6716	LOCKWASHER, No. 10 internal tooth (3)	
	9	7118		71 to * - FX, FXS, FXEF, FXS-80, FXEF-80
	10	7692	NUT, temp gage sending unit.	
	2 11	9857	WIRE TERMINAL, ring type - No. 10 hole - #16-22 wire	19 10 - FA, FAS, FAEF, FAS-00, FAEF-00
	12	9859	WIRE TERMINAL, ring type - 5/16 dia. hole -	
	1		#16-22 wire	79 to * - FX, FXS, FXEF, FXS-80, FXEF-80
	13	9909	WIRE TERMINAL, ring type - 3/16 dia. hole -	No. of the state o
			#10-12 wire	71 to * - FX, FXS, FXEF, FXS-80, FXEF-80
	14	9926	WIRE TERMINAL, ring type - 5/16 dia. hole -	
			#14-16 wire	71 to * - FX, FXS, FXEF, FXS-80, FXEF-80
	15	9931	WIRE TERMINAL, male spade type - #16-20 wire	71 to * - FX, FXS, FXEF, FXS-80, FXEF-80
	16	9932	WIRE TERMINAL, ring type - 3/16 dia. hole -	
			#18-22 wire	71 to 78 - FX, FXS
	17	9976	SPRING CLIP (2)	71 to * - FX, FXS, FXEF, FXS-80, FXEF-80
	18	10006	CABLE STRAP	71 to * - FX, FXS, FXEF, FXS-80, FXEF-80
		10007	CABLE STRAP	75 to * - FX FXS FXFF FXS-80 FXFF-80
	19		GROMMET	71 to * - FX FXS FXFF FXS-80 FXFF-80
	20	11400	GROMMET, oil line	
	21	11405	HANDLEBAR CLAMP	71 to * EV EVE EVE EVE EVE 00 EVEE 00
	22	4503065A	HANDLEBAR GLAMP	71 LU - FA, FAS, FAEF, FAS-00, FAEF-00
	23	68462-64	BULB, gages with light socket	77 10 - FX, FXS, FXEF, FXS-00, FXEF-00
	24	69540-78	SOCKET AND WIRE, new style gages	// to * - FX, FXS, FXEF, FXS-80, FXEF-80
	25	70576-68	CONNECTOR	71 to * - FX, FXS, FXEF, FXS-80, FXEF-80
	26	72038-71	WIRE TERMINAL, socket type	75 to * - FX, FXS, FXEF, FXS-80, FXEF-80
	27	72275-74	CONNECTOR TAB - 2 terminal	75 to * - FX, FXS, FXEF, FXS-80, FXEF-80
		74400-68A	OIL PRESSURE GAGE (WITH LIGHT) KIT	71 to * - FX, FXS, FXEF, FXS-80, FXEF-80
	28	74410-68	OIL PRESSURE GAGE, only	71 to * - FX, FXS, FXEF, FXS-80, FXEF-80
	29	74410-77	OIL PRESSURE GAGE, with light	77 to * - FX, FXS, FXEF, FXS-80, FXEF-80
	30	74414-68	MOUNTING BRACKET, lower	71 to * - FX, FXS, FXEF, FXS-80, FXEF-80
	31	74422-68	TEE, pressure gage	71 to * - FX, FXS, FXEF, FXS-80, FXEF-80
	32	74425-68	HOSE, pressure gage	71 to * - FX, FXS, FXEF, FXS-80, FXEF-80
	33	74427-68	CONNECTOR, pressure gage hose	71 to 79 - FX FXS, FXEF, FXS-80, FXEF-80
	00	74430-70B	VOLTMETER KIT (with light)	71 to * - FX FXS FXFF FXS-80 FXFF-80
	34	74432-70B	VOLTMETER, with light and spacer	71 to * - FX FXS FXFF FXS-80 FXFF-80
		74432-705	CABLE ASSEMBLY, voltmeter	71 to $* - FY$ FYS FYEF FYS-80 FYEF-80
	35		ELBOW, oil pressure gage	77 to * _ EY EYS EYEE EYS-80 EYEE-80
	36	74442-68	ELBOW, on pressure gage	71 to * EV EVE EVE EVE EVE 00 EVEE 00
	37	74472-68	HOUSING RING	71 10 - FX, FX5, FXEF, FX5-00, FXEF-00
	38	74479-68	HOUSING, temperature gage (w/o light)	71 10 - FX, FX5, FXEF, FX5-00, FXEF-00
	39	74480-65	HOUSING, voltmeter, oil pressure & temp. gage (w/light).	/1 to FX, FXS, FXEF, FXS-80, FXEF-80
	40	74484-68	MOUNTING BRACKET, temperature gage (w/o light)	71 to * - FX, FXS, FXEF, FXS-80, FXEF-80
	41	74485—68	MOUNTING BRACKET, voltmeter, oil pressure & temp. gage (w/light)	71 to * - FX, FXS, FXEF, FXS-80, FXEF-80
		75000-69A	CYLINDER HEAD TEMP. GAGE KIT	
	42	75002—69A	TEMPERATURE GAGE, with light sending unit & spacer	71 to * - FX, FXS, FXEF, FXS-80, FXEF-80
	42		TEMPERATURE GAGE, with light	77 to * - FX FXS FXFF FXS-80 FXFF-80
	43	75002-77	CABLE ASSEMBLY, temperature gage — complete	71 to 78 - FY FYS
	44	75003-69		
	45	75005-69	SENDING UNIT, temperature gage	
	46	75005-77	SENDING UNIT, temperature gage with light	
	47	75006-69	DISCONNECT CABLE, only, temperature gage	
	48	75010-79	CABLE ASSEMBLY, temperature gage — complete	79 to * - FX, FXS, FXEF, FXS-80, FXEF-80

NOTE: Asterisk (*) indicates part is used for latest model year shown on cover.

IAA 12	15 3			230
	Town of	18 20 19 CIR	CUIT BR	EAKER
er			AND	10
	The other	A CLO PD/	AKE SWI	TOHES
	M		ANE SWI	ICHES
	w.	BOREW NO. 10-24 x 7/B Pastoriv parties (vern		
A 104 01 201 8 18 24 14	N-	50/1EVF. No. 10-24 x 3/8 Poxidity pair lid. (3)		
4 2	18	CHEW, No. 19-24 x 5/8 Pastory pan ho (nyi, ho	2665	
112	10		2 00%	
$\partial \mathfrak{D}$	10	0/		
2 17 <	P I			
(no. no. / 13. so/ ne. /	0 0	- Taa		O .
and	A D			
10000	.16	2010 6 6		- And
1 100	/			
	21	2-2	-10-	
A Y	24	(O-1		
	13			
	∞ 23			
6X FX 8	- 8T al 17	2. Film 32-81%		
X FXS FXEL FXE-60 FXEF-60				
	71 10 7 - 1			

NOTE: Asterial (1) indicates had to used for latest model your ensues on cause

CIRCUIT BREAKER AND BRAKE SWITCHES

PRICE	INDEX NO.	PART NO.	NAME	USED ON
42	1	2551W	BOLT, 1/4-20 x 1 hex. hd	73 to 77 - FX, FXS
	2	2636W	SCREW, No. 8-32 x 5/16 rd. hd. (2)	73 to 77 - FX, FXS
	3	6220W	WASHER, 1/4 x 7/16 x 1/32	80 to * - FX, FXS, FXEF, FXS-80, FXEF-80
	4	6703	WASHER, 1/4 x 5/8 x 1/16	73 to 77 - FX, FXS
	5	7036	LOCKWASHER, 1/4	73 to 77 - FX, FXS
	6	7069	LOCKWASHER, No. 10 (6)	77 to * - FXS, FXS-80;
				78 to * - FX, FXEF, FXEF-80
	7	7638	NUT, No. 10-32 x 1/8 x 3/8 (6)	73 to * - FX, FXS, FXEF, FXS-80, FXEF-80
	8	7688	NUT. 1/4-20 x 7/32 x 7/16 hex	73 to 77 - FX, FXS
	9	8483	POP RIVET, circuit breaker clip (3)	73 to * - FX, FXS, FXEF, FXS-80, FXEF-80
	10	9952	CLIP, circuit breaker (3)	73 to * - FX, FXS, FXEF, FXS-80, FXEF-80
	11	9931	TERMINAL, brake light switch	71 to * - FX, FXS, FXEF, FXS-80, FXEF-80
	12	10007	CABLE STRAP, switch cable to handlebar (2)	71 to * - FX, FXS, FXEF, FXS-80, FXEF-80
	13	69999-77	CONNECTOR BAR, circuit breaker to battery	77 to * - FXS, FXS-80;
				78 to * - FX, FXEF, FXEF-80
	14	71900-70	STOPLIGHT SWITCH, front - with terminals	71 & 72 — FX
	15	72001-69B	STOPLIGHT SWITCH, front	73 to * - FX, FXS, FXEF, FXS-80, FXEF-80
	16	72005-73A	STOPLIGHT SWITCH, rear	73 to 77 - FX, FXS
	17	72015-39	INSULATOR, rear stoplight switch	73 to 77 - FX, FXS
	18	72023-51	STOPLIGHT SWITCH, rear	71 & 72 — FX;
	10			78 to * - FX, FXS, FXEF, FXS-80, FXEF-80
			Includes:	
	19		9925 WIRE TERMINAL, female flag type - 1/	/4 slot - #16-18 wire (2)
	20		70584-69 INSULATOR, flag terminal (2)	
	21	74589-73	CIRCUIT BREAKER (3)	73 to * - FX, FXS, FXEF, FXS-80, FXEF-80
	22	74594-71	CIRCUIT BREAKER, only	
	23	74598-73	CONNECTOR BAR, ignition and accessory circuit breakers	73 to * - FX, FXS, FXEF, FXS-80, FXEF-80
	24	74599-77	CIRCUIT BREAKER, battery	77 to * - FXS, FXS-80;
	0700			78 to * - FX, FXEF, FXEF-80

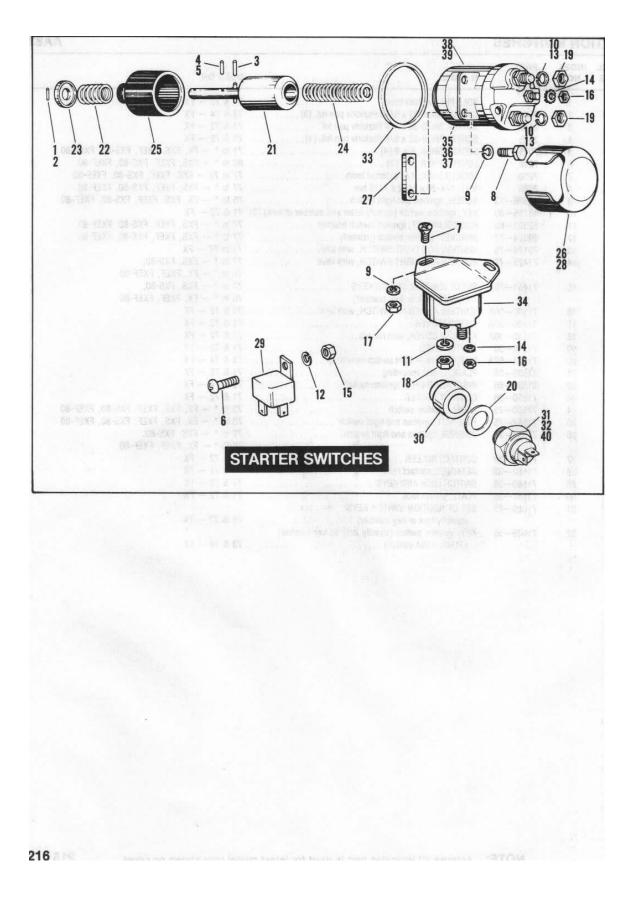
NOTE: Asterisk (*) indicates part is used for latest model year shown on cover.

19 9 C (10) C C € 31 14 TRUTT **IGNITION SWITCHES**

IGNITION SWITCHES

PRICE	INDEX NO.	PART NO.	NAME	USED ON
	128	612	ROLL PIN, keyhole cover	71 & 72 — FX
	2	2585	SCREW, No. 8-32 x 5/16 Pozidriv pan hd. (3)	73 & 74 — FX
	3	2589	SCREW, No. 6-32 x 1/4 Pozidriv pan hd.	
	4	2625	SCREW, No. 8-32 x 5/8 Pozidriv pan hd. (4)	71 & 72 — FX
	5	7015	LOCKWASHER, No. 8 (4)	71 to * - FX, FXS, FXEF, FXS-80, FXEF-80
	6	7036	LOCKWASHER, 1/4 (2)	80 to * - FXS, FXEF, FXS-80, FXEF-80
	7	7230	LOCKWASHER, 1/4 external tooth	77 to 79 - FXS, FXEF, FXS-80, FXEF-80
	8	7688	NUT, 1/4-20 x 7/32 x 7/16 hex	77 to * - FXS, FXEF, FXS-80, FXEF-80
	9	45996-73	SCREW, ignition and light switch	75 to * - FX, FXS, FXEF, FXS-80, FXEF-80
	10	48155-30	KEY, ignition switch (specify letter and number of lock) (2)	71 & 72 — FX
	11	62563-65	RUBBER MOUNT, ignition switch bracket	77 to * - FXS, FXEF, FXS-80, FXEF-80
	12	69024-77	BRACKET, ignition switch (painted)	77 to * - FXS, FXEF, FXS-80, FXEF-80
	13	70124-75	IGNITION AND LIGHT SWITCH, with keys	
	14	71425-77	IGNITION AND LIGHT SWITCH, with keys	77 to * - FXS, FXS-80;
				78 to * - FX, FXEF, FXEF-80
	15	71451-78	SET OF IGNITION SWITCH KEYS	77 to * - FXS, FXS-80;
				78 to * - FX, FXEF, FXEF-80
	16	71500-36A	IGNITION AND LIGHT SWITCH, with lock	71 & 72 — FX
	17	71506-36A	SWITCH COVER	
	18	71510-36A	KEYHOLE COVER, with roll pin	
	19	71516-36	SWITCH BASE	71 & 72 — FX
	20	71524-59A	NUT, ignition — light switch mounting	73 & 74 — FX
	21	71525-36	PLATE, switch mounting	71 & 72 — FX
	22	71530-66	INSULATING DISC, ignition switch	73 & 74 — FX
	23	71550-36	CONTACT HOLDER	
	24	71550-75	LABEL, ignition switch	75 to * - FX, FXS, FXEF, FXS-80, FXEF-80
	25	71552-75	FACE NUT, ignition and light switch	73 to * - FX, FXS, FXEF, FXS-80, FXEF-80
	26	71554-75	WASHER, ignition and light switch	77 to * - FXS, FXS-80;
			and the second se	78 to * - FX, FXEF, FXEF-80
	27	71560-36	CONTACT ROLLER	71 & 72 — FX
	28	71562-36	RETAINER, contact roller	71 & 72 - FX
	29	71580-36	SWITCH LOCK AND KEYS	
	30	71587-36	PLATE, switch lock	71 & 72 — FX
	31	71623-75	SET OF IGNITION SWITCH KEYS	
			(specify lock or key number)	75 to 77 — FX
	32	71626-59	KEY, ignition switch (specify lock or key number)	
			(71500-59A switch)	73 & 74 — FX

NOTE: Asterisk (*) indicates part is used for latest model year shown on cover.




STARTER SWITCHES

RETAIL PRICE	INDEX NO.	PART NO.	NAME	USED ON
1	1	255	PIN, 7/64 dia. x 1/2 lg	71 to 76 — FX
	2	256	ROLL PIN, 7/64 dia. x 1/2 lg.	77 to * - FX, FXS, FXEF, FXS-80, FXEF-80
	3	600	ROLL PIN, 1/8 dia. x 1/2 lg.	71 to * - FX, FXS, FXEF, FXS-80, FXEF-80
	4	613	ROLL PIN, 1/8 dia. x 1-1/4 lg	
	5	614	ROLL PIN, 1/8 dia. x 1 lg	
	6	2592	SCREW, No. 10-24 x 1/2 Pozidriv pan hd	80 to * - FX, FXS, FXEF, FXS-80, FXEF-80
	7	2816	SCREW, 1/4-20 x 1/2 Pozidriv ctsk. hd. (2)	73 to 79 - FX, FXS, FXEF, FXS-80, FXEF-80
	8	3802W	BOLT, 1/4-20 x 7/8 hex. hd. (2)	
	9	7036	LOCKWASHER, 1/4 (4) (2 - 80 & later)	
	10	7038	LOCKWASHER, 3/8 (2)	
	11	7041	LOCKWASHER, 5/16 (2)	
	12	7069	LOCKWASHER, No. 10.	
	13	7130W	LOCKWASHER, 3/8 (2)	
	14	7220	LOCKWASHER, No. 10 external tooth (3) (1 - 80 & later).	
	15	7620W	NUT, No. 10-24 x 1/8 x 3/8 hex.	
	16	7638	NUT, No. 10-32 x 1/8 x 3/8 hex. (3) (1 - 80 & later)	
	17	7688	NUT, 1/4-20 x 1/4 x 1/2 (2)	
	18	7748W	NUT, 5/16-18 x 1/4 x 1/2 hex. (2)	
	19	7783	NUT, 3/8-16 x 5/16 x 9/16 hex. (2)	
	20	25811-11	WASHER, transmission neutral switch (fiber) (as reg'd.)	
	21	31435-65A	PLUNGER ASSEMBLY, solenoid	
	22	31438-65A	OVER-RUN SPRING	
	23	31439-65	RETAINER, over-run spring	
	24	31440-65	RETURN SPRING, plunger	
	25	31441-65	RUBBER BOOT, solenoid plunger	
	26	31444-65A	COVER, solenoid switch (rubber)	
	27	31452-65	SPACER, solenoid mounting	
	28	31475-77	COVER, solenoid switch (black)	
	29	31506-79	STARTER RELAY	
	30	33198-79	BUSHING, neutral switch	late 70 to * _ FY FYS EVER EVER PO
	31	33900-59	TRANSMISSION NEUTRAL SWITCH	
	01	00000-00		FXS-80, FXEF-80
	32	33901-79	TRANSMISSION NEUTRAL SWITCH	Late 79 to * - FX, FXS, FXEF, FXS-80, FXEF-80
	33	60645-65	GASKET, solenoid mounting	
	34	71463-73	STARTER RELAY	
	35	71465-65	TERMINAL STUD KIT, starter solenoid	
	36	71466-65	SOLENOID INNER PLUNGER	
	37	71467-65	COVER GASKET, starter solenoid	
	38	71469-65	STARTER SOLENOID SWITCH	
	39	71473-77	STARTER SOLENOID SWITCH (painted)	
	40	71507-71	TRANSMISSION NEUTRAL SWITCH	

NOTE: Asterisk (*) indicates part is used for latest model year shown on cover.

AA84



VOLTAGE REGULATOR

PRICE	INDEX NO.	PART NO.	NAM	E				and to an	USED ON					
	1 1A 2 3 4 5 6 7 8 9 10 11 11 12 13	2595 2851 3802W 4713W 7036 7118 7145W 7624 7688 10006 71795—63A 74510—75 74533—70A	BOLT, 3 BOLT, 1 BOLT, 3 LOCKW/ LOCKW/ LOCKW/ NUT, NO NUT, 1/ CABLE 3 CLAMP, RECTIFI (chror RECTIFI	No. 10-24 x 1 /8-16 x 7/8 he /4-20 x 7/8 he /8-16 x 3/4 he ASHER, 1/4 (2) ASHER, 3/8 ext 0. 10-24 x 1/4 x 4-20 x 1/4 x 1/ STRAP regulator cable ER AND REGUL ne) ER AND REGUL T, regulator	x. hd. (3) (x. (2) x. hd. (3) . internal tooth c 3/8 hex. (2 hex. (2) ATOR ASSE	Hi-way peg th (8) (3) 4) EMBLY —	ı) 12 V.		80 to * 76 to * 76 to * 77 to 79 71 to 79 76 to * 71 to 79 71 to 79 71 to 75 71 to 75 71 to 75 76 to * 76 to * 76 to * 71 to 75 76 to * 76 to * 77 to 79 77 to 79 71 to 75 71 to 75 71 to 75 76 to * 71 to 75 71 to 75 76 to * 76 to * 71 to 75 76 to * 76	FXS-80 FX, FXS FX, FXS FX, FXS, F2 FX, FX, FXS, FX, FXS, F2 FX, FXS, FX FX FX, FXS,	FXEF (S-80 F, FXI FXEF, F, FXE (S-80 FXEF,	, FXS-80, EF-80 , FXS-80, EF-80 , FXS-80,	FXEF-80 FXEF-80 FXEF-80	1028588 102858 102750 102750 102750 102750 102750
	14	74533-75B	BRACKE	T, regulator (ch	rome) (w/	weld nuts)			76 to * -	FX. FXS.	FXEF.	FXS-80.	FXEF-80	
				11		1325						1.8		
	All al													
	÷.													
				171										

NOTE: Asterisk (*) indicates part is used for latest model year shown on cover. 219

Part No.		Page	Part No.	Page	Part No.	Page	Part No.	Page	Part No.	Page
216	-	61		141	L.	217	2774	37	3425 W	13
255		217	1205	73	2594	137	(* 1. (* 1)	151	3426	179
			1205	91	2294	207		153	3427	1
256		217			DEOE		2002 4		5121	9
334		51	(B-2)-1,82	211	2595	219	2802 W	127		17
COMPLETE A		153	1301	19	2597	61	2803 W	205	2420	
341		15		43	2598	181	2804 W	205		15
358		19		153		209	2805 W	129	3429	2
375		65	1305	19	2607	65	2808	137	3430	15
515		61	1308	19		127	2816	129	3433	9
		91	1369	61	2611 A	43	CORDA TUPITY IN	179	3434	14
		93	1374	153	2612	189	Succession in the	217	3447	3
		95	1601	19	2622	19	2818	57	3450	13
520		81	N FRANKLANN	43	2623 W		2823	113	3451	18.
	18-78 19	1.1.1.1.1.1.1	1608	61	2625	129	I LITTL I LITTLE AND AND A	115	3453	8
534		3	1719 W	61	2025	215	a customer at	117	3455	17:
724		61	1117 1	197	2628	19		119	3458	3
			1746 1		2020		2020	117	3473	4
		165	1764 W	61		79	2830		3491	19
600		217	1765 W	61	2630 W		2851	133		
603		41	1766 W	61		209		219	3566 W	4
612		215	1767 W	61			2853	103	3570	4
613		217	1772 W	61	2636 W		2871 W	125		4
614		217	1783	75	2646	43		171	3680	8
615		43	1864 B	65	2652	81		185		8
		47	2061 W	159		85	2872 W	23		10
620		43	2073 W	163		95		51		10
		47		191		41		57	3685	10
623		43	2150	153	2659	43		65	3720	14
025		47	2216 W	41	2057	195		65	3728	12
			2272	147				153	5.20	12
1.75		61				211	2879 W	65		17
625		61	2333 W	65		11	2019 W			19
650		57	2337 W	153		91		109	3730	
653		19	2348	131		107		125		3
657		19	2356	153		137		133	3765	3
700		15	2401	195		211	2881 W	57	3767 B	3
		23	2402 W	29	2664	55	2882 W	147	- and a state	12
701	A	55		39		65		209	3769	100
		65	2551 W	51		79	2887 W	137	3770	
704		15		61		81		171	3778	13
		163		65		89		181	3781	10
707		65		65		211	2889	123	51000000000000000000000000000000000000	10
720		15		153		169	2007	123		12
								193		5
902		19		213		181	2005 1	195	Sector Manager Heads and the	5
903		19	2554	43		53	3005 W		5002 M	
		153	2585	73			3201 W	169		21
		157		185				171		21
905		19		191		205	e	173	3825	3
906		3		215	2698	193		175	TIPPO APPENDIA MAT	13
930		25	2587	195	2725	143		177		13
103732.77A		29	2589	209		145		197	3842	4
		31		215		145	1 22 - 1 2 2 - C	137		4
		35	2591	211		143	and the second	29		10
1000		127	2592	91		145		141		7
			2372					137		14
1047		43		99				167		17
1000		47		181				37		14
1203		29		191	2758	39	3413	51	5755 W	14

Part No.	Page	Part No.	Page	Part No.	Page	Part No.	Page	Part No.	Page
121	145		119	4806	15	6314 W	125	43	13
	167	4380 W	147	5403 B	151	6316 HW	3	181	14
3956	95	4391	79	5423	147	6316 W	35	6702	
	179		125	5430 W	23	1151	55	1815	1
	191		175	5707	179		65	101	2
3958	135		191	5708	211		129	103	3
3960 W	133	4401 W	15	5709	211	173	179	107	3
	157		95	5761	171	6324 W	121	109	3
3974 HW	15		125	65	177	0324 4	123	137	3
	121		177	5762	177		123	1881	3
	125	4410	191	5890	93		153	1951	11
	129	4411	55	5905	125		157	181 70	11
	139	1881	113	5915 B	137		169	209	
	147		115	5926 B	147	4207 0		44	12
	163		117	5940		6327 B	157	198	12
3987	37		119	5942 B	171	6332 B	157	lie	12
5701	39		123	2742 D	123	6333	143		13
	209		131	FOCO U	147	1.001	145		13
3991	147		177	5960 W	135	6334	125		14
3993	57	6612		5982 W	95	6341 B	151	40	14
3996		4412	177	5005 W	173	6375 B	61		14
3770	123	4414	137	5983 W	95	6377	23		15
	123	4415	171	5988	157	6379 W	135		16
	123		173	6001	3		137		16
	123		175	6002	3		181		17
	125	4420	95	ALL ALLA	55	6368 HB	153	6703	2
	143	4422 B	75	219 10	65	6393	195		5.
1 1 1 2 2	145	4432 W	15	6006	43	6400 HB	15		5
	167	4434 W	93	6046	37		65		15
4012	133		95	6095	37	6409	61		15
4014 W	125		123	6107 B	147	6416	3		19
	147		125		179		147		21
	169	187 70	169	6156	95	6443 HW	71	6716	4
	175	4435 W	15	6160 P	157	6448 HB	95	191	5
	177		169	6182 W	191	6466 W	3		9
	209	4440 W	125	6189 W	47	6469 HW	3		18
4017	153	4710	173		193	6473 HB	119		19
4021	153	4713 W	61	6192	19	6495 HW	3	217	21
4081	131		93		43	6497 HW	3	6718	8
4083 W	157		95		181	01101	43	0110	8
4084 W	175		125	6197	195		49		13
4086	171		219	6218 W	119	6506	11		13
4319	99	4716 W	55	6220 W	61	6516 HW	3	19A 1	13
651	121		109		93	0.510 111	43	6750	5
4336 W	55	817	147		95	175	49	0150	6
	121				131	6522 HB	3	6752	5
	137	4721	131		179	6581	23	0152	61
4337 W	61	1915	133		205	6653	101		
15%	121		133		213	0000	101	6762 B	61
				6228 W	191			0102 B	101
		4724	89	6229 W	95		107		181
4362		4725	157	6230	89	6655	107		187
4371 W		4726	3	6235				6768	18
IE IE	115	4120	and the second se		131	6700 B		6774	15
				6242 W	19	6701		6804	157
125		217	49	4252 11	163			6811 W	79
	119		119	6253 W	129		89	6910 W	135

Part No.	Page	Part No.	Page	Part No.	Page	Part No.	Page	Part No.	Pag
6969	43	1.4.5.1	1331	1. 1.F.I	133	1.199.14	217	7643 W	12
7015	181		133		133	7229 W	129	7651	14
1015	197		147		137		179		14
	215		157		185		189	7654 W	14
7022	101		169	7069	23		191		14
1022	103		171	1007	43	7230	37		18
	103	8.24	173		49		61		20
		64.1	175		53		191	7676	5
	109	121	177		65		215		13
7030 W	137	1520	193		91	7232	147		15
	143	1231	217		99	1232	209	A. 1. 1. 1. 1.	15
	145	7039	3		137	7242	99	an lat i	17
	181	1039	71		181	7501	189	1000	19
	209	169			191	7504	25	7680 W	14
7036	23	1976	81			7507	133	7683	3
	39	1526	91		195		125	1005	4
	51	143	109		213	7508		1.11	4
	53	341	125	18-91	217	7509	3	7404	14
	57	7041	15	7115	47	131 55	55	7684	14
	61	1487	37	95 63	73		65	7688	
	65	19.6	39	123 64	185	7513	125	- 名目を告	12
	65	12.2	43	5 38 M	195	7514	179	143 44	12
	65	1.85.1	49	7118	43	7517	181	1251.44	15
	127	7.83	61	=	53	7518	181	1651-	16
	129	181	79		107	7519	181	18.84	17
	129	1 221	93	14 18	211	7572 W	131	WW LES L	18
	131		95	a se	219	7608	37	AN REFE	18
	147	1881	113	7124	61	15 61	39	44.1845	19
	151	A DI	115	7127	37	12450	181	A Pat	21
	151	100	117		39	and have	191	162.10	21
	163	10	121		157	A DECT	195	1.25.1	21
	179		125	7130 W	61	1000	197		21
		Contraction of the	133	1150 1	217	7614	187		14
	181	10 119	139	7136	75	7620 W	25	Construction and Construction	15
53	191	95	143	1150	109	1020	29		21
	197		145	NO TET	109	101501	31		15
	213		147	19 24	109	13 X 11	53		3
195	215			71/5 1	81	100.1	61		3
	217		157			10 10	79		-
	219		163		85		81		ġ
7038	37		167		101		89		12
	39	198	167		107				12
	43	1111	169		109		91		
	49		171		125		137		12
	55	43 64	173		133		181		1
	61		175		181		217		12
	65		177	「キャーてきし	219		53		1
	75		179	7149	187	131.1	195		10
	91		185	7220	53		219		1
	93		193		55	7633	131		19
	95		197		79	7634	23		8
181	99	0.5	209		81	The second se	39	7736	12
	101		217		89		43		10
			181		129		49		
	109	The second se	193		137		195		
157	121		105		185		213		1
51	123		131		195		217	State State State	12
135	131	7068	191		170	10 10 1 1 1 1 1 1 1 1 1 1 1 1 1 1 1 1 1		1 1 1 1 1 1	

Part No.	Page	Part No.	Page	Part No.	Page	Part No	•	Page	Part No.	P	age
61 D	169	5 V 3 &	133	13 3.	135	9175	A	11	9925		20
7742	131	51 73	133	8095 A	99	and Cartolic Advances of the	A	11			21
7744	- 39	7783	93	8103	37	and the second	A	11			20
131 13	61	51 7 8	95	8115 B	43	9180		11			21
	91	51 11	157	DA SEA	49	9181		11			04
	93	574 272	217	8125	197	9182		11			20
	95	7787	123	8126	163	9183		11			21
	143	10	123	8133 W	129	9184					
	145	7800 W	61	0100 4	147			11			21
7748 W	113	1000 1	65	8227	71	9185		11	9932		20
1110 4	115	D NT	73	8241		9186	2	11	0000		21
	117	1. 15-0	91		55	9220	A	15			20
	137			8475	89	9221	A	15			20
			95	8483	147	9222	A	15	9946		165
	171		121		213	9223	A	15	n her o		16
	181	1. 1. 1. 1. 1. 1. 1. 1. 1. 1. 1. 1. 1. 1	123	8519	185	9224	A	15	12 3 5		16
	193	18 613	131	8532	75	9225	A	15			16
	197	2 P	147	8692	193	9260		137	9951		121
	217	R	169	8699	19	94.41	A	11	151		163
7753	3	S 문 U문	171		43	9442	A	11	9952		147
	15	· 8 · -3 ·	173	8860	55	9443	A	11			185
	43	9.4	175	8866	23	9444	A	11	52		191
E1: 03	49	. e. A.s.e.	177	8905	65	9445	Â	11	1.17.0		193
	55	7805 P	131	9009	105	9446	Ā	11	103		213
	65	7813	101	9020	65	9450	1.1		9955		
	95	1015	103	9028	15	124200-217	A	11			169
	121	7825	3	1020	15		Α	71	9957		39
	125	1025	43	9033		9851		61	6		137
	139				121			95			201
			49	9040	153			121	9961		195
	147		75	9052	101	9857		43	9965	W	19
	157		107		103			187	115		43
	163	7837 W	71		107			201	516		191
	167		75		109			211	1.69		201
ET 1 01	169		109		109	9858		201	9969		37
	175		109		109	9859		201	110-		39
	177		109	9058	15			211	9976	19.6	191
	179		125		19	9862		201	in et		211
	193	7843	81	9061	153	9866		201	9979	1.1	15
	209		85	9062	51	9868		201	rear		37
7763 W	37	7845	185	9063	51	9875		201	9981	1.0	191
	39		37		153	0000		43	9982		137
7768 W			39	9084	65	3300					195
	15		3		65	0001			and the second		
70 15	89	7872			65	9901		201			201
	123		125	9101 A	11	9902		129			163
	123							193		1.4	157
		7880		9102 A	11	12					99
	125	138 13			11	9903					163
	135	ET 1884				9904		201			191
	153	7911			- 11	9905			10006		43
7776 W		El Baan		9106 A	- 11	9909		201	201		95
91 81		7977			61			211		01	163
	81	7980			-0.11	9913		201	391.5		165
	85		121	9171 A	11	9914		201	6133		167
	101	7986	107	9172 A	11	9918		129			167
	107	1.6.1 . 407.		9173 A	11			201			167
	131	7993						201	E		191
		11 50 5 50				1123		201	1 1 1 1 1 1 1 1 1 1 1 1 1 1 1 1 1 1 1		1

Part No.	Page	Part No.	Page	Part No.	Page	Part No.	Page	Part No.	Page
105	19	111137	79	17360-66		18185-48	7		1
	203		95	17375-66	5	18186-51	7	22588-78	5 1
		11400	14.74	17428-57		18187-51	7	22735-32	1
	Autor to reach the	11405		17448-57	5	18193-51	7	22760-734	A 1
0007		11410		17448-714	5	18194-51	7	22762-73	1.
		11411	1.23112-29212-1	17449-77		18201-57A	224	23741-55	1
		11430		17452-66		18202-57A		23906-73	1
0010				17506-66		18221-36	9	23906-74	1
10012		111431			5	18222-48	9	23906-78	-
10014		7 12010		17508-66		18222-79	9	25500 10	1
		3 1 2 0 1 4		17516-776			-22.54	22010-72	1
10020		7 12018		17517-776		18228-36	9	23919-72	
		3 1 2 0 2 2		17518-80		18522-53A		23922-78	1
	16	712026 A		17519-80		18534-29A		23924-78	1
10025		7 16086-80		17540-69		18556-57	9	23940-41	
11000	7	1 16093-80	3	17550-80		18570-38	9	23961-41	1
11002	1	16096-80	3	17552-80	5	18600-66B	9	23966-54	A 1
	2	3 16175-78	3	17611-66/	4 5	18600-76	9	23985-12	1
11007		516485-668		17904-66		18602-80	9	23985-18	1
11012		5 16485-741		17920-53		18603-80	9	23985-54	1
11015		916492-668		17935-79	-	18610-668			1
11016	5			Control and a life the life of		18610-76	9	23985-56	1
11010		1 16494-78		17938-79		18633-48A		24001-70	
11007				17945-36		18634-48A		A REAL PROPERTY AND A REAL	1
11027	10					18660-53	9	A PART OF PROPERTY AND A PART OF	1
		916495-78		17947-36				Contraction of the Contract of Contraction	7
	10			17950-66		22141-55B		24003-55	
		9 16550-77		17955-36		22141-74A		24006-58	1
11031		5 16550-78		17955-48		22143-550			1
		1 16602-30		18011-78		22143-744		24006-80	1
11035	10	5 16697-79	5	18021-78		22144-550			1
11036	5	7 16700-660	C 5	18055-66		22144-744			1
	6	1 16702-661	3 5	18056-66	3 7	22145-550	. 11	24023-36	1
	6	3 16725-66	A 5	18057-66	7	22145-744	11	24023-54	1
		3 16770-66		18072-80	7	22146-550	11	24032-70	1
		1 16776-63		18075-80		22146-744		LEAS	7
11039		1 16777-63	5	the second to be card	7			24033-70	1
11040		716814-77		18078-80	7				7
11040		116830-54		18082-60	7			CLEAR CROSS IN SALES	1
		916831-30		18083-80	7			a desta de la companya de la	7
11048			5			22149-550			
11063		916836-78		18086-80		and the second			7
11065	11			18087-80		22149-74		The second se	
11084		1 16837-78		18089-80		22191-78		24036-70	1
11096	7			18105-79		22192-78	11		7
1631	7	1 16838-78	3	18110-79		22194-78		24037-70	1
11101		3	5	18111-79		22196-78			7
80.	5	1 16852-67	5	18112-79	7	22325-556		24040-78	1
11105	1	916864-48	5	18113-79	7	22327-55		24041-78	1
1.0	2	316865-52	5	18114-79	0.7	22328-556	3 13	24042-78	1
		917029-66		18115-79		22329-55		24043-78	1
35	16			18116-79		22330-551		24044-78	
June Description		717034-48		18165-49		22331-55		24045-78	1
11110		917034-80		1 3 4 1 2 4 1 5 4 4 4 4 4 4 4 4 4 4 4 4 4 4 4 4 4		22334-78		24046-78	î
				18166-49				24281-41	
11115		517100-80		18167-49		22335-78			
11125	15	317101-80		18170-49		22336-78		24281-74	
11132		317110-80		18181-48		22337-78		24290-74	
11133		317111-80	5	18182-48	7	22581-32	13	24294-74	1

Part No.	Page	Part No.	Page	Part No.	Page	Part No.	Page	Part No.	Page
24298-36	13	25258-80	19	26239-77		27164-71	35	185 81-	31
24302-36	13	4913	19	26246-684	23	27271-71	35	27361-76	25
24334-36	13	25260-78	19	26247-78		27272-71	35	195 97-	31
24335-36	13	- Ref -	37	26248-78		27272-74	35	27362-76	25
24345-36A	13	25262-80	19	26251-78		27281-71A		185 35-	31
24356-36A			19	26258-688		27282-71		27364-76	31
24366-51	13	25313-50		26265-684		27304-76	25		25
24366-71	13	25313-73		26315-684		-27 52	31		31
24367-71	13	25313-77A		26317-684		27305-76	31	27367-76	25
24385-40B				26326-624		27306-76	25	21501 10	31
24386-40B				26327-68	23	21500 10		27368-76	25
24387-40B				26328-74	1.	27307-76	25	21500 10	31
24388-40B			21		23		31	27369-76	25
24389-408	13	25321-79	21			27308-76	25	21509 10	33
24390-40B			21		21	21000 10		27371-76	25
24391-40B			21		10,25	27309-76	25	21511 10	33
24490-36	15	25325-79	21	10.21	23	21007 10		27373-76	25
	121	25326-79	21	26348-15		27310-76	31	21313 10	33
24519-70	15	25327-79	21	20010 10		27311-76		27379-76	33
24519-738	15	25328-79	21	I P Care	23	21511 10		27385-76	25
24524-77B	15		153	26348-36		27312-76	31	21305-10	33
24582-77	19			26349-54		27313-76		27389-71	35
24599-58A	15	25416-70		26349-73	21	21313 10		27395-76A	
24600-58A	15			26362-36		27314-76		27396-71	33
24601-58A	15			26363-36	23	21514-10		27403-71	35
24602-58	15			26374-54		27315-76		27404-71	35
24608-54	15	25523-70		26377-68		27319-76		27416-76	35
24641-36	19	25523-77	21			27320-76			33
24650-58	15	25550-36	21	20370 00	23	21520-10		27417-76	33
24651-58	15	25550-57	21	26400-54		27321-76		27418-76	33
24652-58	15	25551-36	21	26551-390		21521-10		27419-76	33
24653-58	15	25552-36	21	27006-76		27322-76		27420-76	33
24654-58	15	25553-36	21	27021-71A	25	21522-10		27459-74	35
24655-58	15	25554-36	21	LIVEI IIA		27326-71		27466-78A 27468-78A	25
24692-54	95	25555-36	21			27328-76			25
24692-58	15		21	27021-78	25	21520 10		27468-80A	25
24703-54	19		21		in the second	27333-76		27472-79	25
24791-36	15	25558-79	21	27045-78	25	21555-10		27472-80A	25
24805-30	15		21	21045-10		27335-76		27473-78	29
24809-30		25581-70		27046-78	25	21555-10		27474-78	29
24811-59A		25582-54		21040 10		27336-76			29
CTOIL JIM		25582-73	21	27060-55				27476-78	29
24815-40		25715-47	57			27338-76			29
24818-52		25715-71	95		35			27478-78	29
24010-52		25811-11		27062-78		77220-74		27479-78	29
24820-78	31	29011-11		27063-57				27480-78	
	Contraction of the second	26199-77A				27340-76		27481-78	29
24921-77		26200-68B	23 23			27342-71			29
24981-70				27063-00					29
24982-70		26200-73B 26206-73		27063-80 27077-78	1 1 1 1 1 1 1 1 1 1 1 1 1 1 1 1 1 1 1			27484-78	
25216-73A				27095-78		27348-77		27485-78	29
25225-70A		26207-73		27132-71		27355-76		27486-78	29
		26227-58				27356-76			29
25255-77A		26231-78		27154-78		27358-76		27488-78	29
25256-80		26232-68		27155-72B		7359-76			29
25257-80	19	26234-73A	23	27155-76A	310	27360-76	25	27490-78	29

Part No.	Page	Part No.	Page	Part No.	Page	Part No.	Page	Part No.	Page
27491-78	29	27897-78	27	29965-70	41	31800-78	43	32602-78	4!
27492-78		29018-71A	39	29965-75	41	SVI .	49	32604-78	45
27493-78		29020-71		29988-73	41	31980-65B	43	32605-70	45
27494-78		29024-77		30013-71	173	N.C.	49		4
27495-78		29036-66		31435-65A		31981-65B	43	32608-70	21
27496-78		29036-72		31438-65A		01	49	SI AND	4
27497-78	29	27030 12		31439-65		31991-74A		32609-78	49
27594-76		29054-77		31440-65		32000-37A		32610-78	4
27612-71		29054-78		31441-65	217	SLOOD SIA		32618-704	
27613-71		29057-78		31443-65A		32301-47A		32629-70	4
				31444-65A		32301-60	49	SECEN IV	4
27614-71		29058-77			51	52501 00		32661-70	4
27618-71	35			31445-65		32303-47A		52001-10	40
27619-71	35			31452-65					4
27620-71	35			31465-65	51			22660-67	4
27621-71		29061-78		31475-77	217			32669-47	
27622-71		29064-78		31478-65A		32309-69	1000	32670-70	4
27623-71		29071-79	37			32310-77	49	32726-304	
27630-71		29084-73		31482-70	51		49		49
27631-71	35	sies of a	-	31485-65	51	32310-78	43		4
27641-71		29086-73	39	31493-67	51	32312-77	21-24	33014-746	
27642-71		29086-75		31502-65	500-50 SEC	32312-78		33016-794	
27645-71	35	29113-78		31503-70	51	32342-58	and the second se	33020-794	
27646-71	35	29113-79	37	31506-79	217		49	33031-65	6
27651-75	35	29114-78	37	31530-65A		32353-77		33048-72	13.
27652-75	35	29114-79	37	31531-69	51	32354-77	49	33052-71	5
27653-75	35	29144-77	39	31565-67	53	32400-80	43	33055-784	5
27654-75		29205-69	39	31568-67	53	32401-80	43	33057-72	55
27655-75		29205-76		31570-73	53	32412-80	43	33057-77	5
27656-75		29206-78		31572-73	51	32503-77	21	33061-77	5
27659-71		29212-71		31572-79	51		43	33068-54	5
27663-71		29214-67A			65			33074-77	5
27664-71	35		39		65			33076-37	5
27665-71		29214-71		31575-73		32505-78		33080-36	5
27666-71		29215-78		31576-73		32508-77	21		5
27686-71		29216-72		31577-73	5.07	32511-78	21		6
27725-71		29219-78		31578-73	53		43	33085-36	5
27737-71		29221-73		31579-73		32511-80		33085-74	5
27748-71		29239-78		31580-73	53	and an experimental and the second seco		33086-74	5
						32513-77	21		
27750-72		29250-78	21	31581-73				33150-59	
27751-69					53			33152-59	
21162-111	1 35	29252-78	31	31503-13					5
						32535-48		33160-77	
27882-78				31585-73		32542-70A		Carlotter and designed	6
		29253-78		31586-73		32577-70		33163-65	
27884-78				31607-64		32584-71		33165-79	
		29255-78		and the second se	198	32588-70A		33166-79	
		29256-79		31609-654		32591-70			
27887-78			39			32591-80		33171-79	
		29257-79						33172-79	5
		29270-78				32598-78			
		29272-78			49	32601-78			5
27891-78		29299-78			49	153 231		33178-63	5
		29954-71			43	ES 181-	47	33180-77	5
		29957-70				32601-80	21	33185-79	5
		29957-75				ES AET-			5
-10/0 10					2.00	and the second se	and the second	enconcentration and the second second	

Part No.	Page	Part No.	Page	Part No.	Page	Part No.	Page	Part No.	Page
33188-79	57	33901-79	57	34518-79	57	35171-37	67	36045-76	6
33189-63	55	917.9	217	34525-54	63	35175-38	67	36046-36	69
	131	33960-36A	61	34551-52		35203-36	67		69
	133	33960-74	61	34552-52	63		75		69
33196-79	57	34006-74	61	34555-52	63	35211-36	67		7
33197-79	57	34019-73		34555-74	63	the second se	75	A CONTRACTOR OF	7
33198-79	57	34020-79		34560-52	63	35212-73	67		73
	217	34031-41		34564-71	63		75	37070-39A	
33199-79	57	34036-36		34564-74		35212-80	67	185 80-	007
33201-79	57	100 000 -		34565-52	63		75	37074-38A	50 71
33204-79	57	34036-80		34574-74		35216-36		37077-68	71
33213-31	55	150 55-		34574-79	63		75		71
33215-30	55	34040-52		34603-71		35230-39	67	885 884	71
33217-73	53			34604-71		35231-36		37285-75	71
33258-71	127	34062-52		34609-65		35282-59		37285-75A	71
33268-78	55	54002 52		34611-65		35282-74		37305-70	71
101 41-		34064-52		34614-74		35282-79	67	A state of the sta	71
33277-36A				34652-79		35306-59	67	JIJII IJA	71
101 814	65	34068-52		34655-79		35336-74	59	37312-75	71
33288-37	55	34140-36		34656-79		35337-36	67	51512-15	71
33290-38	55			34658-79		35365-36	67	37357-41	71
	65	54145 10		34659-79		35440-38		37361-41	71
	71	34145-80		34704-78		35606-73	67		69
33291-36	55	54145-00		34706-78		35607-73	67	51450-50	71
	65	34158-36		34708-77		35614-65	67	37496-65	71
	71	54150-50		34708-78		35614-76		37503-41	71
33295-36		34159=36		34708-79	67	35614-80			
55275 50	65	34139-30		34711-78		35630-36		37523-15 37549-41	71 71
33298-65	33	34165-36		34711-79		35635-69	10		
		34168-39		34711-80		35665-36		37550-41B	71
	55	34168-52		34720-56				37566-58	71
	65	34175-36		34723-47		35665-36A		37567-41A	71
33299-65				34724-36		35700-69 35700-73		37574-44	71
33350-36	55	54119-55		34799-65				37576-41	71
33353-36	65	34180-33		34799-74/		35716-76		37581-47	71
33353-78	65	54100-33		34803-59		35717-74		37583-41	71
33355-36		34182-76		34824-36		35751-36		37585-41	71
33358-36		34184-79		34824-79		35751-79	67	37702-70A	71
33381-39	55	34186-76		34825-77	62	35765-36	69	27741 47	75
33390-26						35789-36		37741-67	69
33391-36		34428-52		34840-77 35039-70/		35791-36		37850-68	71
33393-50	55	34435-52		35046-36		35810-36		37871-41	71
33396-39	55	34447-52		35050-40		35811-36		37930-68	71
33429-39		34447-74		35065-658		35812-36		37975-41	71
33429-80	65	34453-52			101 (101) (101) (101)	35875-36		38010-41	71
33430-50	55	34461-72		35067-77		35876-36		38025-41	71
33438-50	22	34476-72		35070-77		35877-36		38608-68	73
33560-75		34477-53		35070-80		35878-36			73
33630-75		34478-53		35094-65		35879-36			73
		34478-75		35100-36	100000	35882-36	1000		73
33638-70		34482-53		35100-79		35883-36		38618-68	
		34488-52B		35111-36		35884-36		38622-73	
33660-70		34494-74B		35111-80		35915-36	1.	38622-78	147
33851-52		34498-52		35125-37		35917-36		38623-68	
33871-67		34500-52A		35129-36	1000	35920-36	69		197
33900-59	217	34517-79	57	35131-36	67	35961-52	69	38712-68	73

Part No.	Page	Part No.	Page	Part No.	Page	Part No.	Page	Part No.	Page
1-26 69	79	41196-73	107	41806-728	81	42394-65	93	-11-2	109
	81	178 dE-	109	EE6 12-	101	21712		43540-73	107
	85	130 0713	109	-52	107	42396-79		43542-67	107
	89	75	109	152 53	109	42399-72A		43548-73	101
	100.00	41197-73	77	41807-73	81	42399-78	97	43548-74	101
	201	11171 15	107	16.0 P PC+		42399-79	93	-17 ST-	103
		41198-73	81	41807-74		42411-70	97	43549-67	107
39976-658		11170 13	85			42425-71	97	43557-73	8
39990-65	75	1 Ca-	101	41808-63		42425-79	93	43559-73	10
39992-65A			107	and the second se		42435-79	93	-79. 57	109
39993-65	75	All Star	109	120 27-		42436-72	97	-19 52	109
39996-65		41210-55	107	153 25-		42439-72	97	122. 16-	109
39998-65		41400-67	99	150. 150		42440-72		43577-67	10
40007-36A		41425-37		41814-76		42453-80	93		1
40021-79		41470-67	77	11011 10		42455-80		43592-70	10
40025-77		41470-734		2. 2.		42456-80		43600-73	10
	75	41410-134		Lica at -		43001-79		43600-74	10
40026-77			107			43002-70		43600-78	10
40028-150		41470-70	109			43002-10 43006-40A		43601-78	10
		41470-78				43007-404			11
40033-15	75	1105-17	109	Addition of the second second		43018-73	101	43602-78	10
40034-15		41485-67	77			43024-734			11
40052-15		41552-67		41836-63					10
40052-65		41552-73		41837-63		43025-73A			111
40053-15	75			41841-31		43032-404	107	43604-78	11
40053-65		41570-77	121	41040 44		43099-29		43605-78	11
40055-39		41576-36	121		91			43606-78	11
40066-12		41595-67		42257-72	95			43615-74	10
40069-30		41595-73		42257-79		43302-77			10
40070-28	75			42269-30		43306-78		43618-74	10
40091-15		41596-30	99			43307-78			10
40092-15	75		99			43308-78		43624-78	
40093-15	75			42269-70		43311-78	103	43625-78	10
40094-15	75		107			43315-78		43633-74	10
40209-55	75		81		93		103		
40210-55	75			42300-63		43341-78		43634-74	10
40211-55	75	41740-63	5	42303-70A		43434-79	103	10105 74	10
40270-65A				42304-704		43435-79		43635-74	10
40271-654			99	42309-70		43436-79	109		10
40272-654	77	41743-58	99	42311-58		43437-79		43636-52	10
40275-70	77	41744-58		42314-714		43444-79		43740-64	10
40280-70	77	41748-63	99	42318-72		43445-79		43871-52	10
40282-70	77	41749-58	81		93	43461-78		43871-73	10
40299-70	77	ERE OF	89		95	43483-77		43883-77	10
40324-70	0177	41750-63		42319-72	95	43485-75	109		10
40375-70		41761-58	95	42321-71	95	43488-77		43886-52	10
40384-70		41761-78	95	42327-70	95	5		344001-784	
40385-70		41762-58		42328-73		43505-70		544001-788	
40392-70		41764-70		42330-71		43509-73	101	44002-78	8
40968-73		41764-79		42330-72		43509-74	101		8
40981-73		41765-58	9	and the second sec	95	43522-77	103	44004-78	8
40986-74		41766-58		42333-70		43530-35		44004-80	8
41041-77		41768-73		42375-77		43531-35		44005-78	8
41191-74		41769-58		42376-77		43532-73	71	7	8
11171 14		41786-79	Sec.	42388-79	93			44007-80	8
41196-55		41801-63		42389-79	93			A REAL PROPERTY OF A REAL PROPER	8
11170 35	101	41001-05		1					
228									

4008-80		and the second statement of the second statement with the							
4000 00	85	19-80 121	81	SI NIMA		45402-75	113	115	11
4009-80	85		85	45031-65	73		115	12-73- 111	110
	85		85		91	45403-75	113	45788-77	11
4010-80	81		87	45031-72	79	1.1	115	45818-52	11
4011-80	81	44151-77	87		79	C CERTIFICATE CERTIFICATION CARDINE D	113	45821-72	8
1011 00	81		87		91	CI CA-L	115	111 112410	11
4025-70	87		83		73	45405-75		45821-75	8
4025-79	87		85	4000000	91	12102.12	115	24	8
4025-80				45037-73		45406-75	113	111	8
4026-79	87						115	the mare	8
4026-80	87		87	45039-68	73		113	45822-72	8
4032-79	87	deuts and examples and	87	21 -19-51		45407-75		43022 12	11
4089-74		44162-77	87	45044-74		45408-75	113	15022-75	
4098-77		44163-77	87	27510 13		45409-75	113	45822-75	8
4104-721	4 81	44163-80	87	45053-72	79		115	15-75. 11	8
4105-72	81	44164-77	87	45054-72	79	45410-75	113	6-77 11	8
4106-72	81	44164-80	87	45055-72	79	11	115		8
4106-80	81		87		79		113	45830-48	5
	85	AN ARCHIVE STREET		45057-72	79	and the second se	115		6
4107-72	81		85	45059-72		45518-73	83		11
14101-12			87			45519-77	70	45917-73	11
	85	and the second					90	45918-73	11
4108-72	81	State State State State State	87	45063-72	79			45926-73	11
	85	Contraction of the second s	87		1	45521-73		North Annual States of the second states of the sec	
	87		87		27	45521-74	A 79		11
4114-73	81	44195-80	87	R-52 14	33	2.6		45928-73	11
4116-77	87	44197-77	83	al cash	35	45527-73	117		11
4117-77	87		85	45105-77		45532-74	89	45932-73	11
4118-80	85		87		93		119	45933-73	11
1110 00		44271-74	89		97	The second s	113	45974-73	11
4121-77		44272-74		45110-62		a the second	115		11
44121-77							117		11
4121-80		44273-74	89		79	CONTRACTOR STATES OF A STATES		the second second	11
4123-72	81	Contraction of the second s	89			45620-77		a second s	11
4124-72	81		89			45642-77			
		44276-74		45123-77		45643-77			11
	85	44277-74	89	45123-79	79	45644-77			11
	85	44278-74	89	45137-51	91	45657-77			11
4127-72	A 81	44279-74	89		97	45658-77	115	SI BRAR	11
	81		89		93		113	Bar Trail	11
44128-72		44281-74	85		83	A REPERDENCE AND A CONTRACT	115	45983-73	11
44129-73		44283-74	89		85		117	45984-73	11
44127-15		44310-77	79				110	45985-73	11
				and the second se	93			45986-73	11
44132-72		44331-73	83			45736-78		45987-77	11
and an and	8	The second design of the second		45152-78		45738-73	113	45002-72	11
44133-72		44524-51	91				115	45992-73	
		45002-69	91	45159-50	91			45993-73	11
	8	5 45010-73	79	45174-64	91	45739-62	B 119	01 85-0	11
	8	5 45012-72	79	45203-52	91	45751-71	113	3	11
44134-72		45013-72	79	45216-49	9		115	5 45993-74	11
		5 45016-72	79	45218-52	9		117	7 45994-73	1
44135-74		45020-79	79	9	13		110	9	1
		45023-69	9			45756-59		45994-77	
44137-77		3 45024-65				5 45757-49			1
		The state of the second st		45397-80				3 45995-73	
44137-79		New york and the second		45400-75		3 45774-77		145004-73	1
		3 45024-72	7					7 45996-73	
44141-77	8	7 45030-65	A 7.	3 45401-75	113	3 45782-72			11
44146-77	8	101 695-00	0	Ist OR-8		5	115	5	11

Part No.	Pa	ige	Par	tNo	01	Page	Part	No.		Page	Pa	rt No		Page	Par	t No	0.		Page
					-30		500			125	152	429	-80	127	56	11	5-	77	13
45997-7			483	800	-60		5005			125	52	433	-80		561				13
		115				115	5000	51-	36E	125	52	434	-80	127	561	110	5-	77	13
		117					5010	-00	70	125	52	491	-80	127					13
45998-7		117				119				153	52	492	-80	127	561	11	9-	77	13
46001-7					-60	121	5023	35-	63	181	52	496	-80	127	561	22	2-	77	13
46018-7	7	113	483	115	-60	113	5066	58-	35	97	52	499	-80	127					13
	1	115					5080	-00	71B	93	52	512	-78	127					13
46019-7	7	113				117				97	52	538	-72	127					13
		115				119				131	52	572	-77A	127	561				11
46023-7	5	113	483	62	-38	A 113	5080	05-	61P	131	52	574	-77	153				-SE	13
		117				115	5080	- 90	61P	131	52	577	-77	153	561	5	8-	73	13
46024-7	5 :	113					5080			131	52	585	-77	127					13
46025-7	5	113				119	5080	9-1	62P	131	52	587	-80	127	561				13
46026-7	7 1	113	483	65	-48		5088			131	52	588	-80	127				62A	
46027-7	7 1	113	111				5090			131	52	589	-80	127		0	5-	624	13
46028-7		113	111				5090						-80	127	562				14
46201-5		119					5091			131				127					13
46230-7		19	490	16	-721				199	133	52	599	-78	127	562				13
46901-7					-74					133	1 (1) (1) (1) (1) (1) (1) (1) (1) (1) (1			131					14
46901-7		ALC: 2.1			-77		5093			131				131				S	2
46902-7		205	1	6	-1		5093			131				131	-00			UL	13
46902-7		05	490	34	-77	123		38	- 50	133				127					14
46903-7		205	8				5093	-98	52	131				127	562	71	-	31	13
46904-7		1	490	37	-58		5094			131				135	560	75		10	13
46905-7					-58		5094						-71A	135	562	10	-	53	13
46906-7					-77		5097			131				135	562	00		74	14
46907-7					-77		5097			131				135	503	00	,	74	
46908-7					-77		5119			127				135	503	000	Ξ.	74	14
46909-7			491			131			00	127				135	563	11:	2	74	14
46910-7		05		* '	-5	100 L 1 1 1 1	5165	1-	70	127				135	203	1 2 -		10	14
46911-7		05					5202							135					13
46912-7			491	26	-77		5203			129				135					13
47000-71		21		20			5206			129				135	563				14
47013-7		E 192 S 1	491	27	- 77		5206			127				135				74A	
47094-5		21	1 7 1	41			5207			129	27.		-05	137	563	594	+-	14	2
47116-7			491	20	-77		5207			129	545	545	-65	135	= 1 -	~			14
7117-7		31	171	67			5211			129				135	563	95	- (14	20
7311-7		1.1.1.1.1.1	491	20.	. 77		5211			129							-		14
7500-73		10000			-676		5217			127				135 135	563	96	- (14	29
7500-7					-678					127						-		-	14
7510-5					-80		5217 5217			127				135 135	503	91	-	14	29
7513-5		21	471	40	-00					127						~			14
7517-50				10	-67		5217 5217			127				135	204	00)	ACC	
7519-50					-678					127				135	204	01	-	13	13
1019-90	112						5217			127				137	504	10)	23	139
7519-7					-671		5218							201	565	00)	19	14
1019-10					-676		5218			127				137	565	02	-	14	14
					-59/		5218			127				137	565	03	3-0	55	13
			494				5218			127				137	565	05)-	14	14
					-30/		5241						-69A	137	565	06	-	74	14
					-744		5241			127				137					14
	00.	20 C 20 T 20			-74		5241						-74A		565	08	3-	76	14
7554-71			500				5241			127				137	565	20)	77	14
7698-6			500			- Contraction -	5241			127				137	565	75	- 1	26	139
7730-7	/ 1	21	500	36.	-36	125	5242	8-8	30	127	561	06	-74A	137	565	81	- 1	26	139

Part No.	Page	Part No.	Page	Part No.	Page	Part No.	Page	Part No.	Page
56609-52	21	59268-68	195		153	61236-78	- COL - COL - COL		151
9-80-19	45	59269-68	195	60513-71		61241-77		62141-69P	157
57978-63	191	59271-68	195	20日L1、2017年1月3		61249-79		62142-69P	
58001-710	143	59274-68	195	60514-65	153	61260-74	159	62161-75	157
11 11 - 9		59584-73A	147	60516-65A	51	61260-75	159	62162-75	157
58003-71		59650-72	147	60518-65	153	61261-74	159	62504-65B	163
		59650-74	147	60539-80	153	61261-75	159	62534-65	163
58004-71		59672-77	147	60540-65A	153	61262-74	159	62563-65	163
50001 11		59673-77		60547-77	153	61262-75	159	201 1.2-03	179
58017-61		59682-78		60549-70		61263-74	159	Ral	181
58018-61	145	and a first second s	147	Call Edge		61263-75	159	Leos tonl	191
58020-61	145	59688-78	147	60554-65		61264-74	159	201 105	215
58025-61A		59704-77	149	60556-74		61264-75	159	62571-77	161
58026-77		59705-77		60567-65		61265-74	2012/00/10/00	62574-77	16
50020-11		59706-77		60579-74		61265-75		62576-65A	73
58038-61	145			60593-74		61266-74	159		163
58039-61		59928-73		60619-73		61266-75	159	A CONTRACTOR OF A CONTRACTOR OFTA CONTRACTOR O	6
58048-50		59929-72		60619-74		61267-74	159	0-79 171	6
58049-50A				60641-74	2010/2012/2012	61267-75	159	65.1	7
58050-78	143			60644-65		61348-78	159		16
58051-78	143			60645-65		61349-78		62577-77	16
	143			60646-65		61350-78		62578-77	16
58052-78	143	the second s		60975-78		61352-78		62610-52A	
58053-78	100 C	59978-74		61102-73		61353-78		62611-66	16
58078-49		59979-74		61103-36		61354-78		62612-66	16
	1			61103-72P		61368-79		62620-66	16
58079-49	143	A CARLEY AND AND A CARLEY AND A C		61103-73		61374-75		62625-70	16
	145			61111-77		61375-75		62628-66	16
58085-49	145			61114-48		61376-75		62702-52	6
58086-49	145			61116-65		61377-75		62783-66A	
58102-49	171			61122-39		61405-80		62785-66A	
	173			61125-72		61406-80		63500-68	3
	175			61127-71		61426-674			16
58406-75	143	and the second sec		61131-77		61491-76		63501-68	15
58408-75	143			61134-77		61492-76	161		16.
58417-77	143			61136-77				63526-57	10.
59007-73	the second second					61493-76		a test a marked a second state of the	2
59028-70				61138-73		61494-76	161	NAMES AND ADDRESS OF A DREAM	
59100-77	147			61139-73		61495-76		63527-57A	0-404 6:40
59109-70		59995-73				61546-74		63529-57	
59111-74		59999-72	151	61142-76		61550-734		63533-41	
59171-71		59999-73		61145-71		61558-73	157		2
59172-71		60001-55		61146-72		61562-66	157		15
59176-72	117			61152-65P		61605-36	157	The strate secondary ballent	
NAT MARG		60002-55		61157-72	107	61647-77		63533-65	1
59208-72	147			61161-74		61650-77		a service a service a service a	1
59208-74		60302-73		61163-74		61651-77	161	and the second se	16
59252-69		60302-78		61170-73		61745-77		63549-65	
59253-69		60348-65		361171-73		61746-77		63578-52	3
59254-72		60400-74		361178-73		61771-72	161	Second and the second second second second	
And a second sec		60421-79		61179-73		61795-68		63580-66A	
1-68 192		60431-79		361205-77		61829-76		63589-78	16
59255-72		60488-80		361214-73A		61832-76			16
3*76 191		60507-77		361217-694				The search and the second second	7
59260-68		60508-70		361218-674				63610-70	2
59266-68		60512-71	13.	161230-694	157	62125-558	3 157	63614-72	2
Careford States in the St									
		1		4		•		1	

Part No.	Page	Part No.	Page	Part No.	Page	Part No.	Page	Part No.	Page
63792-77	165	P#1 31-0	175	67217-68		68196-55	189	69543-78	19
	167		177	67321-76	181	68462-64	209	69543-80	19
63794-77	165	65991-75A	179	67324-76	181	1-68 195	211	69999-77	213
63796-77	165	66006-70	179	67327-78	181	68476-73	193	70005-70	20
63826-53	165	66013-70	179			68477-73	193		129
63831-67		66022-79	179	67705-74		68478-73	193		129
63840-53		66031-78	179			68479-73	193	70016-65A	19
63846-67	101101000	66042-79	163			68480-73	193	70017-70A	129
63878-53	2.011.011.010.01	66047-80	179			68481-73	193		205
63879-53		66100-70	179	67717-65A		68482-73	193		205
63881-67	2010/07/2017	66103-74	179	67719-63	100000000000000000000000000000000000000	68483-73	193	70055-77	205
63882-67		66111-70	179	67725-63		68514-73	193		
63885-70		66190-71	179	67744-75		68515-77A	193		207
65201-75A		66191-73	179					70064-73	205
	and the second se		179			68520-63	191		
65230-65A		66191-80	1.200	67753-63		68521-63	191		205
65235-73		66214-71	179	67807-73		68525-67	191	70069-65A	199
65240-41A		66225-73	1 CAL 1 COLORS	67809-75		68528-77A	193	70078-75	205
65268-73		66225-78	100000000000000000000000000000000000000	67815-59A		68530-67	191	70079-75	199
		66228-77		67830-59		68536-72	187		205
65272-73	1 1 1 1 1 1 1 1 1 1 1 1 1 1 1 1 1 1 1	66228-78	179	67832-73		68536-75	187	70086-73	199
65276-62		66352-65	179	67833-75		68543-64A	191	70068-73	199
		66359-80		67839-74	201	13-77 149	193	70089-73	199
		66367-73		67851-75	187	68552-70	191	70093-70	191
	173	66369-70	179	67891-68	187	68563-60	187	70105-73	199
	175	66369-78	179	67891-75A	183	68563-75A	187	70120-70	207
	177	66371-70	179		187	68564-60	187	70120-73	183
65279-57	171	66381-78	179	67899-68A	187	68565-60		70121-70	207
	1000 Bar 201 Bar	6389-74		67899-72		68571-63	191	70122-73	205
65293-58	100 C C C C C C C C C C C C C C C C C C	66470-70		68005-70		68572-64A		70124-75	215
65307-73		66476-73		68008-73A	1.			70148-75	183
AAA-A		66612-76		68009-70		68576-70	1001030303110	70150-75	183
65311-77		57004-68C		68010-64B		68586-63		70166-79	205
65311-78		67005-68A		68025-73	- Section 1993	68672-38		70170-79	205
65318-58A		57009-72		68026-73	189	00012 50		70176-73	205
65331-71	129	51007 12		68034-77	Protocol and the loss	69000-76		70182-79	205
65334-75		57020-73C	1 1 1 1 1 1 1 1 1 1 1 1 1 1 1 1 1 1 1	68086-55		69003-76	10 10 10 10 10 10 10 10 10 10 10 10 10 1		
65353-78		57021-73B		68088-70				70191-73A	199
	- 1					69013-77A		70234-79	205
65400-73		57026-62		68089-70		69016-76		70240-79	205
65430-80		57051-73	2126207	68090-69	A CONTRACTOR OF A CONTRACTOR	69017-76		70241-79	205
65463-71A			1 1 1 1 1 1 1 1 1 1 1 1 1 1 1 1 1 1 1			69018-73A		70255-73	199
65464-73		57055-62		68108-70		69024-77		70255-74	199
	7.7.1.1.1.0.1.2.7.1.1.C	57055-73	12242-22012433-0	68114-55		69116-73A	Contraction Concurrent	70285-72	191
55498-73		67075-57A		68119-69		69117-65		70313-71	199
. 00-68		57127-73		68121-55	1000	69125-65		70318-70	197
	CONTRACTOR AND INCOME.	57130-69		68122-55	4.0.013.509993	69138-65	111111111111111111	70326-73A	
55548-79		57140-78		68123-55		69140-76	CONTRACTOR IN	70326-75	199
65553-79		57141-36		68123-73	189	69141-70	197	70326-76	199
55554-79	3 1 2 1 1 0 1 1 1 1 1 1 1 1 1 1 1 1 1 1 1	57141-67P	181	68125-70	129	69144-65	197	70326-78	199
65608-80		57143-78		68128-70	129	69149-65	197	70335-68	195
65609-80	1696	57180-73	181	68131-70	129	69537-77	205	70336-68	195
	2.75 C	57181-73	1. 1. 1. 1. 1. 1. 1. 1. 1. 1. 1. 1. 1. 1	68165-64		69538-77		70337-68	195
	United to the second	57195-67P	Contraction of the		10000	69540-78		70343-75	199
		57198-67P				69541-78	Contraction of the second s	70343-76	199
		7210-73		68185-70			 System and states 	70343-78	199
	1 1 1 1 1 1 1 1 1 1 1 1 1 1 1 1 1 1 1		Contraction of the	68195-55	110.00		100000000000000000000000000000000000000	70353-77	199
			101		101				* / /

Part No.	Page	Part No.	Page	Part No.	Page	Part No.	Page	Part No.	Page
70353-78	199	71182-47A	209	71851-29		74521-77	45		11
70378-73	199	71190-47	209	71856-61	207			95592-78	10
70418-69	191	71241-688	209	71859-29	207	74533-70A	219	95593-78	10
70418-73		71244-688		71859-38A	207	74533-758	219	and the second	
70456-73		71295-68	209	71861-29	207	74536-77	45		
		71297-68	209	71900-70	213		203		
70461-67	1000 C 200 C 200 C 200 C	71300-68A		72001-69B	205	74539-77	45		
70551-69		71301-77	183		213		203		
70552-69		71425-77	215	72005-73A		74589-73	213		
70553-69		71451-78	215	72015-39	213	74594-71	213		
70554-69	1998 C 100 L 100 B	71463-73	217	72023-51		74598-73	213		
70555-69	1776 1980 1980	71465-65				74599-77	213		
70556-71		71466-65	217	72035-71		75000-69A			
70558-71		71467-65	217	72037-71		75002-69A			
70559-71		71469-65	217	72038-71		75002-77	211		
70574-68	20021020-0020-0	71473-77	217	12000 11		75003-69	211		
						75005-69	211		
70576-68	14 N 10 C 10 C 10	71483-72	205	72039-71		75005-77	211		
	10.10/10/10/10/10	71484-72	205	72041-71		75006-69	211		
	1000	71500-36A							
	1920-1921	71506-36A		72043-71		75010-79	211		
	1350 (7 E. C. 15)	71507-71		72044-71		83162-51	21		
		71510-36A		72046-79	203		45		
		71516-36	215	72047-71		85210-42A			
70577-26		71519-75		72051-77		90840-79	127		
70578-71		71524-59A	215			90840-80	127		
70584-69		71525-36		72275-74		91701-49	73		
		71530-66	215		211		139		
		71533-72		72276-74		91704-15	199		
70600-74		71534-72	205	72277-74		91878-77	167		
70900-77		71535-72	205	72278-74		92040-74	183		
70901-77	183	71539-738	205	72300-70		92040-76	183		
70902-77	183	71546-75	205	72303-70	209	92041-74	183		
70903-77	183	71547-75	205	72341-56A	45	92042-78A			
70904-77	183	71550-36	215		49	92045-76	183		
70905-77		71550-75	215		209		187		
71027-68		71552-75	215	72501-74	203	92046-78	183		
71028-68		71554-75	215	72502-74	203	92074-73	183		
71029-68	MURLO CENCL	71559-73	205	74400-68A	211	95578-41	101		
71090-64	100 A. 100 A.	71560-36	215	74410-68	211		105		
		71562-36	215	74410-77	211		107		
	1000506911	71580-36	215	74414-68		95581-47	101		
71092-68A		71587-36	215	74422-68	211		105		
11072 004		71623-75	215	74425-68	211		107		
71098-38		71626-59	215	74427-68		95582-47	101		
71099-74		71650-74	183	74430-70B	211		105		
71134-68		71650-75	183	74432-708	211		107		
71138-68	11220104-2-01	71774-77	45	74433-70		95587-75	101		
71139-70	209	11114 11	201	74442-68	211	,,,,,,,,,,,,,,,,,,,,,,,,,,,,,,,,,,,,,,,	105		
		71795-63A	183	74472-68	211		107		
71141-68	100000000000000000000000000000000000000	11199-03A	210	74479-68		95588-75	101		
71146-74	183	71802-244		74480-65	211	100-19	105		
71146-75	121000 1201	71802-26A	201	74484-68	211		105		
71151-67P		71804-65	207	74485-68	100100100100	05500-77			
71151-70		71811-26	207	74510-704		95590-77	103		
71161-70		71843-29	201	74510-70A			111		
71162-70	209	71847-70	191	74510-75	219	95591-77	103		

